

# WORLD OF BIOTECH-INNOVATICA



Catalogue 2023

# **WELCOME TO THE BIOSAN PRODUCT CATALOGUE 2023**

For more than 30 years, the **mission of BIOSAN** has remained unchanged, reducing the risks of sample preparation by offering lines of laboratory equipment based on the most advanced scientific and industrial technologies.

The **catalogue of 2023** traditionally represents a wide range of laboratory equipment for carrying out both the simplest stages of sample preparation, such as mixing, shaking, centrifuging, incubation, and for implementing more complex and advanced stages — cell cultivation, nucleic acid isolation, as well as instruments for final result analysis.

Biosan look forward introducing to you a new range of sample preparation instruments: new multi-functional centrifuge **LMC-56** with automatic rotor recognition, reciprocal homogenizer **RCP-24**, new shaker-incubator **ES-20/80C** with integrated cooling capability and new CO<sub>2</sub> tube roller **CTR-6**.

For more convenience of selection, we have created a number of workflow description, which, we hope, will help you select the most appropriate product for your needs. ELISA, Nucleic Acid extraction and amplification, Microbial cell cultivation — these are only a few of them. From **Assist** pipettes to **3D-IW8** automated ELISA plate washers, from **MagSorb-16** magnetic stand for nucleic acid isolation to automated 12 channel nucleic acid processor **Biomagpure 12 Plus.** Our devices will allow you to properly and effectively prepare your sample and provide you with reliable results — like **Bioquant 96** Real-Time PCR instrument or **HiPo MPP-96** ELISA plate reader.

Instrument models are constantly being improved in accordance with the wishes and comments of our customers. We pay special attention to reliability, ergonomics and ease of use.

### **SAMPLE PREPARATION SOLUTIONS**

We are focused on solving the problems of reproducibility of experimental data, the cause of which is usually the sample preparation of a biomaterial. The absence of strict rules for sample preparation leads to the greatest number of errors in implementing of the methodology.

### Errors accumulate in connection with:

- 1. A significant decrease in the volumes of reactants (from millilitres to microliters);
- 2. The lack of intermediate temperature logistics of the technological process (temperature shelf);
- 3. The characteristics of mixing micro-quantities of reagents;
- 4. The lack of laboratory air decontamination systems in the process;
- 5. Inappropriate storage of cellular material not regulated by the method.

We offer solutions for sample preparation only after we make sure that they are ideal for eliminating the above-mentioned errors.

# **CUSTOMER SUPPORT**

We are attentive to all customer requests. Specialists of the company promptly provide warranty and post-warranty service, and solve problems that may arise from users both at the stage of ordering equipment and during operation and maintenance. We are always happy to assist you in developing skills in the operation and maintenance of our products.

Additional information about the products can be found on the website <a href="www.biosan.lv">www.biosan.lv</a>, including video of the products demonstrating the functional characteristics. Electronic brochures, catalogue and user manuals are also available for download.

### **VISION**

We plan to continue our continuous improvement in order to remain your partner and expert in both Life Science research and medical diagnostics. This will allow us to develop new promising products, while remaining in the same row with the world's leading bioengineering companies.

We will be sincerely happy if you are interested in BIOSAN products. Thank you for your cooperation!

Vasily Bankovsky
Ph.D., Biology
President of BIOSAN













# World of BIOTECH-INNOVATICA

"Most of the great innovations arose from the interaction of creative personalities with teams that managed to realize their ideas."

— Walter Isaacson



Vasily Bankovsky, Ph.D. (Biology), Head of R&D Department, Chairman of the Board at Biosan

The concept of development for Biosan called World of Biotech-innovatica. Four planetary systems with satellites — devices revolve around Terra Innovatica (biomaterial under research). We have marked out four planets — 4 contemporary levels of life science research, medical and veterinary diagnostics:

- Terra Genomica level of genes (DNA-analysis, oligonucleotide and mononucleotide polymorphism — ONP, SNP);
- Terra Immunologica level of immunology (detection of polymorphism of antibodies and immune response);
- **3. Terra Biochemica** (metabolomics) level of metabolism products and ferment activity;
- **4. Terra Cellomica** level of cellular morphogenesis (cellular polymorphism).

The distance from the planet orbitals to Terra Innovatica corresponds to the time of disease detection at each level (from one week, as in the case of DNA-analysis, to several years, when the changes can be tracymorphism at the level of genes leads to the manifestation of polymorphism at all higher levels, it results in the ambiguity (if not more) of any decision made based on the obtained data. The definition comprising the polymorphism of norm and abnormality (disease) is not yet available, this experience is still being gained, hence, the multianalysis technology, though expensive, is the only solution as of today.

Although the classic determinism in life science research and diagnostics has finally yielded its position to the stochastic one, there are still no instrumental solutions, that allow chanelling our new knowledge into informed and unambiguous decisions. This is the real situation; these are the temporary sacrifice of progress.

Biosan is the only company in the World of Biotechinnovatica, which develops, produces and distributes instrument lines for all four levels. These satellites of four planets are specialised devices providing the instrumental basis for multilevel analysis, whereas the reagent sets make these satellites move. Consequently, by the World of Biotech-innovatica we mean the direction of Biotechnology, responsible for the development of multilevel analysis sets (product lines). In the future perspective, multianalysis chips may appear with the development of chip technologies, allowing to unify all the technologies described above in one chip.

I am pleased to point out that many of our ideas and products have been developed as a result of the long-standing cooperation between scientists and developers of Biosan with universities, as well as with academic institutes and institutes of applied sciences and our company customers worldwide.

All our inventions resulted from joint efforts, and today we are still open for collaboration. We will be delighted if the result of our work — which has already received wide recognition of the scientific community — would also be of interest for you, particularly if it would serve as yet another starting point for the development of innovative biotechnologies and appearance of new planets and their satellites in the sky of the World of Biotech-innovatica.

Sincerely,
Vasily Bankovsky, Ph.D. (Biology)
Head of R&D Department
Biosan, Chairman of the Board

# World of BIOTECH-INNOVATICA

# TERRA CELLOMICA

Research and diagnostics at the level of cellular morphogenesis (cellular polymorphism);

### TERRA BIOCHEMICA (metabolomics)

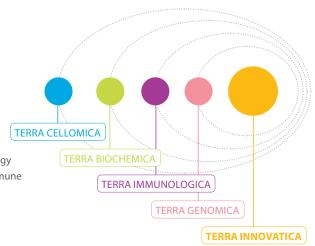
Research and diagnostics of metabolism products and enzyme activity;

# TERRA IMMUNOLOGICA

Research and diagnostics at the level of immunology (detection of polymorphism of antibodies and immune response);

### TERRA GENOMICA

Research and diagnostics at the level of genes (DNA-analysis, sequencing oligonucleotide and mononucleotide polymorphism — ONP, SNP).





# **NEW PRODUCTS AND ANNOUNCEMENT**

# **NEW PRODUCTS**

Photometer: DEN-600 Centrifuge: LMC-56

**Shaker-incubator with cooling:** ES-20/80C

Homogenizer: RCP-24 CO₂ shaker: CPS-20

Shelves for DNA/RNA UV-cleaner boxes: P-5, F-1

Sticky mats: SPML, SPM

Combined Colorimetric MicroArray and ELISPOT Imager: ImagerBio C

Fluorescent MicroArray Imager: ImagerBio F

CO<sub>2</sub> Tube Roller: CTR-6



# **ANNOUNCEMENTS**

Please visit the news section of our website for the latest product announcements.

# IVD REGISTERED PRODUCTS

Photometer: DEN-600m

Washer: IW-8m

# **PRODUCT LINE**

COVID-19

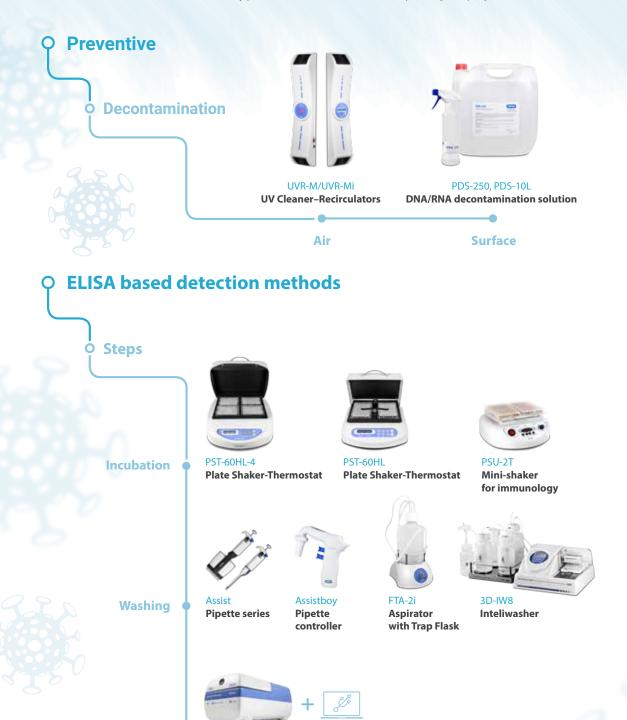
# **GENERAL LAB EQUIPMENT**

ROCKERS, SHAKERS, ROTATORS, VORTEXES, HOMOGENIZER	,
THERMO-SHAKERS	;
MINICENTRIFUGES-VORTEXES       43         FV-2400, FVL-2400N, MSC-3000, MSC-6000, CVP-2	3
CENTRIFUGES	)
DRY BLOCK THERMOSTATS	)
WATER BATHS	,
MAGNETIC STIRRERS, OVERHEAD STIRRERS	;
BIOSAFETY AIR, SURFACE – UV-cleaner boxes, UV-cleaner recirculators	;
WATER PURIFICATION SYSTEMS	<u>)</u>

DENSITOMETERS, PHOTOMETER
ASPIRATORS, PIPETTES
WASHERS
BIOPROCESSING
CO <sub>2</sub> INCUBATOR
PERSONAL BIOREACTORS
SHAKERS-INCUBATORS
LAB DIAGNOSTICS
DNA/RNA PURIFICATION
REAL TIME PCR DETECTION
IMMUNODIAGNOSTICS
APPLICATIONS
Article links
GENERAL INFORMATION
GENERAL INFORMATION ABOUT BIOSAN POLICY

COVID-19

The global coronavirus (COVID-19) outbreak marks the necessity of fast and reliable sample preparation as well as safe working environment. To facilitate products selection, here are shown ready product lines to start COVID-19 sample analysis rapidly.



**Detection** and analysis

HiPo MPP-96
Microplate
Photometer

Quant Assay
Software for
HiPo MPP-96

# NA based detection methods

Manual preparation



**Automated** preparation

Working area

**DNA/RNA UV-cleaner box** 



Resuspension of probes and reagents

V-1 Plus

MSC-3000



**Personal Vortex** 

Centrifuge/Vortex Multispin

Sample lysis •

Sample wash







Pipette series



Aspirator with Trap Flask



MagSorb 16 **Elution of NA Magnetic Rack for** Manual Nucleic Acid **Extraction** 



Microspin 12 High-speed Mini-centrifuge



TS-100C Smart

and PCR plates

Programable Termo-Shaker with cooling for microtubes

Biomagpure 12 Plus **Compact Bench-Top Robotic Workstation for Automated Nucleic Acid** Purification (+ reagents)

**Sample detection** and analysis

Preparation



CVP-2 Plate centrifugation and vortexing



MSC-6000 **Tube centrifugation** and vortexing

**Real time PCR** detection



BioQuant-96 Real time **PCR** instrument



abTes COVID-19 gPCR kit (Reagents are CE-IVD certified among WHO listed kits.)





# Centrifuge

**LMC-56** is a bench-top, low-speed multifunctional centrifuge for routine laboratory tasks.

Perfect for biochemical, cytological, immunological analyzes. It can be used for sample preparation in research, biomedical and genetic laboratories.

The precursor of this centrifuge is Well-known among users in Europe laboratory centrifuge LMC-3000.

# New centrifuge has significantly improved features:

- Higher speed maximum 6,000 rpm or 3,160 g;
- New bucket rotors, having maximum total capacity up to 400 ml;
- A wide selection of rotors up to 13;
- Automatic recognition of rotors and setting the maximum speed for each rotor type;
- Improved ventilation of the working chamber to reduce tube heating during centrifugation;
- · Several types of acceleration and braking;
- · Auto-stop in case of imbalance.













CPS-20 NEW see page 132

# CO<sub>2</sub> Shaker

CO<sub>2</sub> Shaker CPS-20 provides regulated orbital motion of the platform and is designed for use in Biosan's S-Bt CO<sub>2</sub> Incubator. CPS-20 is specifically designed in harsh environments such as CO<sub>2</sub> and humidity and provides reproducible results for cell culture growth. A choice of five interchangeable platforms provide the possibility of performing various procedures and techniques in various cultivation vessels.

CPS-20 incorporates a brushless motor with a guaranteed service life of up to 35,000 hours and a direct-drive system, ensuring the most reliable, stable long-time operation (up to 30 day nights). The unit is equipped with a triple eccentric mechanism for platform motion that provides supreme balancing characteristics, superior reliability and quiet operation. The specially designed remote controller allows for the protection of electronics from a CO<sub>2</sub> incubator environment, as well as, the remote control minimizes interference with the incubator environment and the ongoing experiment.





CTR-6 NEW see page 129

# CO<sub>2</sub> Tube Roller

CO<sub>2</sub> Tube Roller CTR-6 provides regulated rocking and rolling of maximum up to 6 rollers and is designed for use specifically in CO<sub>2</sub> incubators. **CTR-6** is specifically designed for use in harsh environments such as CO<sub>2</sub> and humidity and provides reproducible results for cell culture growth. Possibility to remove rollers makes the unit flexible and allows for performing various procedures and techniques in various cultivation vessels. The specially designed remote controller allows for protection of electronics from CO<sub>2</sub> incubator environment, as well as, does not interfere with the experiment.







# Shaker-incubator with cooling

Orbital Shaker-Incubator with cooling ES-20/80C for biotechnological and pharmaceutical laboratories is a next-generation, professional category equipment.

ES-20/80C duplicates the functionality of ES-20/80 and also uses a Peltier element to cool the camera. A built-in heat-resistant brushless fan provides precise temperature distribution inside the chamber (from 12.5 °C below ambient up to +80 °C). Additionally, excellent sample temperature uniformity of ±0.2 °C at 37 °C is achieved.



RCP-24 NEW see page 34

# Homogenizer

Reciprocal Homogenizer RCP-24, a bench-top mechanical device designed for mixing, grinding, homogenizing and emulsifying biological objects in microtubes by vigorously mixing by reciprocal motion with various beads for sample preparation for subsequent academic, pharmaceutical, biotechnological or biomedical studies.







# **DEN-600** NEW see page 108

# Photometer

**DEN-600** is a compact, portable, rechargeable batterypowered photometer. It comprises of 600 nm wavelength optical system, which enables to apply:

- 1)  $OD_{600}$  method that estimates total number of cells.
- 2) McFarland (McF) turbidity measurement method.
- 3) Bradford protein assay method for protein concentration measurement.
- 4) Other methods that can be adjusted or optimized using 600 nm wavelength.

The device serves as an inexpensive alternative to a spectrophotometer, which is commonly used for these applications. Because **DEN-600** is battery powered and compact, it can be comfortably located in a biosafety cabinet, anaerobic chamber or quickly moved to another lab room. Additionally, the vessel holding mechanism allows accommodating round bottom, conical vials or falcon tubes, therefore enabling to measure the absorbance (Abs) and turbidity in Abs, OD and McFarland units.

USB connectivity and DEN software allow for data transfer, data processing and calculation, software calibration for Bradford protein assay method or a custom calibration for a specifically suitable vessel.





P-5

**P-5, F-1 NEW** see page 100

# Shelves for DNA/RNA UV-cleaner boxes

Two types of shelves have been developed for DNA/RNA UV-cleaner boxes to increase the boxe's effective area:

**P-5** — shelf-holder for 5 pipettes and **F-1** flat shelf.

On the F-1 shelf, you can place laboratory glassware, reagents and other items that are convenient to keep in close proximity.









# **SPM**



# **SPML**

SPM, SPML NEW see page 22

# Double-sided adhesive strips and mat

Convenient alternative to traditional steel holders, an easy way to fix tubes, plates, flasks and other laboratory wares on platforms for cultivation, incubation and mixing.

SPML, set of 3 double-sided adhesive strips



SPM, double-sided adhesive mat





# **IVD REGISTERED PRODUCTS**

Market continues to evolve and Biosan following the trends now can proudly announce that we have completed the implementation and successfully certified the Quality Managment System according to ISO 13485 standard. As from now on we are proudly offering two medical devices:



# **DEN-600m**

# Densitometer

Medical photometer for bacterial culture normalisation. Helps many laboratories across the globe to standardise microbiology examinations.



# Microplate washer

Medical microplate washer. Whenever you need to standardise your ELISA protocol our microplate washer will assist you with unrivalled performance and lowest possible in-well residual volume.



# ImagerBio C NEW see page 148

# Combined Colorimetric MicroArray and ELISPOT Imager

**ImagerBio C** is a compact and portable instrument designed for imaging colorimetric Microarrays and Elispots. The instrument by standard operates in brightfield and darkfield illumination modes with bottom and top illuminations respectively. The instrument is able to work with 96-well plate, a 12×8 well strip, as well as microscopic glasses (placed in a special adapter).



# ImagerBio F NEW see page 150


# Fluorescent MicroArray Imager

**ImagerBio F** is a compact and portable fluorescent imager designed for imaging fluorescent microarrays. The instrument by standard operates on 2 channels: CY3 and CY5. The instrument is able to work with 96-well plate, a 12×8 well strip, as well as microscopic glasses (placed in a special adapter). The device is available in 2, 3 or 4 channel configuration: DAPI, FITC, CY3, CY5. Qdot options are also available.



# **MIXING DEVICES:**

# ROCKERS, SHAKERS, ROTATORS, VORTEXES, HOMOGENIXER



High-Speed Multi Plate Shaker



Sunflower Mini-shaker

Multi Bio RS-24
Programmable rotator

DESCRIPTION

# MR-1, Mini Rocker-Shaker

Mini Rocker-Shaker **MR-1** provides regulated gentle rocking motion of the platform and is ideal for mini gel destaining after electrophoresis, conducting Northern, Southern and Western blot analysis.

Shaker is a compact, noiseless device designed for personal use. Drive and brushless motor allow continuous mixing up to 7 days and ensures reliable, trouble-free operation for more than 2 years.

Non-slip, temperature resistant, silicone mat located on the rocker's platform provides a stable position for vessels during shaking. Optional dimpled PDM mat fixes tubes of different sizes.

The unit is designed for operation in cold rooms, incubators (excluding  $CO_2$  incubators) and closed laboratory rooms at ambient temperature from  $+4^{\circ}C$  to  $+40^{\circ}C$  in a non-condensing atmosphere and maximum relative humidity 80% for temperatures up to 31°C decreasing linearly to 50% relative humidity at 40°C.

# ACCESSORIES FOR THE STANDARD PLATFORM:

Optional dimpled mat **PDM** prevents different size tubes from rolling around the platform



# MR-12, Rocker-Shaker

**MR-12** Rocker–Shaker provides both soft and intensive mixing of solutions or nutrient media in vessels or plastic bags placed on the platform. Adjustable speed and platform tilt angle allows setting parameters for optimal solution transfer and mixing.

The device is ideal for gel destaining after electrophoresis and homogenisation of bioextraction media. It is optimal for biomolecule hybridisation on strips and staining/destaining procedures. When installed inside a bioincubator it is ideal for growing cells and cell cultures in disposable plastic reactor-bags (working volumes up to 10 litres, media volumes up to 5 litres).

The unit is designed for operation in cold rooms, incubators (excluding  $CO_2$  incubators) and closed laboratory rooms at ambient temperature from  $+4^{\circ}C$  to  $+40^{\circ}C$  in a non-condensing atmosphere and maximum relative humidity 80% for temperatures up to 31°C decreasing linearly to 50% relative humidity at  $40^{\circ}C$ . Low voltage external power supply (12V) provides electrical safety in humid environment.



# MR-1 and MR-12, Rocker-Shakers

	MR-1	MR-12
Mixing frequency range	1-30 oscill./min	1-99 oscill./min (increment 1 oscill./min)
Fixed tilt angle	7° (fixed)	0°–10° (increment 1°) (for 1–50 oscill./min) 10° (for 51–99 oscil./min)
Max. continuous operation time	168	3 h
Digital time setting	1 min-24 h/non-stop	1 min-99 h 59 min (increment 1 min)/non-stop
Timer sound signal	_	yes
Non-slip silicone mat is supplied as standard	215 × 215 mm	480 × 380 mm
Maximum load	1 kg	5 kg
Display	LED	LCD, $2 \times 16$ signs
Platform working area	215 × 215 mm	480 × 380 mm
Overall dimensions (W×D×H)	220 × 205 × 120 mm	$430 \times 480 \times 210 \text{ mm}$
Weight	2.1 kg	11.9 kg
Input current/power consumption	12 V, 320 mA/3.8 W	12 V, 1.1A/13 W
External power supply	Input AC 100–240 V, 50/60 Hz; Output DC 12 V	





MR-1 with PDM dimpled mat



# MR-12



# ORDERING INFORMATION:

Cat. number BS-010152-AAG  $\Box$ 

MR-1 with standard platform Bio PP-4S

MR-12 with standard platform PP-480

Optional accessories: for MR-1:

PDM, dimpled mat

BS-010130-AAI

PDM

# 3D, Sunflower Mini-Shaker

"Sunflower" **3D** Mini–Shaker provides adjustable threedimensional smooth rotation of the platform and is designed for mixing blood samples, minigel staining and destaining, sample washing, blot hybridisation reactions.

Mini–Shaker is a compact device with low energy consumption. The use of direct drive and brushless motor allows continuous mixing up to 7 days and ensures reliable, trouble-free operation for many years. Non–slip, temperature resistant, silicone mat located on the shaker's platform provides a stable position for vessels during shaking. The platform is suitable for placing a versatile dimpled PDM mat for different size tubes.

Mini–Shaker can be used in cold rooms or incubators, operating at ambient temperature range +4°C to +40°C.



# **Multi Bio 3D, Programmable mini-shaker («Sunflower» type)**

Programmable mini-shaker **Multi Bio 3D** is designed for various applications: hybridization reactions, cell growing, gel washing, soft extraction and homogenisation of biological components in solutions.

Multi Bio 3D provides realization of several types of motion in one module. This option of Biosan instruments essentially extends possibilities and enhances the efficiency of preparation of test samples as well as allows selecting the mixing type according to individual requirements.

Microprocessor control allows performing

Orbital 3D rotation of the platform and but also
Reciprocal 3D motion (of ping-pong type) and
Soft vibrating rocking. These three motion types can be performed separately, pairwise and in cycles, periodically repeating the sequence of three motion types. The shaker is designed for laboratories with increased demands for the quality of mixing, extraction and cell growing processes.

Non-slip, temperature resistant, silicone mat located on the shaker platform provides a stable position for vessels during shaking. Optional dimpled PDM mat fixes tubes of different sizes.

Programmable shaker can be used in cold rooms or incubators, operating at the ambient temperature range  $+4^{\circ}\text{C}$  to  $+40^{\circ}\text{C}$ .





Multi-rotation

# **3D** Mini-Shaker and **Multi Bio 3D**, Programmable 3D shaker («Sunflower» type)

	3D	Multi Bio 3D
Speed control range (orbital and reciprocal motion)	5–60 rpm	1–100 rpm
2 Turning angle (reciprocal motion)	_	0-360° (increment 30°)
3 Rocking angle (vibro motion)	_	0-5° (increment 1°)
Fixed tilt angle	7	70
Orbit	_	22 mm
Platform working area	215 × 2	215 mm
Non-slip silicone mat is supplied as standard		
Maximum continuous operation time	168 h	24 h
Time setting range for <b>1 2</b>	_	0-250 s
Time setting range for <b>3</b>	_	0–5 s
Number of cycles	_	0–125 times
Timer sound signal	_	yes
Maximum load	11	kg
Overall dimensions (W $\times$ D $\times$ H)	235 × 235	× 140 mm
Weight	1.2 kg	1.8 kg
Input current/power consumption	12 V, 260 mA/3.1 W	12 V, 380 mA/4.6 W
External power supply	Input AC 100-240 V, 50/60 Hz; Output DC 12 V	

# Accessories for the standard platform:

Optional dimpled mat PDM prevents different size tubes from rolling around the platform

PDM, dimpled mat







# **ORDERING INFORMATION:**

3D with stand. platform Bio PP-4S

Cat. number 😾

BS-010151-AAG BS-010125-AAG

Multi Bio 3D with stand. platform Bio PP-4S

Optional accessories:

PDM dimpled mat PDM

DESCRIPTION

# PSU-10i, Orbital Shaker

Shaker PSU-10i provides regulated orbital motion of the platform and is designed for use both in small specialized biotechnological laboratories and in large multidisciplinary laboratories: a choice of five (5) interchangeable platforms provides the possibility of performing various procedures and techniques.

Shaker PSU-10i incorporates a direct drive system, a brushless motor with a guaranteed service life of up to 35,000 hours and an automatic loading balancing system. These innovations allow for continuous mixing up to 7 days, ensure reliable, trouble-free operation for more than 2 years and significantly expand the device performance range in both high and low limits.

The unit is designed for operation in cold rooms, incubators (excluding CO<sub>2</sub> incubators) and closed laboratory rooms at ambient temperature from +4°C to +40°C in a non-condensing atmosphere and maximum relative humidity 80% for temperatures up to 31°C decreasing linearly to 50% relative humidity at 40°C.





# PSU-20i, Orbital Shaker

Shaker PSU-20i provides three motion types: 1 Orbital, **2** Reciprocal and **3** Vibrating, which can be performed separately, pairwise and sequentially in repeated cycles.

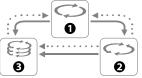
Shaker is designed for applications both in small specialized laboratories and in large multidisciplinary laboratories. PSU-20i is an ideal instrument for laboratories researching biopharmaceutics and biomedicine.

Shaker PSU-20i is noiseless and reliable in operation, incorporates a direct drive system and brushless motor with a guaranteed service life up to 35,000 working hours. Direct drive and brushless motor allows for continuous mixing for up to 7 days and ensures reliable operation for more than two years.

A choice of nine different interchangeable platforms provides the possibility of performing various procedures and techniques. Special attention should be paid to a multilevel platform, which allows accommodation of a large number of various microplates, Petri dishes, cultural bags and other low containers.

The unit is designed for operation in cold rooms, incubators (excluding CO<sub>2</sub> incubators) and closed laboratory rooms at ambient temperature from +4°C to +40°C in a non-condensing atmosphere and maximum relative humidity 80% for temperatures up to 31°C decreasing linearly to 50% relative humidity at 40°C.





Multi-motion

# PSU-10i and PSU-20i, Orbital Shakers

	PSU-10i	PSU-20i	
Multi-motion	_	yes	
Speed control range*	50-450* rpm (increment 10 rpm)	20-250* rpm (increment 5 rpm)	
Digital speed control	ye	es	
Max. continuous operation time	16	8 h	
Orbit	10 mm	20 mm	
Digital time setting	1 min-96 h/non-stop		
Timer sound signal	yes		
Maximum load	3 kg	8 kg	
Overall dimensions (W $\times$ D $\times$ H)	$255 \times 255 \times 100 \text{ mm}$	410 × 410 × 130 mm	
Weight	3.4 kg	11.7 kg	
Input current/power consumption	12 V, 800 mA/9.6 W	12 V, 3.2 A/40 W	
External power supply	Input AC 100–240 V, 50/60 Hz; Output DC 12 V		

<sup>\* —</sup> max. speed depends on the load and vessels' shape

# Platform P-6/250 for PSU-10i



Platform for PSU-20i PP-20/4



Platform Bio PP-4 for PSU-10i



Platform Bio PP-4 for PSU-10i



# **ORDERING INFORMATION:**

PSU-20i, Shaker without platform

Cat. number PSU-10i, Shaker without platform BS-010144-AAN

BS-010145-ACI

PSU-20i motion types	Description	Speed range	Turning angle	Motion timer*	Digital time setting
1 Orbital	Orbital motion with an option of shifting direction	20–250 rpm	_	0–250 s	
2 Reciprocal	Orbital motion with shifting direction of rotation	20–250 rpm	0–360° (30° increment)	0–250 s	1 min–96 h (increment 1 min) or non-stop
3 S Vibrating	High speed, low amplitude motion	_	0–5° (1° increment)	0–5 s	

<sup>\* —</sup> for switching to the next motion in the cycle

# Platforms for PSU-10i and ES-20

	Platform	N Es	Description	Dimensions (Working area)	Cat. number
	<b>UP-12</b> Used on PSU-10i, ES-20	THE STATE OF THE S	Universal platform with adjustable bars for different types of flasks, bottles and beakers with silicone mat	285 × 220 × 40 mm (270 × 185 × 40 mm)	BS-010108-AK
	<b>Bio PP-4</b> Used on PSU-10i	8	Flat platform with silicone mat for Petri dishes, culture flasks, agglutination cards	255 × 255 mm (230 × 230 mm)	BS-010116-AK
	<b>PP-4</b> Used on ES-20, PSU-10i		Metallic flat platform with silicone mat for Petri dishes, culture flasks, agglutination cards	220 × 220 mm (215 × 215 mm)	BS-010108-BK
MEW	SPM		Double-sided adhesive mat as an alternative for regular flask clamps (for PP-4)	220 × 220 mm	BS-010111-BK
	<b>P-12/100</b> Used on PSU-10i, ES-20		Platform with clamps for flasks, 100–150 ml (12 places)	250 × 190 mm (250 × 190 mm)	BS-010108-EK
	<b>P-6/250</b> Used on PSU-10i, ES-20		Platform with clamps for flasks, 250–300 ml (6 places)	250 × 190 mm (250 × 190 mm)	BS-010108-DK
	<b>P-16/88</b> Used on PSU-10i, ES-20		Platform with spring holders for up to 88 tubes up to 30 mm diameter (e. g. 10 ml, 15 ml, 50 ml tubes)	275 × 205 × 75 mm (275 × 205 × 75 mm)	BS-010116-BK

# **SPML, SPM,** Double-sided adhesive strips and mat **NEW**

Convenient alternative to traditional steel holders, an easy way to fix tubes, plates, flasks and other laboratory wares on platforms for cultivation, incubation and mixing. Two size options are offered **SPML** can be used with UP-168 platform on Biosan orbital shaker PSU-20i and in ES 20/80, ES 20/60 orbital shakers.

**SPM** is compatible with PP-4 platform, which fits both on PSU-10i orbital shaker and in ES-20 Shaker-Incubator.

Made of polyurethane with adhesive, simple to clean and durable, able to withstand up to 1,000 times placement/ removal or 12 months of use. Additional information about temperature, working volume and speed limitations available in the user manual.

SPML Size (L×W×H)	$390 \times 80 \times 3$ mm (double sided 1.5 mm PU with PET adhesive)
SPM Size (L×W×H)	$210 \times 210 \times 3$ mm (double sided 1.5 mm PU with PET adhesive)
Colour	transparent
Duration of use	up to 1,000 times placement/ removal or 12 months
Temperature range	+4C° to +80C°
Shaking speed	0-400 rpm











Cat. number

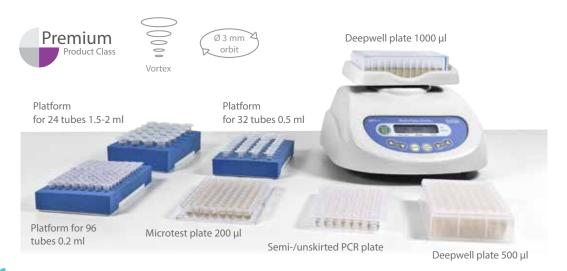
**SPM,** Double-sided adhesive mat

BS-010111-BK

# Platforms for PSU-20i and ES-20/60

Platform	Description	Dimensions (Working area)	Cat. number
UP-330 Used on PSU-20i	Universal platform with adjustable bars for different types of flasks, beakers	345 × 430 × 105 mm (300 × 400 × 80 mm)	BS-010145-AK
<b>P-30/100</b> Used on PSU-20I, ES-20/60	Platform with 30 clamps for 100–150 ml flasks	360 × 400 mm (360 × 400 mm)	BS-010135-BK
P-16/250 Used on PSU-20i, ES-20/60	Platform with 16 clamps for 250–300 ml flasks	360 × 400 mm (360 × 400 mm)	BS-010135-CK
P-9/500 Used on PSU-20i, ES-20/60	Platform with 9 clamps for 500 ml flasks	360 × 400 mm (360 × 400 mm)	BS-010135-AK
<b>P-6/1000</b> Used on PSU-20i, ES-20/60	Platform with 6 clamps for 1,000 ml flasks	360 × 400 mm (360 × 400 mm)	BS-010135-DK
PP-400 Used on PSU-20i, ES-20/60, ES-20/80	Flat platform with non-slip silicone mat	360 × 400 mm (360 × 400 mm)	BS-010135-FK
<b>UP-168</b> Used on ES-20/60, ES-20/80	Universal platform for different flasks (Clamps ordered separately)	360 × 400 mm (360 × 400 mm)	BS-010135-JK
FC-50 FC-100 FC-250 FC-500 FC-1000 FC-2000 used on PSU-20i	Clamp for 50, 100, 250, 500, 1000, 2,000 ml flask (for UP-168)	Ø 50 mm Ø 65 mm Ø 85 mm Ø 105 mm Ø 130 mm Ø 165 mm	BS-010126-MK BS-010126-HK BS-010126-JK BS-010126-LK BS-010126-IK BS-010126-NK
SPML	Set of 3 double-sided adhesive strips as an alternative for regular flask clamps (for UP-168)	390 × 80 × 3 mm	BS-010135-MK
TR-21/50	Test tube rack for 50 ml with 21 drillings (for UP-168)	340 × 124 mm (2 per platform)	BS-010135-KK
TR-44/15	Test tube rack for 15 ml with 44 drillings (for UP-168)	340 × 124 mm (2 per platform)	BS-010135-LK
PP-20/4 Used on PSU-20i	Four-level flat platform with non-slip rubber mat	380 × 480 × 440 mm (355 × 455 mm ×4)	BS-010126-EK
PP-20/3 Used on PSU-20i	Three-level flat platform with non-slip rubber mat	380 × 480 × 300 mm (355 × 455 mm ×3)	BS-010126-DK
PP-20/2 Used on PSU-20i	Two-level flat platform with non-slip rubber mat	380 × 480 × 160 mm (355 × 455 mm ×2)	BS-010126-CK
PP-20 Used on PSU-20i	One-level flat platform with non-slip rubber mat	380 × 480 mm (355 × 455 mm)	BS-010126-BK

# MPS-1, High-Speed Multi Plate Shaker



High–Speed Multi Plate Shaker **MPS-1** can be used in virtually any application by providing adjustable mixing of reagents in microtest plates, PCR plates, deepwell plates and test tubes (shaking tubes 0.2 to 2 ml and vortexing any volume up to 50 ml).

The shaker is compact and user–friendly. The shaker is ideal for personal use.

**MPS-1** features a head for vortexing a single tube.

The unit is designed for operation in cold rooms, incubators (excluding CO<sub>2</sub> incubators) and closed laboratory rooms at ambient temperature from +4°C to +40°C in a non-condensing atmosphere and maximum relative humidity 80% for temperatures up to 31°C, decreasing linearly to 50% relative humidity at 40°C. Low voltage external power supply (12 V) provides electrical safety in a humid environment.

MPS-1 features Pulse Mode mixing function that works on the principle of giving a periodic impulse: the tube is accelerated to the set speed, holds it for 3 seconds and then drops the speed to zero. This motion is repeated until the timer runs out. This method provides a constant state particle resuspension inside a tube, as the acceleration is always changing. The advantage of this method is the high throughput of mixed samples compared to vortexing a single tube.



## **Features**

- Speed control range 300–3,200 rpm
- · Stable mixing with 3 mm orbit
- · Five mixing presets
- Pulse Mode mixing function
- · Quiet operation low noise at maximum speed
- Universal platform holder for Deepwell plates and Microtest plates
- Additional four platforms for semiskirted and unskirted PCR plates 200 µl as well as for tubes from 0.2 to 2 ml



# MPS-1, High-Speed Multi Plate Shaker

# Vortexing a 50 ml tube



Vortexing a 15 ml tube



Deepwell plate 96/1000 μl



Microtest plate 200 µl



Deepwell plate 96/500 μl



Mixing Speed control range	300–3,200 rpm
Platform options:	

- For semi-\unskirted PCR plate or 96 microtest tubes 0.2 ml	P-02/96
– For 24 microtest tubes 1.5–2 ml	P-2/24
– For 32 microtest tubes 0.5 ml	P-05/32
– For 24 microtest tubes 0.5 ml and 48 microtest tubes 0.2 ml	P-02/05

 Universal platform for deepwell plates, 96-well microtest plates (U, V or flat bottomed), 384-well microtest plates

# Types of mixing presets:

3,200 rpm
2,600 rpm
1,800 rpm
1,000 rpm
adjustable rpm

# Features a Pulse Mode mixing function

Fe	eatures a <b>Pulse Mode</b> mixing function	
Fe	eatures a Vortex function	
Μ	aximum load	0.3 kg
M	ixing Orbit	3 mm
Ad	cceleration time to maximum speed	5 s
Di	igital time setting	0-60 min (15 s increment)/non-stop
Ti	mer sound signal	yes
M	aximum continuous operation time	8 h
No	oise level, not more	65 dB
W	eight	5.1 kg
O	verall dimensions (W×D×H)	$225 \times 215 \times 150 \text{ mm}$
ln	put current/power consumption	12 V, 800 mA / 10 W
Ex	cternal power supply	Input AC 100–240 V 50/60 Hz; Output DC 12 V

# ORDERING INFORMATION:

Cat. number 💢

MPS-1, Multi Plate Shaker with built-in universal platform

MPS-1, Multi Plate Shaker with built-in universal platform

and set of 4 platforms (P-02/96, P-2/24, P-05/32, P-02/05)

BS-010216-A11

Optional platform	Cat. number	
<b>1</b> P-02/96	BS-010216-CK	
<b>2</b> P-2/24	BS-010216-AK	
<b>3</b> P-05/32	For 32 microtest tubes 0.5 ml	BS-010216-BK
<b>4</b> P-02/05	For 24 microtest tubes 0.5 ml and 48 microtest tubes 0.2 ml	BS-010216-DK





2 Platform P-2/24



3 Platform P-05/32



4 Platform P-02/05



# PSU-2T, Mini-Shaker

Mini-Shaker PSU-2T is designed for immunoassays and provides adjustable mixing of reagents in microplates. The device ensures smooth movement of the platform even at low speeds.

Shaker is a compact and user-friendly device. It takes up little space on a desk and is ideal for personal use. Direct drive and brushless motor allow continuous mixing up to 7 days and ensures reliable, trouble-free operation for more than 2 years. Display of the device switches between time and speed readings.

The unit is designed for operation in cold rooms, incubators (excluding CO2 incubators) and closed laboratory rooms at ambient temperature from +4°C to +40°C in a non-condensing atmosphere and maximum relative humidity 80% for temperatures up to 31°C decreasing linearly to 50% relative humidity at 40°C.

Speed control range	150–1,200 rpm
Digital time setting	1 min-24 h/non-stop
Digital setting and control of time	ne and speed
Max. continuous operation time	168 h
Direct drive mechanism	
Orbit	2 mm
Overall dimensions (W×D×H)	$220 \times 205 \times 90 \text{ mm}$
Weight	2 kg
Input current/ power	12 V, 280 mA/3.4 W



# ☐ ORDERING INFORMATION:

Cat. number

Output DC 12 V

**PSU-2T** with standard platform IPP-2 BS-010155-AAG

External power supply Input AC 100-240 V, 50/60 Hz;

# **Optional platforms**

IPP-4 BS-010102-AK



















# Platforms for microtest plates:

(standard platform) 184 × 132 mm for 2 microtest plates

**B IPP-4** (optional platform) 266 × 170 mm for 4 microtest plates



# Multi Bio RS-24 and Multi RS-60, rotators





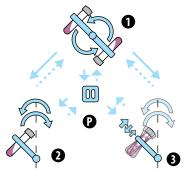




It is possible to choose the position of tubes for rocking motion – horizontal or vertical. The platform does not make an additional revolution before stopping in the horizontal plane. Programmable Rotators performs several motion types in one module. Microprocessor control allows performing not only **1** Vertical overhead rotation of the platform, but also **2** Reciprocal rotation (rocking motion) as well as **3** Vibration. These three motion types can be performed separately, pairwise and in cycles, periodically repeating the sequence of three motion types. Multi–Rotation option of Biosan instruments substantially expands possibilities and enhances the efficiency of sample preparation for the examined materials and allows adjusting the mixing procedure according to the individual tasks.

Programmable Rotators can be used for variety of applications in modern life science laboratories: for hybridisation reactions, cell growing, soft extraction and homogenisation of biological components in solutions, as well as for reactions of binding and washing of magnetic particles.

**Multi Bio RS-24** and **Multi RS-60** are designed for operation in cold rooms, incubators (excluding  $CO_2$  incubators) and closed laboratory rooms at ambient temperature from  $+4^{\circ}C$  to  $+40^{\circ}C$  in a non-condensing atmosphere and maximum relative humidity 80% for temperatures up to 31°C decreasing linearly to 50% relative humidity at 40 °C. Low voltage external power supply  $(12\,V\,/\,24V)$  provides electrical safety in a humid environment.



Programmable Rotator provides 3 rotation types and Pause:

- Vertical overhead rotation
- Reciprocal rotation (rocking motion)
- 3 Vibro
- Pause

# Multi Bio RS-24 and Multi RS-60, rotator

	Multi Bio RS-24	Multi RS-60	
Vertical overhead rotation:			
Speed control range	1–100 rpm (increment 1 rpm)		
Vertical rotation movement	360°		
Time setting range	0-250 s		
Reciprocal rotation (rocking motion):			
Speed control range	1–100 rpm (increment 1 rpm)		
Tilt angle range	1–90° (increment 1°)		
Time setting range	0–250 s		
3 Vibro:			
Tilt angle range	0–5° (increment 1°)		
Pause/Vibro time setting range	0–5 s		
GENERAL SPECIFICATIONS:			
Digital time setting	1 min-24 h/non-stop (increment 1 min)		
Timer sound signal	yes		
Maximum load	0.5 kg	0.8 kg	
Overall dimensions (W $\times$ D $\times$ H)	$365 \times 195 \times 155 \text{ mm}$	$430 \times 230 \times 230 \text{ mm}$	
Weight	1.7 kg	3.8 kg	
Input current/power consumption	12 V, 660 mA/8 W	24 V, 750 mA/18 W	
External power supply	Input AC 100–240 V, 50/60 Hz; Output DC 12 V	Input AC 100–240 V, 50/60 Hz; Output DC 24 V	

Multi Bio RS-24 with optional platform PRSC-22



Multi RS-60 with standard platform PRS-48



# ORDERING INFORMATION:

Cat. number

Multi Bio RS-24 with standard platform PRS-26	BS-010117-AAG
Multi RS-60 with standard platform PRS-48	BS-010118-AAI
Optional platforms for Multi Bio RS-24:	
PRS-5/12	BS-010117-HK
PRS-10	BS-010117-IK
PRSC-22	BS-010117-LK
PRSC-10	BS-010117-JK
PRS-1DP	BS-010149-DK
M-8/50	BS-010117-PK
Optional platforms for Multi RS-60:	
PRS-8/22	BS-010118-AK
PRS-14	BS-010118-BK

# **Platforms for Multi Bio RS-24**

Standard:	Capacity	Tube Volume	Tube Diameter	Cat. number
1 PRS-26	26	1.5–15 ml	10–16 mm	BS-010117-GK
Optional				
2 PRS-5/12	5 and 12	up to 50 and 1.5–15 ml	20–30 and 10–16 mm	BS-010117-HK
3 PRS-10	10	up to 50 ml	20–30 mm	BS-010117-IK
4 PRSC-22	22	15 ml	16 mm	BS-010117-LK
5 PRSC-10	10	50 ml	25–30 mm	BS-010117-JK
<b>6</b> M-8/50	8	50 ml	25–30 mm	BS-010117-PK
7 PRS-1DP	Platform for microplates and racks for tall tubes 0.5 and 1 ml (e.g. Thermo 3741MTX, 3742MTX, 3744MTX)			BS-010149-DK



**PRS** series platforms are equipped with universal rubber clamps for different size tube fixation; **PRSC** series platforms have metal clamps able to hold heavier solutions (e.g. soil, sand).

# **Platforms for Multi RS-60**

Standard:	Capacity	Tube Volume	Tube Diameter	Cat. number
1 PRS-48	48	1.5–15 ml	10–16 mm	BS-010118-CK
Optional:				
2 PRS-8/22	8 and 22	up to 50 and 1.5–15 ml	20–30 and 10–16 mm	BS-010118-AK
<b>3</b> PRS-14	14	up to 50 ml	20–30 mm	BS-010118-BK



DESCRIPTION

# Bio RS-24, Mini-Rotator

Mini-rotator **Bio RS-24** provides vertical rotation of the platform. The rotator is an ideal instrument for preventing blood coagulation in tubes and fulfilling of procedures of biological components extraction.

The device is simple to operate; it is designed as a low-cost solution.

The unit is designed for operation in cold rooms, incubators (excluding  $CO_2$  incubators) and closed laboratory rooms at ambient temperature from  $+4^{\circ}C$  to  $+40^{\circ}C$  in a non-condensing atmosphere and maximum relative humidity 80% for temperatures up to 31°C decreasing linearly to 50% relative humidity at 40°C. Low voltage external power supply (12 V) provides electrical safety in a humidenvironment.

Speed control range	5–30 rpm
Vertical rotation movement	overhead, 360°
Digital time setting	1 min–24 h/non-stop (increment 1 min)
Timer sound signal	yes
Maximum continuous opera	ation time 8 h
Overall dimensions (W×D×I	H) $325 \times 190 \times 155 \text{ mm}$
Weight	1.4 kg
Recommended load	75% of the rated volume
Input current/power consumption	12 V, 110 mA/1.3 W
External power supply	Input AC 100–240 V 50/60 Hz; Output DC 12 V

**PRS** series platforms are equipped with universal rubber clamps for different size tube fixation;

**PRSC** series platforms have metal clamps able to hold heavier solutions (e.g. soil, sand).







Vertical rotation 360°

Bio RS-24 in operation



# ORDERING INFORMATION:

Cat. number



Bio RS-24

with standard platform **PRS-22** BS-010133-AAG

Optional platforms:

**PRS-4/12** BS-010117-AK **PRSC-18** BS-010117-EK

Platform	Capacity	Tube Volume	Tube Diameter, Ø
1 PRS-22 (standard)	22	1.5–15 ml	10–16 mm
2 PRS-4/12 (optional)	4 and 12	up to 50 and 1.5–15 ml	20–30 mm and 10–16 mm
3 PRSC-18 (optional)	18	15 ml	16 mm













# Product Class V-1 plus Vortex



# V-1 plus and V-32, Vortexes

**V-1 plus** vortex and **V-32** multi vortex are intended for intensive mixing of samples in tubes with an eccentric mechanism.

# Vortex can be used for different operations:

- Mixing tissue samples;
- · Suspending cell samples;
- · Mixing chemical samples;
- Mixing bacterial and yeast cells when washing from the culture medium;
- Extracting metabolites and enzymes from cells and cell cultures, etc.

Vortex can be used to perform various DNA/RNA operations, such as purification of low-molecular DNA/RNA fragments in PCR-diagnostics.

Vortex is applicable in all the fields of laboratory research in biotechnology, microbiology and medicine.

# **Vortexes have two operation modes:**

- · Continuous operation;
- Impulse operation. (V1 plus pressure activated)


Model **V-1 plus** is a personal vortex with a fluoroplastic head for single tube vortexing.

Model **V-32** is a universal vortex multipurpose device with different accessories. It is supplied with a 32-socket universal platform PV-32 for Eppendorf type tubes up to 1,5 ml (1.5/0.5/0.2 ml–16/8/8 sockets) and a PL-1 head for vortexing a single tube up to 50 ml. An optional 6-socket platform PV-6/10 for 10 ml tubes (maximum tube diameter 15 mm) or a platform PV-48 for six strips of eight 0.2 ml microtubes can be supplied on request.



Product video

# Platform PL-1 for V-32



# V-1 plus and V-32, Vortexes

	V-1 plus	V-32	
Mixing principle	Vibro Eccentric		
Speed control range	500–3,000 rpm		
Acceleration time	<1 s	3 s	
Maximum continuous operation time	24 h		
Mixing module for tubes	from 0.2 to 50 ml	from 0.2 to 10 ml	
Maximum mixing volume	30 ml	45 ml	
Maximum load	30 g	70 g	
Orbit	4 mm	2 mm	
Dimensions (W×D×H)	90 × 150 × 80 mm	120 × 180 × 100 mm	
Weight	0.8 kg	1.5 kg	
Input current/power consumption	12 V, 320 mA/3.8 W		
External power supply	Input AC 100-240 V, 50/60 Hz; Output DC 12 V		

V-1 Plus



V-1 Plus



Platform PV-48 for V-32



V-32 with platform PV-48



**PV-48,** platform for  $6-8 \times 0.2$ ml strips or 48 tubes of 0.2 ml





# ☐ ORDERING INFORMATION:

V-1 plus

Platform PV-6/10 for V-32

Cat. number BS-010203-AAG

BS-010207-GK

V-32 with standard platforms PL-1 and PV-32 BS-010207-AAG Optional platforms for V-32: **PV-6/10** platform for 6–10 ml tubes (max. Ø 15 mm) BS-010207-BK MSV-3500 with platform

SV-8/15

# SPECIFICATION

# MSV-3500, Multi Speed Vortex

Multi Speed Vortex **MSV-3500** is designed for soft or intensive mixing of reagents in different size and type plastic tubes (0.2 to 50 ml).

It is designed for operation in life science laboratories working in biochemistry, cell and molecular biology.

Unit has four types of interchangeable platforms: for Eppendorf type microtest tubes, 10/15/50 ml tubes (diameter 12/16/30 mm). Platforms can be ordered separately or as one set with MSV-3500.

Speed and time are under microprocessor control. LCD display indicates two lines of values: the set and actual values of speed and time.

Unit provides high maximum speed of platform rotation efficiently mixing microvolumes (less than 5  $\mu$ l) of samples.

	Speed control range	300-3,500* rpm
	Digital time setting	0–60 min/non-stop (increment 1 min)
	Timer sound signal	yes
	Display	LCD, 2×16 signs
	Orbit	4 mm
	Maximum load	0.2 kg
	Maximum continuous op	peration time 8 h
	Dimensions (W $\times$ D $\times$ H)	180 × 170 × 145 mm
	Weight	2.6 kg
	Input current/power consumption	12 V, 1 A / 12 W
	External power supply	Input AC 100–240 V, 50/60 Hz, Output DC 12 V

MSV-3500 with all platforms		BS-010210-TAH	supply	Output DC 12 V	
MSV-3500 without platform		BS-010210-AAH	* — Maximum speed depends o	on load	
Optional platforn	Optional platforms:				
<b>1</b> SV-16/8 Platform for 16 × 1.5 ml + 8 × 0.5 ml + 8 × 0.2 ml microtubes, Ø 11/8/6 mm			BS-010210-CK		
2 SV-10/10 Platform for 10 × 10 ml tubes 12 mm diameter			BS-010210-BK		
3 SV-8/15 Platform for 8 × 15 ml tubes 16 mm diameter			BS-010210-DK		
4 SV-4/30 Platform for 4 × 50 ml tubes 30 mm diameter			BS-010210-AK		
<b>1</b> SV-16/8	2	SV-10/10	<b>3</b> SV-8/15	SV-4/30	



**Basic Plus** 

Ø 4 mm orbit

☐ ORDERING INFORMATION:

**Product** 

Product Class



Cat. number





# RCP-24, Homogenizer NEW

Reciprocal Homogenizer RCP-24, a bench-top mechanical device designed for mixing, grinding, homogenizing and emulsifying biological objects in microtubes by vigorously mixing by reciprocal motion with various beads for sample preparation for subsequent academic, pharmaceutical, biotechnological or biomedical studies. Homogenizer facilitates the formation of a supernatant containing nucleic acids and proteins suitable for subsequent purification, extraction or analysis. The device is optimized for extracting proteins, DNA, RNA or tRNA from various tissue sources, but it can also be used for other applications. RCP-24 performs efficient homogenization of mammalian tissue, plant tissue or other biomaterials.

Test tubes capacity	up to 24
Test tubes	2 ml
Speed control range	500–2,000 rpm (increment 100 rpm)
Digital time setting	1–15 min (increment 1 min)
Oscillation amplitude	44 mm, vertical
Dimension (W×D×H)	$285 \times 400 \times 440 \text{ mm}$
Input current / power consumption	230 V, 50 Hz/ 220 W (1.3 A)
Weight	19.1 kg









# ORDERING INFORMATION:

Cat. number

RCP-24, Homogenizer	BS-010701-A02
Ceramic 1.4 mm Pre-Filled Bead Mill Tubes, sterile, set of 25 pcs.	BS-010701-AK
Ceramic 2.8 mm Pre-Filled Bead Mill Tubes, sterile, set of 25 pcs.	BS-010701-BK
Glass 0.1 mm Pre-Filled Bead Mill Tubes sterile, set of 25 pcs.	BS-010701-EK
Glass 0.5 mm Pre-Filled Bead Mill Tubes sterile, set of 25 pcs.	BS-010701-FK
Stainless steel 2.8 mm Pre-Filled Bead Mill Tubes, sterile, set of 25 pcs.	BS-010701-KK

# THERMO-SHAKERS



PST-60HL Plate Shaker-Thermostat

TS-100C
Thermo-Shaker with cooling for microtubes and PCR plates



TS-DW

Thermo-Shaker for Deep Well Plates

### PST-60HL, PST-60HL-4 and PST-100HL, Thermo-Shakers

**PST-60HL**, **PST-60HL-4** and **PST-100HL** Thermo-shakers are designed for shaking standard 96-well microtiter plates in the thermal regulation mode. Models **PST-60HL** and **PST-100HL** hold 2 plates, model **PST-60HL-4** has four plates.

A multisystem principle used in design of the Thermo-Shaker, allows operating it as three independent devices:

- · Incubator;
- Microplate shaker;
- · Thermo-Shaker.

A distinctive feature of Biosan Plate Thermo–Shakers is patented by the company **Two-Side Microplates Heating**, which allows achieving full correspondence of the set and actual temperature in the microplate wells.

Standard versions of Thermo-shakers provide heating up to 60°C, sufficient for carrying out ELISA tests.

Thermo-shaker **PST-100HL** with the ability to stabilize the temperature up to 100°C is specially designed for hybridisation reactions.

### Plate Thermo-Shakers provide:

- · Soft or intensive sample shaking;
- · Rotation speed regulation, stabilization and indication
- Even rotation amplitude throughout the Thermo Automatic
- Setting and indication of the required temperature on the platform
- Automatic fault diagnostics (temperature sensor, platform heating, lid heating etc.)
- With the help of the temperature calibration function, the user can calibrate the unit to compensate for differences in the thermal behaviou of plates from different manufacturers; (PST-60HL, PST-60HL-4).

### **Application fields:**

### PST shakers can be used in various applications such as:

- Immunochemistry Enzyme-Linked Immuno Sorbent Assay (ELISA). Unique bottom and top heating, while shaking, ensures the most efficient linkage of the target, thus providing the most reliable results;
- Molecular biology Micro and Macro array applications incubation with shaking provides more efficient hybridization of target nucleic acid with on the surface of Micro and Macro chip printed probes (Specific holder is required)



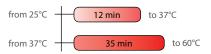




### PST-60HL, PST-60HL-4 and PST-100HL, Thermo-Shakers

	PST-60HL	PST-60HL-4	PST-100HL		
Temperature setting range	+25°C	+25°C+100°C			
Temperature control range	+5°C above an	nbient +60°C	+5°C above ambient +100°C		
Temperature setting resolution		0.1°C			
Temperature stability		±0.1°C			
Temperature uniformity @ +37°C	±0.2	25°C	±0.2°C		
Temperature calibration coefficient range	0.936–1.06	53 (±0.063)	_		
Heating	Two-side microplate he	Two-side microplate heating (platform and lid) + double heating contour of the platform			
Orbit		2 mm			
Speed regulation range	250	–1,200 rpm (increment 10 r	pm)		
Digital time setting	1 min-	-96 h/non-stop (increment	1 min)		
Timer sound signal		yes			
Display		LCD, $2 \times 16$ signs			
Max. height of microtest plate		18 mm			
Number of microtest plates	2	4	2		
Weight	6.1 kg	5.9 kg			
Platform dimensions (W×D)	250 × 150 mm 290 × 210 mm		250 × 150 mm		
Overall dimensions (W×D×H)	270 × 260 × 125 mm	270 × 260 × 125 mm			
Input current/power consumption	12 V DC, 3.3 A/40 W 12 V DC, 4.15 A/50 W 12 V, 5 A/60 W				
External power supply	Input AC 100–240 V 50/60 Hz, Output DC 12 V				

### Heat up time PST-60HL and PST-60HL-4:



### Heat up time PST-100HL:



PST-60HL-4 spring holders





ORDERING INFORMATION:	Cat. number	$\Box$
PST-60HL	BS-010119-AAI	

PST-60HL-4 BS-010128-AAI PST-100HL

BS-010142-AAI

### TS-100, TS-100C, and TS-100C Smart Thermo-Shakers

**TS-100** and **TS-100C** thermo-shakers are designed for intensive mixing of samples in microtest tubes or PCR plates in a temperature control environment. The **TS-100C** model of thermo-shaker differs from **TS-100** in the possibility of cooling samples down to  $+4^{\circ}$ C.

### Features of thermo-shakers meet the highest expectations of users according to many parameters:

- Fast reaching of specified mixing speed and maintenance of equal amplitude of rotation throughout the thermo-shaker block;
- Stability of maintaining the set temperature in a wide range throughout the block surface of thermo-shakers;
- With the help of the temperature calibration function, the user can calibrate the unit approximately ±6% of the selected temperature to compensate differences in the thermal behaviour of tubes from different manufacturers;
- LCD display indicates pre-set and current values of temperature, speed and time of operation;
- Quiet motor operation, compact size, prolonged service life.
   Functions of heating and mixing can be performed either simultaneously or independently, which allows using the unit as three independent devices:
- · Thermostat;
- Shaker;
- · Thermo-shaker.

We offer five heating and cooling blocks for each model, including a block with a plastic lid for PCR-plates. Within one model of thermo-shaker, the blocks are mutually interchangeable and can be easily installed.



### The new model allows you to control the device in the following modes:

- 1. Manual using the front panel interface.
- Through a computer program using Bluetooth® technology.
   The software allows you to manage following parameters:
  - · Rotation speed
  - Temperature
  - Time
  - · Sound signal
  - · Creating Profiling programs using controlled parameters
  - Visualization of temperature vs time and speed vs time graphs
  - Data export to Excel and CSV formats
  - · Error messages/Fault diagnostics

Possibility of control up to seven units from PC. Independent parameter setting allows performing different tasks simultaneously on several units.







### TS-100, TS-100C, and TS-100C Smart Thermo-Shakers

	TS-1	100	TS-100C, TS-100C	Smart	
Temperature setting range	+25°C	+100°C	+4°C +100°C		
Temperature control range	5°C above ambient +100°C 15°C below ambient +100°			+100°C	
Temperature setting resolution	0.1°C				
Temperature stability		±0	.1°C		
Temperature accuracy @ +37°C		±0	.5°C		
Average heating speed:	4°C/min from +	25°C to +100°C	5°C/min from +25°C t	:o+100°C	
Average cooling speed:	_	_	from +100°C to +25°C from +25°C to +4°C	5°C/min 1.8°C/min	
Temperature uniformity over the block:	@ +60°C ±0.2°C		C	±0.6°C ±0.1°C ±0.3°C	
Temperature calibration coefficient range	0.936-1.063 (±0.063)				
Speed control range		250-1,4	400 rpm		
Acceleration time		3	s		
Orbit		2 r	nm		
Display		LCD, 2 ×	16 signs		
Microprocessor controlled temperature, mix	king speed and ope	ration time			
Digital time setting		1 min-96 h (1	min increment)		
Timer sound signal		у	es		
Maximum continuous operation time		96	5 h		
Overall dimensions (W $\times$ D $\times$ H)	220 × 240 × 130 mm				
Weight	3.7 kg				
Input current/power consumption	12 V, 3.5 A/42 W 12 V, 4.9 A/60 W				
External power supply	Input AC 100-240 V, 50/60 Hz; Output DC 12 V				
PC software	— only for TS-100C Smart				

### Heat up times for **TS-100**:

### from 25°C 6 min to 37°C from 37°C to 100°C

### Heat up and cool down times for TS-100C and TS-100C Smart:



### Thermo-Shakers are capable to support various application such as:

- Molecular diagnostics Sample lysis for further Nucleic acid automated or manual extraction;
- Genetic Amplicon denaturation for NGS Library preparation;
- **Biochemistry** Enzymatic reaction;
- **Genomics** Protein degradation studies;
- **Cellular biology** Extraction of metabolites from cellular material.

ORDERING INFORMATION:	Cat. number
TS-100 without block	BS-010120-AAI
TS-100C without block	BS-010143-AAI
TS-100C Smart with software, without block	BS-010171-A01
Photos and descriptions of all blocks can be found on next page	

### Interchangeable Blocks for **TS-100**

Optional Blocks:		Tube's volume	Cat. number	
1 SC-18	20 and 12 microtubes	0.5 ml and 1.5 ml	BS-010120-AK	
2 SC-18/02	20 and 12 microtubes	0.2 ml and 1.5 ml	BS-010120-CK	
<b>3</b> SC-24	24 microtubes	2 ml	BS-010120-EK	
4 SC-24N	24 microtubes	24 microtubes 1.5 ml		
<b>5</b> SC-96A	96-well unskirted or semi-skirted mi or 12 × 8–0.2ml strips or 96	BS-010120-FK		



### Interchangeable Blocks for TS-100C and TS-100C Smart

Optional Blocks:		Tube's volume	Cat. number
1 SC-18C	20 and 12 microtubes	0.5 ml and 1.5 ml	BS-010143-AK
2 SC-18/02C	20 and 12 microtubes	0.2 ml and 1.5 ml	BS-010143-CK
3 SC-24C	24 microtubes	2 ml	BS-010143-EK
4 SC-24NC	24 microtubes	1.5 ml	BS-010143-GK
SC-96AC	96-well unskirted or semi-skirted mi or 12 × 8–0.2ml strips or 96	BS-010143-FK	



### TS-DW, Thermo-Shaker for deep well plates







Product video

### **Deep Well Plate Thermo-Shaker provides:**

- · Soft or intensive sample shaking;
- Rotation speed regulation, stabilisation and indication;
- Even rotation amplitude throughout the Thermo-Shaker platform;
- Exceptional temperature uniformity across the plate;
- Required operation time setting and indication;
- Automatic stopping of the platform movement after expiration of the set time;
- Setting and indication of the required temperature on the platform;
- A variety of changeable blocks that can accommodate most popular deepwell plates;
- Automatic fault diagnostics (temperature sensor, platform heating, lid heating etc.).

### Separate blocks to accommodate different deepwell plates will be released. For example:

- Deep Well Plates NUNC® 96/2,000 μl
- Deep Well Plates Eppendorf® 96/0.5 ml

### **Application fields:**

- Cytochemistry for in situ reactions;
- Immunochemistry for immunofermentative reactions;
- **Biochemistry** for enzyme and protein analysis;
- Molecular biology for nucleic acid extraction.

**TS-DW** Thermo-Shaker is designed for shaking and incubating deep well plates.

A multisystem principle, used in the Thermo-Shaker design, allows operating it as three independent devices: Incubator, Plate shaker and Thermo-Shaker.

**TS-DW** provides excellent temperature uniformity across the plate due to patented two-sided heating of the block and the lid, contour heating of the block and close proximity of heating elements to plate walls.

There is a number of interchangeable blocks to suit different plates such as Eppendorf\* 96/1,000  $\mu$ l, Sarstedt\* Megablock 96/2,200  $\mu$ l, Porvair\* 96/2,000  $\mu$ l, Axygen\* 96/2,200  $\mu$ l. Also, we can manufacture a customized block on request.



The block for deepwell plate is mountable, thus a custom plate module can be manufactured on request

Temperature setting range	+25 °C +100 °C
Temperature control range	5 °C above ambient +100 °C
Temperature setting resolut	ion 0.1°C
Temperature uniformity @ +	37 °C ±0.1 °C*
Temperature accuracy @ +3	7 °C ±0.5 °C*
Temperature calibration coefficient range	0.936-1.063 (±0.063)
Time of platform heating fro	m +25 °C to +37 °C 6 min*
Speed control range	250-1,400 rpm
Orbit	2 mm
Display	LCD, 2×16 signs
Digital time setting	1 min–96 h (1 min increment)
Timer sound signal	yes
Overall dimensions (W×D×F	4) $240 \times 260 \times 160 \text{ mm}$
Weight	5.1 kg
Input current/power consum	nption 12 V, 4.8 A/58 W
External power supply	Input AC 100–240 V 50/60 Hz; Output DC 12 V

\* — For B-2E block

ORDERING INFORMATION:

Cat. number

**TS-DW** without block BS-010159-A02

### **TS-DW,** Thermo-Shaker for deep well plates

ORDERII	NG INFORMATION			Cat. number
Interchar	ngeable Blocks:	Volume	D-w plate cat. no.	
AP-96	Block for one deep-well plate Eppendorf®	96/500 μΙ	0030501101	BS-010159-QK
B-05PO	Block for one deep-well plate PlateOne®	96/0.5 ml	S1896-5000	BS-010159-OK
B-06A	Block for one deep-well plate Corning Axygen®	96/600 μl	P-DW-500C	BS-010159-KK
B-08AB	Block for one deep-well Abgene™ Storage Plate	96/800 μl	AB0765, AB0859	BS-010159-MK
B-12AB	Block for one deep-well plate Abgene™	96/1.2 ml	AB0564, AB0787	BS-010159-SK
B-1R	Block for one deep-well plate Riplate®	96/1,000 μl	43001-0101	BS-010159-UK
B-2A	Block for one deep-well plate Axygen®	96/2,200 μl	P-2ML-SQ-C	BS-010159-FK
B-2BBI	Block for one deep-well strips with rack SSIbio®	96/1.2 ml	703B00, 713B00	BS-010159-JK
B-2KF	Block for one PowerMag® Glass Bead 96 Plate	96/-	27600-4-KF-BP	BS-010159-LK
B-2M	Block for one KingFisher™ deep-well 96 Plate	96/-	95040450	BS-010159-RK
B-2N	Block for one deep-well plate Nunc®	96/2,000 μΙ	278743, 278752	BS-010159-DK
B-2PO	Block for one deep-well plate PlateOne®	96/2 ml	S1896-2000	BS-010159-NK
B-2R	Block for one deep-well plate Riplate®	96/2,000 μΙ	43001-0103	BS-010159-TK
B-2S	Block for one deep-well plate Sarstedt® Megablock	96/2,200 μl	82.1972.002	BS-010159-CK
B-2SD	Block for one deep-well plate Slicprep™ 96 Device	96/2.2 ml	AB0932	BS-010159-PK
B-2SL	Block for one deep-well plate Starlab®	96/1,200 μl	E2896-0120	BS-010159-IK
B-2E	Block for one deep-well plate Eppendorf®	96/1,000 μl	0030505204, 0030506200, 0030502205	BS-010159-AK
B-2P	Block for one deep-well plate Porvair®, Nunc®, Biotage®	96/2,000 μΙ	219009, 95040452, 121-5203	BS-010159-EK







### MINICENTRIFUGES-VORTEXES, MINI-CENTRIFUGE, CENTRIFUGES



FVL-2400N Mini-Centrifuge/Vortex

MSC-6000 Centrifuge/Vortex Multispin



CVP-2
Centrifuge/Vortex for PCR plates

### FV-2400, Microspin and FVL-2400N, Combi-Spin

Minicentrifuges-Vortexes Microspin **FV-2400** and Combi-Spin **FVL-2400N** is specially designed for genetic engineering research (for PCR-diagnostics experiments). Units can be used in biomedical and biotechnological laboratories.

Minicentrifuges-Vortexes provide simultaneous mixing and separation of 12 samples, using centrifuge and mixing modules located on the common spin–module. Sequential combination of these operations allows you to collect all material at the bottom of the tube.

**FV-2400** is an "open type" centrifuge (without lid), that increases the speed of centrifugation and resuspension operations.

**FVL-2400N** has a bioform design and equipped with a transparent protective lid accompanied by a protection mechanism that stops the rotor motion when the lid is opened.



Rotor R-1.5









	FV-2400	FVL-2400N	FV-2400	FVL-2400N	
Rotation speed (fixed)	2,800	) rpm	3,500 rpm		
Max. RCF	500	)×g	700× <i>g</i>		
Continuous and impulse operation modes					
Safety		Stop at open lid		Stop at open lid	
Overall dimensions (W×D×H)	120 × 170 × 120 mm	190 × 235 × 125 mm	120 × 170 × 120 mm	190 × 235 × 125 mm	
Weight	1.4 kg	1.7 kg	1.4 kg	1.7 kg	
Nominal operating voltage	230 V, 50 Hz	230 V, 50 Hz	120 V, 60 Hz	120 V, 60 Hz	
Power consumption (120 / 230 V)	30 W (0.13 A)		30 W (0.27 A)		

SPECIFICATIONS

### Rotors for FV-2400 and FVL-2400N

**ORDERING INFORMATION:** 

Cat. number

BS-010201-AAA

FVL-2400N with standard rotors R-1.5 and R-0.5/0.2


FV-2400 white with standard rotor R-1.5M and R-0.5/0.2M

BS-010202-AAA

Optional rotors: see table below

Rotors for FV-2400:		Capacity	Type	Cat. number
1 R-0.5/0.2M	$12 \times 0.5$ ml and $12 \times 0.2$ ml microtubes	24	Standard	BS-010201-BK
2 R-1.5M	$12 \times 1.5/2$ ml microtubes	12	Standard	BS-010201-AK
3 R-2/0.5	$8 \times 1.5/2$ ml and $8 \times 0.5$ ml microtubes	16	Optional	BS-010205-CK
4 R-2/0.5/0.2	$6 \times 1.5/2$ ml. $6 \times 0.5$ ml and $6 \times 0.2$ ml microtubes	18	Optional	BS-010205-DK
<b>5</b> SR-16	Two 8-section strips for 0.2 ml microtubes	16	Optional	BS-010202-AK
6 SR-64*	Eight 8-section strips for 0.2 ml microtubes	64	Optional	BS-010201-EK

<sup>\* —</sup> For any type of strips including paired











**3** R-2/0.5







Rotators for FVL-2400N:		Capacity	Туре	Cat. number
1 R-0.5/0.2	$12 \times 0.5$ ml and $12 \times 0.2$ ml microtubes	24	Standard	BS-010205-BK
2 R-1.5	12×1.5/2 ml microtubes	12	Standard	BS-010205-AK
3 R-2/0.5	$8 \times 1.5/2$ ml and $8 \times 0.5$ ml microtubes	16	Optional	BS-010205-CK
4 R-2/0.5/0.2	$6 \times 1.5/2$ ml. $6 \times 0.5$ ml and $6 \times 0.2$ ml microtubes	18	Optional	BS-010205-DK
<b>5</b> SR-16	Two 8-section strips for 0.2 ml microtubes	16	Optional	BS-010202-AK
6 SR-32*	Four 8-section strips for 0.2 ml microtubes	32	Optional	BS-010205-FK

<sup>\* —</sup> Not compatible with Combi-Spins produced before 2015













### MSC-3000 and MSC-6000, Multi-Spins

Centrifuge/vortex Multi-Spins MSC-3000 MSC-6000 are products of extensively evolving Spin-mix-Spin technology that is intended for collecting micro volumes of reagents on the microtube's bottom (first centrifugation spin), following mixing (mix) and collecting the reagents again from the walls and cap of the microtube (second spin). Aim of this repetitive algorithm of operation is to reduce the mistakes during sample preparation for PCR analysis. We named it "sms-algorithm".

Multi-Spin is a fully automatic device for reproducing sms-algorithm for 12 tubes at one time, thus saving time considerably. A must-have instrument for PCR and DNA analyses laboratory.

### Multi Spin is four devices combined in one:

1. Centrifuge — Maximum RCF:

MSC-3000: up to  $800 \times q$ MSC-6000: up to  $2,350 \times q$ 

- 2. Vortex (3 mixing modes soft, medium, hard; regulated time; Vortexing regulation timer 1–20 s)
- 3. Centrifuge/Vortex;
- **4.** SMS-cycler for realisation of the "sms-algorithm".







Saving	g ti	me	wit	h	mu	ti	-sp	in
Multi-9	Spir	allo	ows (	ഹ	nsid	er	able	- tir

me saving compared to Combi-Spin by automatically performing a cycling program of sample







mixing and spinning according to the set spin–mix–spin cycle for 12 microtubes					
simultaneously.	FVL-2400N	MSC-3000	MSC-6000		
Speed control max.	2,800 rpm	3,500 rpm	6,000 rpm		
RCF max.	500× <i>g</i>	800× <i>g</i>	2,350× <i>g</i>		
Number of tubes vortexing	1 individually	12 simultaneously			
Time for completing "spin-mix-spin" cycle:					
for 2 microtubes	60 s	25 s	15 s		
for 12 microtubes	5–6 min	90 s	60 s		
for 100 microtubes	60 min	15 min	10 min		
Unit price ratio	1 ×	15×	16×		

### MSC-3000 and MSC-6000, Multi-Spins

	MSC-3000	MSC-6000	
Speed regulation range (increment 100 rpm)	1,000–3,500 rpm	1,000-6,000 rpm	
RCF max.	800× <i>g</i>	2,350× <i>g</i>	
Spin timer	1 s–99 min	1 s-30 min	
Timer sound signal	yes		
Vortexing intensity	Soft, medium, hard		
Vortexing time	0–20 s (increment 1 s)		
SMS-cycle regulation	1–999 cycles		
Display	LCD, 2×16 signs		
Safety	Autostop at open lid	Lid lock	
Overall dimensions (W×D×H)	190×235×125 mm		
Weight	2.1 kg	2.5 kg	
Input current/power consumption	12 V, 11 W (0.9 A )	24 V, 24 W (1 A)	
External power supply	Input AC 100–240 V 50/60 Hz; Output DC 12 V	Input AC 100–240 V 50/60 Hz; Output DC 24 V	

**ORDERING INFORMATION:** 

Cat. number

MSC-3000 with standard rotors R-1.5, R-0.5/0.2

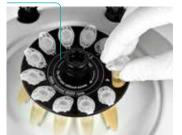
BS-010205-AAN

MSC-6000 with standard rotors R-1.5, R-0.5/0.2

BS-010211-AAL

### Optional rotors: see table below

Rotor R-1.5



MSC-3000



Optional rotors:		Capacity	Туре	Cat. number
1 R-0.5/0.2	$12 \times 0.5$ ml and $12 \times 0.2$ ml microtubes	24	Standard	BS-010205-BK
2 R-1.5	12×1.5/2 ml microtubes	12	Standard	BS-010205-AK
3 R-2/0.5	$8\times1.5/2$ ml and $8\times0.5$ ml microtubes	16	Optional	BS-010205-CK
4 R-2/0.5/0.2	$6 \times 1.5/2$ ml, $6 \times 0.5$ ml and $6 \times 0.2$ ml microtubes	18	Optional	BS-010205-DK
<b>5</b> SR-16	Two 8-section strips for 0.2 ml microtubes	16	Optional	BS-010202-AK
<b>6</b> SR-32*	Four 8-section strips for 0.2 ml microtubes	32	Optional	BS-010205-FK

\* — Not compatible with Multi-Spins produced before 2015





**2** R-1.5



**3** R-2/0.5



4 R-2/0.5/0.2



**5** SR-16



**6** SR-32



### CVP-2, Centrifuge vortex for PCR plates

After many years of Combined Centrifuge/Vortex concept success, we are proud to introduce the long-awaited Centrifuge vortex for PCR plates, **CVP-2**, to the sample preparation market. The Spin–Mix–Spin technology is intended to spin-down micro volumes of reagents on the well's bottom (first centrifugation spin), following mixing (mix) and spin-down the reagents again from the walls and cap of the well (second spin). Aim of this repetitive algorithm of operation is to reduce the mistakes during sample preparation for PCR analysis.

**CVP-2** is a fully automatic device for reproducing sms-algorithm for 2 PCR plates at the same time, thus saving time considerably. A must-have instrument for PCR and DNA analyses laboratory.

### CVP-2 is 4 devices combined in 1:

- 1. Centrifuge Maximum RCF:  $245 \times g$  (1,500 rpm)
- 2. Vortex (300–1,200 rpm; Vortexing regulation timer 0–60 sec)
- 3. Centrifuge vortex

Speed regulation range

4. SMS-cycler for realization of the "sms-algorithm"

### Tested plate types for use with CVP-2 centrifuge:

- Full-skirted 96-well standard micro-plates (without adapter)
- Half-skirted 96-well standard micro-plates (with adapter AP-96)
- Unskirted 96-wel standard I micro-plates (with adapter AP-96)
- Applied Biosystems<sup>™</sup> MicroAmp<sup>™</sup> Optical 96-well reaction plate (with adapter AP-96)
- Applied Biosystems<sup>™</sup> MicroAmp<sup>™</sup> Optical 384-well reaction plate (with adapter AP-384)

300-1,500 rpm

• For specific plate usage, please contact us for evaluation.

opeca regulation range	300 ./300.p
Min. RCF at 1,500 rpm	175 × g
Vortex regulation range	300-1,200 rpm
Setting resolution	100 rpm
Plate type:	
Without adapter:	96-well skirted PCR plates,
	PCR strips in a frame;
• With adapter <b>AP-96</b> :	96-well semi-skirted
	and non-skirted PCR plates;
• With adapter AP-384:	384-well PCR plates;
Display	LCD, 2×16 signs
Centrifugation mode time range	0–30 min
Centrifugation mode time increment	1 s; after 1 min–1 min
Vortex mode time range	0-60 s
Timer sound signal	yes
Number of programmable cycles	1–999
Chamber diameter	210 mm
Overall dimensions (W $\times$ D $\times$ H)	$285\times350\times190~\text{mm}$
Weight	6.15 kg
Input current/power consumption	n 12V,1.5 A/18 W
External power supply	Input AC 100–240 V 50/60 Hz; Output DC 12 V





### ORDERING INFORMATION

Cat. number



### CVP-2

With rotor for two PCR plates,

protection lid and adapters AP-96\*
(a set of 2 adapters for 96-well semi-skirted and unskirted PCR plates)

### Optional accessories:

AP-384\*

BS-010219-EK

A set of 2 adapters for 384-well PCR plates

\* — Adapters are made of Ertacetal® C and are autoclavable

### High-speed Mini-centrifuge Microspin 12







video

Protection lid









High-speed Mini-centrifuge Microspin 12 is a compact desktop centrifuge designed for biomedical laboratories.

Microspin 12 is used to extract RNA/DNA samples, sedimentation of biological components, biochemical and chemical analysis of microsamples.

### A display simultaneously shows actual and set values for:

- 1. Centrifugation time;
- 2. Set and actual speed values;
- 3. Relative centrifugal force.

A brushless motor provides noiseless performance at maximal speed and long service life. An angular rotor is designed to accomodate 12 Eppendorf microtubes and spin columns (autoclavable adapters for 0.2, 0.5 ml tubes included). The rotor is made of aluminium, it is equipped with a fixing lid and included in the standard specification of the centrifuge. Constant airflow around the rotor reduces the risk of samples overheating during operation.

Metal protective inserts inside the casing and lid, automatic imbalance switch-off and locking of a lid provide safe operation. A sound signal indicates the completion of centrifugation.

The external power supply unit allows operating Microspin 12 in cold rooms (at ambient temperatures from +4°C to +40°C).

Speed control range	1,000–14,500 rpm (100 rpm increment)		
Relative centrifugal force control range	50-12,400×g		
Digital time setting	15 s-30 min		
Timer sound signal	yes		
Time setting resolution	1 min–15 s; after 1 min–1 min		
Acceleration time up to 14,500 rpm	20 s		
Slowdown time, not more	10 s		
Display	LCD, 2 line		
Safety: Rotor imbalance diagnostics: automatic stop, "IMBALANCE" warning			
Overall dimensions (W×D×H)	$200 \times 240 \times 125 \text{ mm}$		
Weight	3.5 kg		
Input current/power consumption	24 V, 2.5 A / 60 W		

### ORDERING INFORMATION:

External power

supply

Cat. number

Output DC 24 V

Input AC 100-240 V 50/60 Hz;

BS-010213-AA1 Microspin 12 Built-in rotor MSR-12 (12 places for microtubes 1.5/2 ml) with protection lid MSL-SC and adapters A-02, A-05 (autoclavable)

Additional/replacement parts:

MSL-SC, protection lid for rotors	BS-010213-EK
• A-02, 12 pieces for microtubes 0.2 ml	BS-010213-BK
<b>2</b> A-05, 12 pieces for microtubes 0.5 ml	BS-010213-AK



### LMC-3000, Laboratory Centrifuge

**LMC-3000** is a modern low-speed bench-top centrifuge designed for operation with microtest plates and centrifuge tubes up to 50 ml, Gel Cards. This device is widely used in biomedical profile laboratories.

### **Features:**

- · Soft start and run-down of the rotor;
- User-friendly setting of centrifugation parameters and simultaneous display of both set and actual values;
- Safe operation at any speed is provided by metal protection chamber and case cover, automatic stop at imbalance and a lock keeping the lid closed while the centrifuge is running;
- · Low noise level;
- · Rotor selection;
- Setting rotor speed in RPM or RCF (Relative Centrifugal Force);
- Multiple accelerations (Slow, Normal, Fast) and deceleration (0, Slow, Normal, Fast) modes and possibility to switch off forced braking;
- Wide choice of accessory rotors.

Speed regulation range	100–3,000 rpm
for centrifuge tubes	(1,610 × g)
Speed regulation range	100-2,000 rpm
for microtitre plates	(560× <i>g</i> )
Setting resolution	100 rpm
Rotor imbalance diagnostics	

Rotor imbalance diagnostics (automatic stop, "IMBALANCE" warning)

·	-
Display	LCD, $2 \times 16$ signs
Digital time setting	1–90 min (increment 1 min)
Timer sound signal	yes
Chamber diameter	340 mm
Overall dimensions (W×D×H)	420×495×235 mm
Weight	11.8 kg
Nominal operating voltage	230 V, 50/60 Hz
	or 120 V, 50/60 Hz
Power consumption (230/120)	V) 110 W (0.5 A)/
	120 W (1 A)



**LMC-3000** without rotors BS-010208-AAA









Cat. number

-10°C ... +25°C

### LMC-4200R, Laboratory Refrigerated Centrifuge

Temperature control range







### **Features:**

- Effective way of acceleration and deceleration: Run-up time 20 sec; Run-down time, not more 30 sec;
- Efficient rate of chamber refrigeration: under 10 min;
- Maintenance of stable temperature during operation;
- User-friendly setting of centrifugation parameters (speed, temperature, time) and simultaneous display of both set and actual values;
- Safe operation is provided by a metal protection chamber and a case cover, automatic stop at imbalance (emergency shutdown, "IMBALANCE" displayed) and a lock keeping the lid closed while the centrifuge is running;
- · Low noise level;
- · Possibility to switch off forced braking;
- · Wide choice of accessory rotors;
- · Rotor selection;
- Setting rotor speed in RPM or RCF (Relative Centrifugal Force);
- Multiple accelerations (Slow, Normal, Fast) and deceleration (0, Slow, Normal, Fast) modes and possibility to switch off forced braking;

Laboratory bench-top centrifuge with refrigeration LMC-4200R provides temperature control of biomaterial during centrifugation. Temperature control of the so-called "cold-shelf" is a gold standard for enzymologists and cell biologists because it ensures conditions necessary for reproducibility of the sample preparation stage. Temperature control absence at this stage can cause unpredictable results.

**LMC-4200R** is a modern centrifuge designed for operation with microtest plates, Gel Cards and tubes from 2 to 50 ml.

remperature control range	10 C 123 C
Stable temperature maintenance range	$25^{\circ}\text{C}$ below ambient to $+25^{\circ}\text{C}$
Temperature setting resolu	ution 1°C
Speed regulation range for centrifuge tubes	100–4,200 rpm (3,160×g)
Speed regulation range for microtitre plates	100–2,000 rpm (560× g)
Speed setting resolution	100 rpm
Rotor imbalance diagnostic (automatic stop, "IMBALAN	
Slowdown time, not more	30 s
Display	LCD, 2 lines
Digital time setting	1–90 min (increment 1 min)
Timer sound signal	yes
Chamber diameter	360 mm
Dimensions (W×D×H)	635×580×335 mm
Weight	56 kg
Nominal operating voltage	230 V, 50 Hz
Power consumption (230 V	990 W (4.3 A)





ORDERING INFORMATION:

Cat. number

LMC-4200R without rotors

BS-010212-AAA

Rotors description and pictures can be found on next pages



# HOW TO CHOSE ROTOR

### Interchangeable Rotors for LMC-3000 and LMC-4200R









		Rotor R-12/10	Rotor <b>R-24/10</b>	Rotor <b>R-6</b>	Rotor <b>R-6P</b>
Rotor type		Swing-out			
Dimensions		Ø16×105 mm Ø29×115 mm			
Capacity		12	24	6	
Tube's volume	2	10–15 ml 50 ml		ml	
Max. speed		4,200 rpm	4,000 rpm	4,000 rpm 4,200 rpm	
Max. RCF:	LMC-3000	1,610 × <i>g</i>	Not applicable	1,610 × <i>g</i>	
	LMC-4200R	3,160 × <i>g</i>	2,860 × g	3,160 × <i>g</i>	
Cat. number:		BS-010208-BK	BS-010212-JK	BS-010208-DK BS-010208-XK	

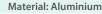
### Plastic conical bottom centrifuge tube

Manufacturers: Falcon, Greiner Bio-one, Sarstead, Corning, Nunc, TPP, etc.









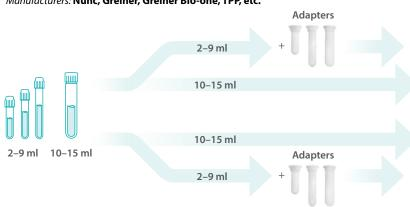






### Plastic round bottom centrifuge tube, Vacutainers

Manufacturers: Nunc, Greiner, Greiner Bio-one, TPP, etc.





R-12/10



Only for LMC-4200R

## HOW TO CHOSE ROTOR

### Interchangeable Rotors for LMC-3000 and LMC-4200R









Rotor R-2	Rotor R-24GC	Rotor <b>R-12/15</b>	Rotor RMT-24
Swin	g-out	Angled Swing-out	Fixed-angle
$128 \times 85.6 \mathrm{mm}$	53 × 74 mm	Ø17 × 120 mm	Ø11.1
2	24	12	24
up to 45 mm	_	15 ml	1.5–2 ml
2,000 rpm	1,500 rpm	4,200 rpm	6,000 rpm
560 × <i>g</i>	280 × g	1,610 × <i>g</i>	Not applicable
560 × <i>g</i>	280 × <i>g</i>	3,160 × <i>g</i>	1,837 × <i>g</i>
BS-010208-AK	BS-010208-VK	BS-010208-EK	BS-010221-BK

### Standard 96-well microtitre plates, skirted PCR plates and deepwell plates up to 45 mm

Manufacturers: Nunc, Greiner, Greiner Bio-one, etc.



1.5–2 ml



### 96-well semi-/ unskirted PCR plate

Manufacturers: Nunc, Greiner, Greiner Bio-one, etc.





AP-96



Material: Ertacetal® POM-C and is autoclavable

Adapter

### **Gel Cards**

Manufacturers: Grifols®, DiaMed®, Bio-Rad® etc.



**R-24GC**, Rotor for Gel Cards for blood group serology testing (Forward Group, Reverse Group, RhD Type and 3 cell antibody screen). Recommended centrifugation time – 9 minutes



R-24GC

Cat. number

### **ORDERING INFORMATION:** optional accesories for rotors

AP-96 2 adapters for 96-well semi-skirted and non-skirted PCR plates BS-010219-DK

Adapters\*\* for R-12/10, R-24/10: Vacutainers dimensions (Ø×length)

 BN-13/75
 for vacutainers® 2–5 ml
 13 × 80 mm
 BS-010208-PK

 BN-13/100
 for vacutainers® 4–8 ml
 13 × 105 mm
 BS-010208-QK

 BN-16/100
 for vacutainers® 8–10 ml
 16 × 105 mm
 BS-010208-RK

Rack for rotors

Adapter\* for R-2:

**RR-U** BS-010208-UK

<sup>\* —</sup> Set of 2 adapters, made of **Ertacetal® POM-C and** is autoclavable

<sup>\*\* —</sup> Set of 12 adapters, made of **Kocetal® POM.** Max. temperature +100°C

### LMC-56, Laboratory Centrifuge NEW

**LMC-56** is a modern benchtop, low-speed laboratory centrifuge designed for convenient sedimentation, centrifugation and collection of necessary samples. It provides operation with tubes, blood collection systems, gel cards, microtest and ELISA plates. Our centrifuges are designed for safe work (metal protecting housing), easy maintenance and wide application range in medical, biochemical, chemical, industrial and other type of laboratories.

Speed regulation range	100−6,000 rpm (3,750 × <i>g</i> )
Speed resolution	100 rpm
Digital time setting	1–90 min (inc.1 min)
Timer sound signal	+
Rotor imbalance diagnostics (automatic stop, "IMBALANCE	+ "warning)
Rotor detection	+
Display	LCD, 2 × 16 signs
Chamber diameter	355 mm
Overall dimensions (W×D×H)	560 × 480 × 315 mm
Weight	16.5 kg
Nominal operating voltage	230 V, 50/60 Hz or 120 V, 50/60 Hz
Power consumption (230V / 1	20 V) 320 W / 330 W

Bucket rotor **BR-4U** with **BA-14/2U** adapter for 2 ml tubes



### ORDERING INFORMATION:

Cat. number

LMC-56 without rotors

BS-010221-A01

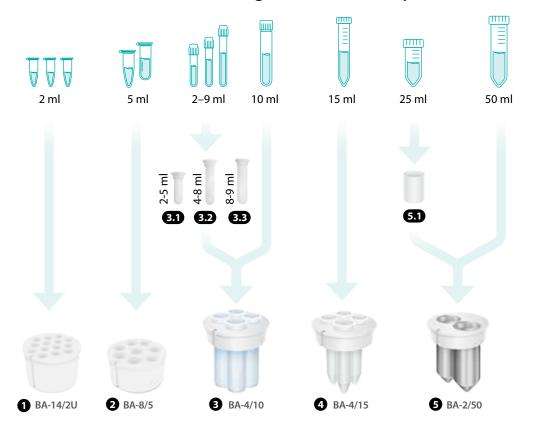


### **Features:**

- User-friendly centrifugation parameter input and simultaneous display of the set and actual parameter values.
- Safe assay performance: metal protective housing and metal lid, automatic imbalance switch-off, lid lock during the centrifuge operation provide safe operation at all speeds.
- Rotor imbalance automatic diagnostics (emergency stop, imbalance indication).
- Automatic rotor detection with active rotational speed limit.
- Relatively high speed maximum 6,000 rpm or 3,750 g.
- · Wide choice of accessory rotors and adapters.
- A wide selection of rotors up to 13.
- Improved chamber to reduce sample heating during centrifugation.
- Different modes of acceleration and deceleration, including deceleration mode with switched off forced braking.
- Possibility to set the speed both in revolutions per minute and by relative centrifugal force.



### Interchangeable bucket adapters for LMC-56



### ORDERING INFORMATION:

Rotor	Description	Capacity	Cat. number
BR-4U Bucket rotor without bucket adapters		4	BS-010221-AK
Bucket adapters	Description	Capacity	Cat. number
1 BA-14/2U	Bucket adapters for 14 microtest tubes of 2 ml (set of 4 pcs.)	14×4	BS-010221-JK
2 BA-8/5	Bucket adapters for 8 tubes of 5 ml (set of 4 pcs.)	BS-010221-FK	
3 BA-4/10 Bucket adapters for 4 tubes of 10 ml (set of 4 pcs.) $4 \times 4$			BS-010221-DK
4 BA-4/15	A-4/15 Bucket adapters for 4 tubes of 15 ml (set of 4 pcs.) $4 \times 4$		
<b>5</b> BA-2/50 Bucket adapters for 2 tubes of 50 ml (set of 4 pcs.) $2 \times 4$			BS-010221-CK
Adapters for <b>BA-4/10</b> Description			Cat. number
	F		

Adapters for <b>BA-4/10</b>	Description	Cat. number
3.1 BN-13/75-16	For bucket adapters BA-4/10 optional adapter set (16 pcs) for vacutainers 2-5 ml	BS-010221-OK
3.2 BN-13/100-16	For bucket adapters BA-4/10 optional adapter set (16 pcs) for vacutainers 4-8 ml	BS-010221-PK
3.3 BN-16/100-16	For bucket adapters BA-4/10 optional adapter set (16 pcs) for vacutainers 8-9 ml	BS-010221-QK
Adapters for <b>BA-2/50</b>	Description	Cat. number
<b>5.1</b> BI-25-8	For bucket adapters BA-2/50 optional adapter set (8 pcs)	BS-010221-UK

for 25 ml conical tubes

# HOW TO CHOSE ROTOR ■

 $\dot{\Box}$ 

### **Interchangeable Rotors for LMC-56**





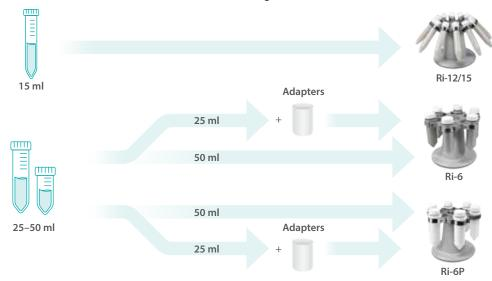




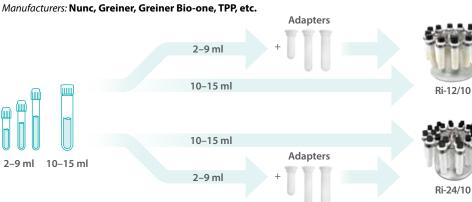
	Rotor <b>Ri-12/10</b>	Rotor <b>Ri-24/10</b>	Rotor <b>Ri-6</b>	Rotor <b>Ri-6P</b>
Rotor type		Swin	g-out	
Dimensions	Ø16×105 mm		Ø29 × 115 mm	
Capacity	12	24	6	
Tube's volume	10–15 ml		50 ml	
Max. speed	4,200 rpm 4,000 rpm		4,200 rpm	
Max. RCF:	3,160 × <i>g</i>	2,860 × g	3,16	0 × <i>g</i>
Cat. number:	BS-010221-MK	BS-010221-LK	BS-010221-HK	BS-010221-IK

### Plastic conical bottom centrifuge tube

Manufacturers: Falcon, Greiner Bio-one, Sarstead, Corning, Nunc, TPP, etc.



### Plastic round bottom centrifuge tube, Vacutainers



## ■ HOW TO CHOSE ROTC

### Interchangeable Rotors for LMC-56







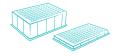




Rotor Ri-2	Rotor Ri-24GC	Rotor Ri-12/15	Rotor RMT-24	Bucket rotor <b>BR-4U</b>
Swin	g-out	Angled Swing-out	Fixed-angle	Swing-out
$128 \times 85.6 \mathrm{mm}$	53 × 74 mm	Ø17 × 120 mm	Ø11.1	_
2	24	12	24	4 buckets
up to 45 mm	_	15 ml	1.5–2 ml	2–50 ml
2,000 rpm	1,500 rpm	4,200 rpm	6,000 rpm	4,200 rpm
560 × <i>g</i>	280 × g	3,160 × <i>g</i>	$3,750 \times g$	2070-3260 × g
BS-010221-GK	BS-010221-NK	BS-010221-KK	BS-010221-BK	BS-010221-AK

### Standard 96-well microtitre plates, skirted PCR plates and deepwell plates up to 45 mm

Manufacturers: Nunc, Greiner, Greiner Bio-one, etc.





Ri-2

### 96-well semi-/ unskirted PCR plate

Manufacturers: Nunc, Greiner, Greiner Bio-one, etc.







Material: Ertacetal® POM-C and is autoclavable

Ri-2

### **Gel Cards**

Manufacturers: Grifols®, DiaMed®, Bio-Rad® etc.



**Ri-24GC,** Rotor for Gel Cards for blood group serology testing (Forward Group, Reverse Group, RhD Type and 3 cell antibody screen). Recommended centrifugation time – 9 minutes



Ri-24GC



1.5-2 ml



RMT-24



Detailed information on page 55



BR-4U

### Interchangeable Rotors for LMC-56

### ☐ ORDERING INFORMATION:

Adapters	Description	Cat. number
BI-25-6	For rotors <b>Ri-6, Ri-6P</b> optional insert set (6 pcs) for 25 ml conical tubes	BS-010221-VK
BN-13/75	For rotors R-12/10, <b>Ri-12/10</b> optional adapter set (12 pcs) for vacutainers 2-5 ml	BS-010208-PK
BN-13/100	For rotors R-12/10, <b>Ri-12/10</b> optional adapter set (12 pcs) for vacutainers 4-8 ml	BS-010208-QK
BN-16/100	For rotors R-12/10, <b>Ri-12/10</b> optional adapter set (12 pcs) for vacutainers 8-9 ml	BS-010208-RK
BN-13/75-24	For rotors R-24/10, <b>Ri-24/10</b> optional adapter set (24 pcs) for vacutainers 2-5 ml	BS-010221-RK
BN-13/100-24	For rotors R-24/10, <b>Ri-24/10</b> optional adapter set (24 pcs) for vacutainers 4-8 ml	BS-010221-SK
BN-16/100-24	For rotors R-24/10, <b>Ri-24/10</b> optional adapter set (24 pcs) for vacutainers 8-9 ml	BS-010221-TK
AP-96	2 adapters for 96-well semiskirted and non-skirted PCR plates - made of Ertacetal® C. Autoclavable.	BS-010219-DK
AP-384	2 adapters for 384-well plates made of Ertacetal® C.Autoclavable.	BS-010219-EK
RR-U	Rack for rotors.	BS-010208-UK

Rotor RMT-24



Bucket rotor BR-4U with BA-2/50 adapter



### THERMOSTATED EQUIPMENT:

### THERMOSTATS – DRY BLOCK, HEATING/COOLING SYSTEMS



Heating/Cooling Dry Block

Heating and cooling thermostat



**TDB-120** 

Dry block thermostat

### Bio TDB-100 and TDB-120, Dry Block Thermostats

**Bio TDB-100 / TDB-120** — compact, easy-to-use thermostat for Eppendorf type micro tubes. It is specially designed for long incubation at different temperatures. The thermostat has an undeniable advantage in working with microquantities of reagents in microtubes. The thermostat possesses unprecedentedly high precision and uniformity of temperature distribution over the block.

With the help of the software-enabled temperature calibration function, the user can calibrate the unit in the range of several percent of the selected temperature to compensate for differences in the thermal behaviour of tubes from different manufacturers.







### Heat up times for **Bio TDB-100**:



### **Blocks (built in) specifications:**

Bio TDB-100

**1** Block  $24 \times 2/1.5 \text{ ml} + 15 \times 0.5 \text{ ml} + 10 \times 0.2$  microtubes

TDB-120

2 Block A-53 21 × 0.5 ml + 32 × 1.5 ml microtubes

**3** Block A-103  $21 \times 0.5 \text{ ml} + 32 \times 1.5 \text{ ml} + 52 \times 0.2 \text{ ml}$ microtubes

Block for Bio TDB-100







### Heat up times for **TDB-120**:



### SPECIFICATIONS

### Bio TDB-100 and TDB-120, Dry Block Thermostats

	Bio TDB-100	TDB-120		
Temperature setting range	+25°C +100°C	+25°C +120°C		
Temperature control range	5°C above ambient +100°C	5°C above ambient +120°C		
Temperature setting resolution	0.1	0.1℃		
Temperature stability	±0.	1℃		
Temperature uniformity @ +37°C	±0.	1℃		
Temperature calibration coefficient range	0.936-1.063 (± 0.063)	0.968-1.031 (± 0.031)		
Digital time setting	1 min – 96 h/non-sto	op (increment 1 min)		
Timer sound signal	yes			
Display	LCD, 2×	16 signs		
Block capacity	24×2/1.5 ml +15 × 0.5 ml +	<b>A-53</b> 21 × 0.5 ml +32 × 1.5 ml		
	$10 \times 0.2$ ml microtubes	microtubes		
		<b>A-103</b> $21 \times 0.5 \text{ ml} + 32 \times 1.5 \text{ ml}$		
		$+$ 52 $\times$ 0.2 ml microtubes		
Overall dimensions (W $\times$ D $\times$ H)	$210\times230\times115~\text{mm}$	$230 \times 210 \times 110 \text{ mm}$		
Weight	2.8 kg			
Nominal operating voltage	230 V, 50/60 Hz or 120 V, 50/60 Hz			
Power consumption	200 W (870 mA)			

### ORDERING INFORMATION:

Cat. number 💢

 $\mbox{\bf Bio\,TDB-100}$  with built-in block

BS-010412-AAA

TDB-120 with built-in block A-103

BS-010401-QAA BS-010401-PAA

TDB-120 with built-in block A-53













DESCRIPTION

### CH-100, Heating/Cooling Dry Block

**CH-100** is the result of combining two popular Biosan instruments:

- 1. Heating Dry block and
- 2. Cooling Dry block thermostat

The combined construction of the aluminium block and Peltier element module cooled with the forced ventilation radiator provides fast switching of the cooling and heating modes.

**CH-100** is a very effective instrument for sample preparation during enzyme reactions, hybridization reactions, DNA analysis.

Microprocessor controlled time and temperature. Simultaneous indication of the and actual temperature and time.

Temperature setting range	−10 °C +100 °C
Temperature control range	30°C below ambient+100°C
Temperature setting resolut	cion 0.1°C
Temperature stability	±0.1°C
Temperature uniformity @ +	-37 °C ±0.25°C
Temperature calibra- tion coefficient range	0.936-1.063 (±0.063)
Digital time setting	1 min–96 h/non-stop (increment 1 min)
Timer sound signal	yes
Display	LCD, 2 × 16 signs
Overall dimensions (W $\times$ D $\times$	(H) $240 \times 260 \times 165 \text{ mm}$
Weight	3.2 kg
Input current/power consur	mption 12 V, 4.4 A / 55 W
External power supply	Input AC 100–240 V 50/60 Hz; Output DC 12 V

### Blocks (built in) capacity:

Block CH-1	$20 \times 0.5 \text{ ml} + 12 \times 1.5 \text{ ml microtubes}$
Block CH-2	$20 \times 1.5$ ml microtubes
Block CH-3	20 × 2 ml microtubes



**CH-100** with block **CH-2** BS-010410-CAI

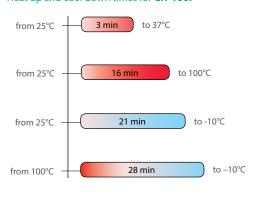
CH-100 with block CH-3 BS-010410-UAI

Ice on block CH-2





### Heat up and cool down times for CH-100:















### Heat up and cool down times for CH3-150:



### INTERCHANGEABLE THERMOBLOCKS:

0	B2-50	Ø48 mm $\times$ 2 sockets, depth 58 mm
0	B10-16	$\emptyset$ 16 mm $\times$ 10 sockets, depth 56 mr
0	B6-25	$\emptyset$ 25 mm $\times$ 6 sockets, depth 40 mm
4	B23-1.5	23 sockets for 1.5 ml microtubes, depth 35 mm
Θ	B10-13	$\emptyset$ 13 mm $\times$ 10 sockets, flat bottom, depth 30 mm
0	B5-29	$\emptyset$ 29 mm $\times$ 5 sockets, flat bottom, depth 40 mm
0	B18-12	18 sockets for Ø12 mm round bottom tubes, depth 58 mm

Different block types can be provided on request

ユ	ORDERING INFORMATION:	Cat. number
	CH 3-150 without blocks	BS-010418-AAA
	Optional blocks:	
	B2-50	BS-010418-AK
	B10-16	BS-010418-BK
	B6-25	BS-010418-CK
	B23-1.5	BS-010418-DK
	B10-13	BS-010418-LK
	B5-29	BS-010418-KK

Combitherm-2 CH3-150 is specially designed to thermostabilise materials at temperatures from -3 °C to +150 °C according to analysis methods. To obtain useful functionality and decrease foot-print of instruments Combitherm-2 thermoblocks combined in a common electronic circuit board as well as inside a common external body. The front keyboard's left part is responsible for setting parameters for cooling plug-in blocks and the right part — for heating plug-in blocks. Both of them are regulated independently and can realise up to 16 programs, including temperature and time in each program. Peltier technology is used for cooling below room temperature; PCB is used for heating till +150°C.

Separation of cooling and heating parts from each other increases durability of the instrument and speed of temperature changing after setting a new program.

Heating Block Specifications:			
Temperature setting range	+25°C +150°C		
Temperature control range	5°C above ambient+150°C		
Setting resolution	1°C		
Stability	±0.1°C		
Temperature calibration	0.9361.063 (±0.063)		

C	l:	Diade	Char	fications	
COO	ma	DIOCK	Spea	ncations	2

coefficient range

Temperature setting range	−3°C +20°C
Temperature control range	23°C below ambient 5°C below ambient
Setting resolution	0.1°C
Stability	±0.1°C

### **General Specifications**

Digital time setting	1 min–99 h 59 min (increment 1 min)
Timer sound signal	yes
User adjustable programs (temperature and time)	16 (heating) +16 (cooling)
Display	LCD
Overall dimensions (W $\times$ D $\times$ H)	$295\times285\times220~\text{mm}$
Weight (without block)	5.6 kg
Nominal operating voltage	230 V, 50/60 Hz
Power consumption	430 W (1.8 A)



B18-12

1 B2-50



**2** B10-16





**€** B6-25

BS-010418-EK



4 B23-1.5



**6** B10-13



**6** B5-29



**7** B18-12

### **QB Series,** Dry Block Heating Systems with Interchangeable Blocks

Equipment presented on pages 64–65 is produced by Grant Instruments (Cambridge) Ltd. Biosan is the sole distributor of Grant Instruments products in Russia, CIS and the Baltic States (Latvia, Lithuania, Estonia) and the official distributor for a number of other regions.

A market-leading range of versatile, high-quality dry block heating systems with excellent temperature control, providing a source of precision heating for many sensitive analytical procedures.

### A premium product range at an affordable price:

- Accurate, reproducible and safe heating of your samples advanced temperature control combined with high quality, precision-engineered blocks providing excellent thermal contact;
- Versatile range of interchangeable heating blocks to fit any tube or plate you are using for your samples;
- Full range of models and options to cater for basic through to more sophisticated applications;
- Wide range of accessories.





Product video







Model (Cat. Num.)	QBD1/QBD2/QBD4	QBH2	
Туре	Digital	Digital	
Number of blocks	1/2/4	2	
Temperature range	amb. +5°C to 130°C	amb. +5°C to 200°C	
Temperature setting range	+15°C to 130°C	+15°C to 200°C	
Temperature stability @ 37°C	±0.1	±0.1	
Temperature uniformity within the block @ 37°C	±0.1	±0.1	
Display / Resolution	LED / 0.1°C	LED / 0.1°C	
Safety: Overtemperature	Thermal fuse		
Timer with a sound alarm	1 min up to 72 h		
Heat up time from 25°C to 100°C	15 min		
Power consumption	150/300/600 W	300 W	
Power supply	120 V or 230 V		

SPECIFICATIONS

### **QB Series,** Dry Block Heating Systems with Interchangeable Blocks: Accessories

Interchangeab	le blocks (Cat. Num.)	QBD1	QBD2	QBD4	QBH2	QBA1	QBA2
No. of blocks		1	2	4	2	1	2
QB-0 Plain bloo	ck without holes	+	+	+	+	+	+
<b>QB-10</b> 24 × 10	mm Ø holes, 50 mm hole depth	+	+	+	+	+	+
<b>QB-12</b> 24 × 12	mm Ø holes, 50 mm hole depth	+	+	+	+	+	+
<b>QB-13</b> 12 × 13	mm Ø holes, 50 mm hole depth	+	+	+	+	+	+
<b>QB-16</b> 12 × 16	mm Ø holes, 50 mm hole depth	+	+	+	+	+	+
<b>QB-17H</b> for 10 17 mm diam, 7	× Falcon tubes tall 5 mm deep	+	+	+	+	+	+
<b>QB-18</b> 12 × 18	mm Ø holes, 50 mm hole depth	+	+	+	+	+	+
<b>QB-24</b> 5 × 24 n bottles, 50 mm	nm Ø holes and universal hole depth	+	+	+	+	+	+
	nl centrifuge tubes, s, 50 mm hole depth	+	+	+	+	+	+
<b>QB-H</b> 56 × 0.2	ml microtube, 14 mm hole depth	+	+	+	+	+	+
<b>QB-E0</b> 24 × 0.5	ml microtube, 30 mm hole depth	+	+	+	+	+	+
<b>QB-E1</b> 24 × 1.5	ml microtube, 35 mm hole depth	+	+	+	+	+	+
<b>QB-E2</b> 24 × 2.0	ml microtube, 35 mm hole depth	+	+	+	+	+	+
	<b>QB-E5</b> 12 x 5.0 ml microtube, 53.5 mm hole depth, 16.7 mm diameter		+	+	+	+	+
	QB-DN Dolphin nose tube 24 × Ø 11.13 mm to Ø 6.1 mm		+	+	+	+	+
External Pt100	00 temperature probe						
QBEP	Standard probe. For in-sample or in- block temperature control; encased in stainless steel sheath, Ø 3 mm × 30 mm long, with 350 mm of cable	+	+	+	+	_	_
QBEP-WM	Short-form probe. For in-sample or in-block temperature control; encased in stainless steel sheath, Ø 3 mm × 14 mm long, with 350 mm of cable	+	+	+	+	-	_
	ocks of molecular biology and biote						
QDP-H	ocks $140 \times 100 \times 75$ mm supplied wi	ur audition	ai extractio	1 (00)			
QDF-H	96 holes in microplate configuration for 0.2 ml microplates, strips or indi- vidual tubes. Uniformity ± 0.3°C with- in tubes across the block; 6.2 mm Ø holes, 14 mm hole depth	_	+	_	+	_	+
QDP-FL	Universal block for standard 96-well plates (u-well, v-well, flat bottom, high temperature) Uniformity ± 0.5°C between wells; supplied with hinged, double layer lid to create an insulated incubation chamber	-	+	-	+	-	+
Safety covers (not required with QDP-FL Microtiter blocks)							
And I	Made from tough clear acrylic for maximum visibility whilst preventing accidental touching of a hot block or contamination of samples from splashes. Clearance height 85 mm	QBL1	QBL2	QBL4	QBL2	QBL1	QBL2





### THERMOSTATIC EQUIPMENT:

### WATER BATHS, ORBITAL/LINEAR SHAKING BATHS, UNSTIRRED WATER BATHS, HEATING/COOLING CIRCULATORS



### Optima™ Series

Stirred Thermostatic Baths and Heating Circulators

### Ecocool

Energy Efficient Refrigerated / Heating Circulating Baths

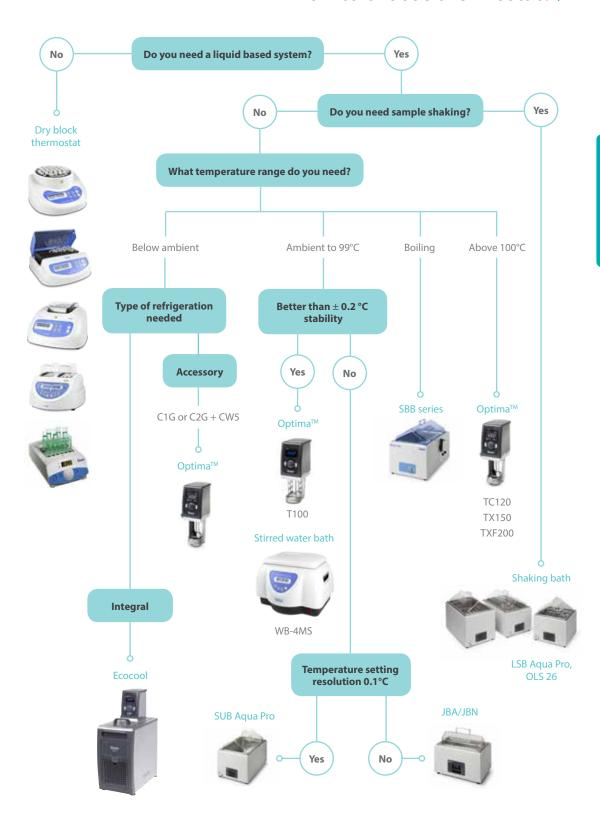


WB-4MS

Stirred water bath

# How to choose thermostat?

### How to choose thermostat?



DESCRIPTION

### WB-4MS, Stirred water bath

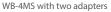
Stirred water bath **WB-4MS** is designed for chemical, pharmaceutical, medical and biological laboratory research, for processes requiring constant temperature ranging from ambient temperature to 100°C.

**WB-4MS** provides increased temperature stabilization (up to 0.1°C) due to a built-in magnetic stirrer (speed control range 250–1000 rpm).

Easy setup, high-temperature maintenance accuracy, compact size and attractive modern design make this water bath widely used.

Tank capacity	41			
Temperature setting range	+25°C +100°C			
Temperature control range	5 °C above ambient +100°C			
Temperature setting resoluti	on 0.1°C			
Temperature stability	±0.1°C			
Temperature uniformity @ +:	37°C ±0.1°C			
Stirring speed control range	250–1000 rpm			
Digital time setting	1 min–96 h/non-stop (increment 1 min)			
Timer sound signal	yes			
Display	LCD, $2 \times 16$ signs			
Digital setting of temperature, time and mixing speed				
Plastic lid with stainless steel interior included				
Quiet operation				
Working volume	$235\times135\times110~\text{mm}$			
Overall dimensions (W×D×H	$340 \times 270 \times 250 \text{ mm}$			
Weight	3.4 kg			
Nominal operating voltage	230 V, 50/60 Hz			
	or 120 V, 50/60 Hz			
Power consumption	230 V, 50 Hz/600 W (2.6 A)			
	120 V, 60 Hz/670 W (5.6 A)			
	100 V, 50/60 Hz/600 W (6.0 A)			









### ORDERING INFORMATION:

Cat. number

WB-4MS with base BP-1 and lid

Maximum continuous operation time

BS-010406-AAA

### Optional accessories:

Racks:	Diameter/tube volume	Capacity	Cat. number
1 TR-5/30	Ø 30 mm	5 tubes	BS-010406-KK
<b>2</b> TR-16/19	Ø 16–19 mm	16 tubes	BS-010406-FK
<b>3</b> TR-30/13	Ø 10–13 mm	30 tubes	BS-010406-IK
<b>4</b> TR-44/11	2/1,5 ml	44 tubes	BS-010406-JK

24 h

### Combined Orbital/Linear Shaking Bath OLS26



Patented, combined orbital and linear shaking mechanism of the OLS26 allows optimisation of aeration and shear forces mixing for reproducible results.

- · Precision digital temperature control;
- · 0°C to 99°C operating range;
- Stability ±0.1°C;
- Easy changeover from linear to orbital shaking;
- · Adjustable shaking speed and stroke length;
- Polycarbonate lid included as standard;
- Drain tap for convenient emptying;
- 3 year warranty;

Tank size

• TU26 included, other trays sold separately.



Minimum working depth		70 mm
Temperature control range		ambient +5 to 99°C. 0 to 99°C with accessory cooling
Temp. uniformity (DIN 12876-3) @ 70°		70°C ±0.1°C
Temp. stability (DIN 12876-3) @ 70°C		C ±0.1°C
Display		vidual displays and controls for emperature and shaking speed)
Orbital and Linear sh	aking speed	20 to 200 rpm (depending on load)
Orbital shaking radiu	IS	9 mm
Shaking speed display resolution		1 rpm
Linear shaking stroke length		18, 28, and 36 mm
Shaking tray area		380 × 235 mm
Timer		1 to 999 min
Dimensions (W×D×H	H)	$335 \times 590 \times 475 \text{ mm}$
Heater power 120 V/	230 V	1.05/1.4 kW
Drain tap		yes
Safety		over temperature protection/ low liquid level cut-out
Supply voltage		110–120 V or 220–230 V

**ORDERING INFORMATION:** 

Cat. number 💢

OLS26

**OLS26** with TU26 tray

Equipment presented on pages 64-65, 71-83 is produced by Grant Instruments (Cambridge) Ltd. Biosan is the sole distributor of Grant Instruments products in Russia, CIS and the Baltic States (Latvia, Lithuania, Estonia) and the official distributor for a number of other regions.

## Linear shaking bath — LSB Aqua Pro range

World-renowned shaking water baths. High quality, robust design with unique magnetically coupled shaking mechanism for maximum reliability, consistency and quiet operation. Extensive range of accessories to provide the right solution for your application. Varied vessels types can be securely held using high-quality springs, clamps or racks.

#### **FEATURES**

- Ambient +5°C to 99°C operation;
- Stability ±0.1°C;
- · Choice of two models 12 and 18 litres;
- · Drain tap for convenient emptying;
- 3 year warranty;
- · Polycarbonate lid included;
- · Extensive choice of accessory shaking trays. Tray sold separately.



	LSB12	LSB18			
	9.2 kg W: 360 mm D: 385 mm H: 425 mm	11.2 kg W: 335 mm D: 565 mm H: 425 mm			
Tank size	12	18			
Minimum working depth	60	mm			
Temperature range	ambient +5 to 99°C				
Uniformity (DIN 12876-3) @ 70°C	±0.1°C				
Stability (DIN 12876-3) @ 70°C	±0.1°C				
Display	L	ED			
Linear shaking speed	20 to 200 strokes/mir	n (depending on load)			
Shaking speed display resolution	1 strok	xes/min			
Linear shaking stroke length	20	mm			
Shaking tray area	240 × 235 mm	420 × 235 mm			
Timer	1 to 9	99 min			
Heater power 120/230V	0.8/0.8 kW 1.05/1.4 kW				
Drain tap	yes				
Safety	over-temperature prote	ection/low liquid cut-out			
Supply voltage	110-120 V c	or 220–230 V			



### ORDERING INFORMATION:

Cat. number

LSB12, Linear shaking bath 12 I with TU12 tray

LSB12

LSB18, Linear shaking bath 18 I with TU18 tray

LSB18



## Accessories for Shaking Baths: LSB 12, LSB 18 & OLS 26


Accessories LSB and O	OLS26	LSB12	LSB18	
	Cata	alogue numb	er	
	Universal tray with adjustable springs. Highly versatile for a variety of vessel types.	TU26	TU12	TU18
	Flask/plate tray — with threaded holes to accept flask clamps or holder for deep well plates (≥2ml). See option below.	TF26	TF12	TF18
	Test tube tray — compatible with SR racks or can be used alone to accommodate bags and miscellaneous vessels. See rack option below.	TS26 (holds up to 5 SR racks)	TS12 (holds up to 3 SR racks)	TS18 (holds up to 5 SR racks)
	Base tray — perforated stainless steel, allows bath to be used as an unstirred bath.	SBT26	SBT12	SBT26
	Cooling coil — the source of constant cooling to enable bath to be operated at or below ambient, down to 0 °C. LS200 lid (with an access hole for cooling coil) recommended.	CC26R	26R —	
	Heat exchange coil — attach to a cold water supply or refrigerated circulator. Can be used down to 2°C above the temperature of the coolant. LS200 lid (with an access hole for cooling coil) recommended.	Can be used down to 2°C the coolant. LS200 lid CW26 —		_
	Stainless steel sloping lid, gabled.	LS200	LU14	LU28
	Replacement polycarbonate lid, clear, gabled.	AQL26	AQL12	AQL26

Flask clamps and plate holder for TF tray								
Cat. number	Description	<b>OLS26</b> Capacity	LSB12 Capacity	LSB18 Capacity				
SC-25	for 25 ml flask	28	18	33				
SC-50	for 50 ml flask	24	14	26				
SC-100	for 100 ml flask	15	9	17				
SC-250	for 250 ml flask	8	5	14				
SC-500	for 500 ml flask	6	4	6				
SC-1000	for 1,000 ml flask	3	2	4				
SH-DWP	1 x deep well plate	4	1	4				

Test tube racks / microtube racks for TS tray							
Cat. number	Tube diameter (mm)	Rack capacity					
SR-10	10	48					
SR-13	13	44					
SR-16	16	24					
SR-19	19	21					
SR-25	25	12					
SR-30	30	10					
Cat. number	Microtube size (ml)	Rack capacity					
SR-SE	0.5	119					
SR-LE	1.5	48					

### **Unstirred Water Bath**





• The reliability, quality and consistent performance of Grant products have made Grant a leading manufacturer of water baths for decades;

Supplied with a base tray.

- A new era for Grant water baths now all models from basic to advanced with digital controls;
- Proven performance technology to deliver temperature control you can rely on;
- Set and Forget<sup>™</sup> technology minimal bath setup, maximum time for your work.

## **SUB Aqua Pro** Digital Unstirred Water Bath



Built to the highest standard and specifications and incorporating the latest technology, the SUB Aqua Pro advanced water bath range supports even the most demanding applications, that require accurate temperature control. Choose from eight models with base tray and lid included as standard.

- Ambient +5°C to 99°C operation;
- Set and Forget<sup>™</sup> technology fast heat-up, accurate temperature control;
- Stability ±0.2°;
- Adjustable over temperature alarm protect samples from overheating;
- · Advanced dry start and run-dry protection;
- · Three programmable temperature presets;
- 3 year warranty.

	SUB Aqua	Pro digital ι	ınstirred wa	ter bath rang	je – summar	y of specific	ations	
	SAP2	SAP2S	SAP5	SAP12	SAP18	SAP26	SAP34	SAPD
			1		1	1	1	
	2.5 kg W: 185 mm D: 200 mm H: 200 mm	3 kg W: 335 mm D: 215 mm H: 150 mm	3 kg W: 335 mm D: 215 mm H: 200 mm	6 kg W: 360 mm D: 380 mm H: 225 mm	9.5 kg W: 335 mm D: 590 mm H: 275 mm	9 kg W: 335 mm D: 590 mm H: 275 mm	14.5 kg W: 335 mm D: 590 mm H: 275 mm	9 kg W: 545 mm D: 380 mm H: 225 mm
Tank capacity	21	2 l (shallow)	51	12	18 l	261	341	5 &12
Temperature range		ambient t°C + 5 to 99						
Temp. display and setting resolution		0.1℃						
Temp stability (DIN 12876) @ 70 °C		±0.2°C						
Temperature setting/energy regulation				d	igital			
User adjustable over temp. alarm					+			
Fixed thermal cut-out					+			
Dry start/boil dry protection					+			
Programmable temp. presets					3			
Countdown timer with audible alarm				1 to	999 min			
Working area D×W (mm)	117×131	139 × 289	131 × 281	281 × 306	485 × 281	481 × 278	635 × 281	131 × 281 & 281 × 306
Minimum fill level	50 mm	32 mm	50 mm	50 mm	50 mm	70 mm	70 mm	50 mm
Maximum fill level			2	5 mm below	the top of th	e tank		
Drain tap included	_	_	_	+	+	+	+	+
Heater power 120 V/230 V kW	0.25/0.25	0.35/0.35	0.35/0.35	0.8/0.8	1.4/1.05	1.4/1.05	1.8/1.3	1.15/1.15
Supply voltage V				120	or 230			

## **SUB Aqua Pro** Digital Unstirred Water Bath

OPTIONS A	AND ACCESS	ORIES					
SAP2	SAP2S	SAP5	SAP12	SAP18	SAP26	SAP34	SAPD
21	2 l (shallow)	51	12	18	261	34	5 &12
Replacem	ent polycarb	onate transpa	rent lids*				
AQL2	AQL5	AQL5	AQL12	AQL26	AQL26	_	AQL5, AQL12
Directs conde	nsation away fror	m immersed vessels,	avoids contamination, r	educes evaporation a	nd saves energy		
Stainless s	teel sloping	lids*					
_	LU6	LU6	LU14	LU28	LU28	LU36	LU6 & LU14
Flat lids*							
_	_	LF6 (2 ring sets)	LF14 (4 ring sets)	LF28 (6 ring sets)	LF28 (6 ring sets)	LF36 (8 ring sets)	LF6/LF14
With ring sets	of variable hole of	liameter to accomm	odate tall vessels whilst	reducing evaporation			
Polypropy	lene spheres	s* (packs per b	ath)				
1 × PS20	1 × PS20	1 × PS20	1 × PS20	2 × PS20	2 × PS20	3 × PS20	2 × PS20
Useful alterna	tive to a lid, minir	mises evaporation a	nd heat loss whilst allow	ing easy access to ves	sels in the bath; part	icularly useful for tall	vessels
Raised she	elves – revers	sible, allows tw	o shelf depths. h	= shelf height al	bove tank base	(mm)	
_	_	_	RS14H (h 40 or 78) shelf covers half area of SAP12	RS18H (h 40 or 135) shelf covers half area of SAP18	RS28H (h 45 or 135) shelf covers half area of SAP26	RS36H (h 45 or 135) shelf covers half area of SAP34	RS14H (h 40 or 78) shelf covers half area of SAPD
Racks (no.	per bath)						
		1 × J2	2 × J2	4 × J2	4 × J2	6 × J2	1 + 2 × J2
Choice of eigh	nt variants to acco	mmodate different	tube diameters and mic	rotubes (see below)			
Replacem	ent base tray	rs .					
AQBT2	AQBT5	AQBT5	AQBT12	AQBT26	AQBT26	SBT36	AQBT5 & AQBT12

Required if flat-bottomed flasks are to be placed directly on the base of the bath and to promote thermal convection in the bath

 $<sup>^*</sup>$  — Lid or spheres recommended for use above  $60^\circ\text{C}$ 

Unstirred Bath Racks								
J2 Racks	Tube size Ø	Capacity	J2 Racks	Tube size Ø	Capacity			
J2-10	10 mm	84	J2-25	25 mm	18			
J2-13	13 mm	55	J2-30	30 mm	12			
J2-16	16 mm	36	J2-SE	0.5 ml	105			
J2-19	19 mm	32	J2-LE	1.5 ml	65			

# **Optima™ Series**, Stirred Thermostatic Baths and Heating Circulators







Heating Circulators Specifications on page 78 and all available accessories on page 80 A cost-effective range of multi-purpose systems combining Grant's legendary quality and reliability. Precise temperature control for a wide range of laboratory applications.

- Accurate and safe temperature control for samples and users:
- Intuitive programming and thoughtful design features

   makes working with Grant heated baths and circulators easy;
- Robust, durable construction for longevity, reliability and long-term low cost of ownership;
- A complete range 32 models to cover basic through to sophisticated needs, each model represents excellent value for money.

#### **APPLICATIONS**

Grant stirred baths and circulators provide a source of precision heating and cooling for many routines and sensitive analytical procedures including sample incubation, calibration and quality control testing. All models from the **TC120** upwards are suitable for unnecessary both open and closed-loop circulators (i.e. remote vessel open or closed).

For more powerful heating requirements, i.e. above 200 °C, contact <u>marketing@biosan.lv</u> for advice.

#### Model selection (see next page):

Any of the four **Grant Optima™** digital thermostats can be combined with any of eight Grant tanks (five stainless steel and three plastic) to provide a choice of 32 models.

## **Optima™ Series,** Heating Circulators Specifications









Grant Optima™ Heating Circulators Specifications		General pur	pose Digital	Digita	l High Performance	
		T100	TC120	TX150	TXF200	
Stability (DIN 12876) @ 70°C	°C	±0.05	±0.05	±0.01	±0.01	
Uniformity (DIN 12876) @ 70°C	°C	±0.1	±0.1	±0.05	±0.05	
Setting resolution	°C	0.1	0.1	0.1 (	0.01 with Labwise™)	
Display		4 digi	t LED	fu	ll colour QVGA TFT	
Timer function		_	1 to 6,000 min	11	min to 99 h 59 min	
No. preset temperatures		3	3	3	3	
Re-calibration points		2	2	5	5	
Offset adjustment		_	_	+	+	
Socket for external probe (	Socket for external probe (TXPEP, TXSEP)		_	+	+	
Communication interface		_	_	USB & RS232	USB & RS232	
Programmable		_	_	remote via PC/laptop 1 program/ 30 segments	direct via user interface or remote via PC/laptop 10 programs / 100 segments	
Relays		_	_	1	1	
Safety	overtemperature	fixed	adjustable cut-out			
Safety	fluid level — float switch	+	+	+	+	
Alarms (can be configured	to switch a relay)	_	high, without relay	high and low	high and low	
Heater power 230 V	kW	1.3	1.3	1.9	1.9	
Electrical power 230 V	kW	1.4 (50-60 Hz)	1.4 (50 Hz)	2.0 (50 Hz)	2.0 (50-60 Hz)	
Height above tank rim	mm	200	200	200	200	
Depth below tank rim	mm	135	135	135	135	
Grant Optima™ thermost	at pumps (integral)					
Maximum pressure	water, mbar	_	210	310	530	
Maximum flow	water, l/min	_	16	18	23 (adjusted flow rate)	
Pipe bore	inlet/outlet, mm	_	6/11	6/11	6/11	
Dimensions (H×D×W)	Dimensions (H×D×W) mm			315 × 145 × 115		

<b>5</b> —			
$\Box$	ORDERING	G INFORI	MATION:

Cat. number:	T100 EURO	TC120 EURO	TX150 EURO	TXF200 EURO

## **Optima™ Series,** Water Bath Combinations and Accessories

	Out of the last of				
Capacity (I)	1. Dimensions (HxDxW) Weight (kg) 2. Working area (DxW) 3. Min/max fluid depths 4. Inner tank dimensions (HxDxW)	<b>T100</b> Temperature setting range	TC120 Temperature setting range	<b>TX150</b> Temperature setting range	<b>TXF200</b> Temperature setting range
ST5 – 5 I Stainless steel	1. 215 × 335 × 187 mm, 2.9 kg 2. 150 × 260 mm 3. 85/140 mm 4. 150 × 300 × 150 mm	<b>T100–ST5</b> amb.+15 to 100 °C	<b>TC120-ST5</b> 0 to 120 °C	<b>TX150–ST5</b> 0 to 150 °C	<b>TXF200-ST5</b> 0 to 200 °C
ST12 – 12 l Stainless steel	1. 215 × 332 × 360 mm, 4.5 kg 2. 205 × 300 mm 3. 85/140 mm 4. 150 × 325 × 300 mm	<b>T100–ST12</b> 0 to 100 °C	<b>TC120-ST12</b> 0 to 120 °C	<b>TX150-ST12</b> 0 to 150 °C	<b>TXF200-ST12</b> 0 to 200 °C
ST18 – 18 l Stainless steel	1. 215 × 545 × 340 mm, 7.3 kg 2. 385 × 300 mm 3. 75/130 mm 4. 150 × 505 × 300 mm	<b>T100–ST18</b> 0 to 100 °C	<b>TC120-ST18</b> 0 to 120 °C	<b>TX150–ST18</b> 0 to 150 °C	<b>TXF200-ST18</b> 0 to 200 °C
ST26 – 26 l Stainless steel	1. 270 × 535 × 340 mm, 7.7 kg 2. 385 × 300 mm 3. 125/180 mm 4. 200 × 505 × 300 mm	<b>T100–ST26</b> 0 to 100 °C	<b>TC120-ST26</b> −15 to 120 °C	<b>TX150-ST26</b> -15 to 150 °C	<b>TXF200-ST26</b> -15 to 200 °C
ST38 – 38 l Stainless steel	1. 260 × 733 × 338 mm, 11.9 kg 2. 575 × 300 mm 3. 125/180 mm 4. 200 × 690 × 300 mm	<b>T100–S38</b> 0 to 100 °C	<b>TC120–S38</b> −15 to 120 °C	<b>TX150–S38</b> −15 to 150 °C	<b>TXF200-S38</b> -15 to 200 °C
P5 – 5 l Plastic	1. 180 × 323 × 220 mm, 2.2 kg 2. 120 × 150 mm 3. 85/140 mm 4. 155 × 240 × 160 mm	<b>T100−P5</b> amb.+15 to 99 °C	TC120-P5 amb.+15 to 99 °C	<b>TX150-P5</b> amb.+15 to 99 °C	<b>TXF200−P5</b> amb.+15 to 99 °C
P12 – 12 l Plastic	1. 180 × 412 × 340 mm, 3.4 kg 2. 210 × 280 mm 3. 85/140 mm 4. 155 × 325 × 280 mm	<b>T100-P12</b> amb.+5 to 99 °C	<b>TC120-P12</b> amb.+5 to 99 °C	<b>TX150-P12</b> amb.+5 to 99 °C	<b>TXF200-P12</b> amb.+5 to 99 °C
P18 – 18 l Plastic	1. 180 × 589 × 340 mm, 5.1 kg 2. 375 × 280 mm 3. 85/140 mm 4. 155 × 510 × 290 mm	<b>T100–P18</b> amb.+5 to 99°C	TC120-P18 amb.+5 to 99°C	<b>TX150-P18</b> amb.+5 to 99°C	<b>TXF200-P18</b> amb.+5 to 99°C
OPTIONS AND A	CCESSORIES				
Labwise™ PC softwa	are (optional)				
Allows two-way cor and data capture	nmunication for status display, programming	_	_	+	+
External probes (op	tional)				
TXPEP flexible plast TXSEP stainless stee	•	_	_	+ +	+ +
Remote switching o	device (optional)				
	ances on and off (up to max. 8 Amps)	_	_	1	2
Vertical turbine pur	nps (optional)				
Low noise, compact	t design. Supplied with pipe connections and s	pecial lid for fittin	g to tank, pipe bo	ore 12.7 mm	
VTP 1	max. pressure 1,000 mbar max. flow 9 l/min max. pressure 1,650 mbar max. flow 12 l/min	+	Required only where application demands a higher pressure than that delivered by the internal pump to maintain flow		

## **Optima**<sup>™</sup> **Series,** Water Bath Accessories

ACCESSORI	ES						
	Lids to help reduce evaporation/heat loss and avoid sample contamination	Polypropylene spheres (no. of packs required, 300 spheres in one	Rack systems to optimise use of available bath capacity (no. of racks	Raised shelves to allow shallow vessels to be accommodated	to allow syste temperature	by means of coo designed for m	t or below room oling coil dipped inimal impact on
	Columnia	pack)  (III. Of Tacks accommodated)  Refrigerated immersion coolers Consist of a cooling coil connected to a refrigeration unit by a flexible pipe. Extract heat continuously, with the bath control unit controlling temperature		accommodated)  R ii CC cc u EF		n coolers cooling coil a refrigeration ble pipe. continuously, control unit	Heat exchange coil Designed to be attached to a supply of cooling tap water or a refrigerated circulator
					C1GR (0 to 40°C)	C2GR (-15 to 40°C)	CW5 (2°C above coolant temperature)
ST5 – 5 L stainless steel	STL5 flat stainless steel	1 × PS20	1 × QR				~
	0		THE STATE OF THE S	_	7	_	
ST12 – 12 L stainless steel	STL12 gabled, hinged	1 × PS20	2×VR	RS14			
	(removable) stainless steel				-	_	
ST18 – 18 L stainless steel	STL26 gabled, hinged	2 × PS20	4×VR	RS22			3
	(removable) stainless steel				-	_	
ST26 – 26 L stainless steel	<b>STL26</b> gabled, hinged (removable) stainless	2 x PS20	4×VR	RS28			7
	steel			The same of the sa	7	7	
ST38 – 38 L stainless steel	STL38 gabled, hinged	3 × PS20	6×VR	RS28 or RS38			-
9	(removable) stainless steel				7	7	
P5 – 5 L plastic	PL5 flat, stainless steel	1 × PS20	1 × QR				
	0	E		_	_	_	_
P12 – 12 L plastic	PL12 curved plastic	1 × PS20	2×VR	RS14			
	2				_	_	_
P18 – 18 L plastic	PL18 curved plastic	2 × PS20	4×VR	RS22			
piastic	2				_	_	

## Ecocool

## **Energy Efficient Refrigerated / Heating Circulating Baths**



- Choice of two models, temperature range -30 °C to +150 °C (model dependent);
- 3 year warranty with renowned service and support, no registration required;
- · Active cooling through the whole temperature range;
- True energy saving of up to 80% against standard compressor units.

A new range of innovative, eco-friendly, refrigerated heating circulating baths offering significant running cost savings whilst delivering powerful cooling.

All products in the Ecocool range are supplied assembled as ready to use kits, complete with accessory hosing, clips and connectors as standard.

H: 640 mm D: 430 mm W: 245 mm		ecocool 100R	ecocool 150R
Temperature range	°C	-20 to 100	-30 to 150
Temperature stability	±°C	0.05	0.02
Refrigerant		R2	90
Flow rate (max)	L/min	17	14 – 22 (adjustable)
Pump pressure (max)	mbar	250	530
Tank volume	L	4.5	5.5
Working Area (D × W)	mm	120>	<b>&lt;</b> 150
Min/Max liquid level	mm	105/140	160/190
Cooling power	@ 20°C W @ 0°C W @ -10°C W @ -20°C W	250 200 100 50	450 350 300 200
Programs		_	1 × 30 segments via Labwise™
Communication interface		_	USB
Temperature probe socket		_	6 pin mini DIN
Display		4 digit LED	Full colour QVGA TFT
Languages		_	5 (EN, FR, DE, IT, ES)
Timer		1 min to 99 hrs 59 mins	
Temperature presets			3
Alarms		High	High and low
Electrical power (max) kW	120V/230V	2.16/2.07 (50-60 Hz)	2.28/2.76 (50-60 Hz)
Safety		Adjustable over temperature cut-out	
Ready to use kits		$\label{thm:constraints} Assembled and supplied with standard tubing, insulation, clips and connectors$	

### **Ecocool**

## **Energy Efficient Refrigerated / Heating Circulating Baths**

#### **APPLICATIONS**

- PHARMACEUTICAL Mini pilot plant reactors
- EDUCATION Rotary evaporator cooling, replacement of running tap water cooling, immersing small samples, photometry, chromatography systems
- INDUSTRIAL QC testing, sample preparation, general cooling, reaction chemistry, temperature control, semi-conductor manufacturing, rheometry
- **FOOD** Refractometry
- LIFE-SCIENCE Electrophoresis cooling
- HIGH TEMPERATURE COOLING Active up to 150°C



Options and accessories	ecocool 100R	ecocool 150R
Labwise™ PC software (optional)		
Allows two-way communication for status display, programming and data capture + USB cable provided	_	
External probes (optional)		
PEP plastic probe	_	+
SEP stainless steel probe —		+
Vertical turbine pumps (optional) when pump is	fitted, available v	vorking area is reduced.
Low noise, compact design. Supplied with pipe conspecial lid for fitting to tank, pipe bore 12.7 mm	nnections and	Required only where application demands higher pressure than that delivered by the
VTP1-LT max. pressure 1,000 mbar; max. flow 9 l/min		internal to maintain flow.  Note: The optional VTP pumps will transfer additional heat to the baths and reduce the
VTP2-LT max. pressure 1,650 mbar; max. flow 12 l/min	4	net cooling power of the refrigeration unit. The above figures must be taken into consideration when choosing the refrigeration unit, when ordering a VTP pump, please specify which refrigeration base unit it is to be used with. Note: Other sizes of heat exchange coil can be made to your specification. Contact us for further information.

#### **Hose Kits**

HOSE100 General purpose hose kit: -40 to  $100\,^{\circ}$ C HOSE200 High temperature hose kit: -50 to  $200\,^{\circ}$ C



Hose kit  $2 \times 2$  m, assembled with Optima<sup>™</sup> pump outlet plate and simple hose clips, no tools required.

# **Optima™ R series,** Refrigerated Thermostatic Bath and Circulators



We recommend using the following liquids with refrigerated thermostatic baths and circulators:

- -50 to 50°C: Silicone oil low viscosity (Bayer silicone M3);
- -30 to 30°C: 50% water 50% antifreeze (inhibited ethylene glycol);
- **0 to 30°C:** 80% water 20% antifreeze (inhibited ethylene glycol);
- 5 to 99.9°C: Water.

Cost-effective and efficient multi-purpose systems for low-temperature applications.

- Powerful precision cooling, whether used in openloop or closed-loop format
- Combining legendary quality, reliability and design for everyday usage — useful features, straightforward maintenance, compact design
- Robust, durable construction for longevity, reliability and long-term low cost of ownership
- · Up to 4 years warranty

Grant low-temperature circulators provide a source of precision cooling for many sensitive analytical procedures, including spectrophotometry, viscometry, refractometry and electrophoresis. They are suitable for use in both open and closed-loop circulation (i.e. remote vessel open or closed).

Alternatively, Grant RC series of recirculating chillers (closed circulators) can be used. These are generally needed for more powerful cooling requirements, e.g. the removal of mechanical or electrical heat produced in apparatus or machinery. Please contact marketing@biosan.lv for advice.

#### **Model selection:**

The R4R refrigeration range consist of one refrigeration unit which can be combined with four heating circulators to offer a temperature range of  $-30^{\circ}$ C to  $100^{\circ}$ C.

Capacity (I) Outer tank dimensions	<ul><li>Working area (L×W)</li><li>Min/max liquid depths</li><li>Weight</li></ul>	T100 H: 333 mm D: 172 mm W: 120 mm	TC120 H: 333 mm D: 172 mm W: 141 mm	<b>TX150</b> H: 342 mm D: 172 mm W: 141 mm	<b>TXF200</b> H: 342 mm D: 172 mm W: 141 mm
R4R – 20 I stainless steel H: 550 mm D: 515 mm W: 393 mm; <i>Cat.num.: R4</i>	• 230 × 305 mm • 80/140 mm • 40.6 kg	T100-R4R 0°C to 100°C	TC120−R4R −25°C to 100°C	TX150-R4R -30°C to 100°C	TXF200-R4R -30°C to 100°C
Options and accessories					
Labwise™ PC software (optional)					
Allows two-way communication for status display, programming and data capture + USB cable provided		_	_	+	+
External probes (optional)					
TXPEP flexible plastic probe, 3 m cable TXSEP stainless steel probe, 3 m cable		_	_ _	++	++
Remote switching device (optional)					
For switching mains power appliances on and off (up to max. 8 Amps)		_		1	1
Vertical turbine pumps (optional)					
Low noise, compact design. Supplied with pipe connections and special lid for fitting to tank, pipe bore 12.7 mm		ns and special		y where applica	
VTP 1 max. pressure 1,000 mbar; max. flow 9 l/min		+	a higher pressure than that delivered by t internal pump to maintain flow		•
VTP 2 max. pressure 1,650 mbar; max. flow 12 l/min		+			



## **MAGNETIC STIRRERS, OVERHEAD STIRRER**



Overhead Stirrer Multi Mixer

## MS-3000 and MMS-3000, Magnetic Stirrers

**MS-3000** and **MMS-3000** are compact magnetic stirrers with stainless steel working surface. Units provide stirring of liquids with the rotation speed of magnetic element up to 3,000 rpm. Up to date, it is the highest value of the maximal speed for magnetic stirrers of global producers.

Strong magnets hold the driven magnetic element firmly in the magnetic clutch. Stirring is performed without undesirable heating and noise.

Enclosures of stirrer **MS-3000** are made of strong steel and painted with powder enamel, which is chemically resistant to acids and alkali.

The stirrers are supplied with a cylinder-shaped magnetic stirring bar  $(6 \times 25 \text{ mm})$  encapsulated in PTFE for universal use.

**MMS-3000** is equipped with a detachable stand for supporting various sensor elements (temperature, pH and others) inside the stirred liquid.

Magnetic stirrer is an ideal laboratory instrument for PH-metering, extraction and dialysing with small quantities of substances.

Operation temperature range +4°C to +40°C (from cold rooms to incubators) at maximal relative humidity 80%.





## MS-3000 and MMS-3000, Magnetic Stirrers

	MS-3000	MMS-3000
Speed control range	0–3,000 rpm	
Stirring volume up to (H <sub>2</sub> O)	5 L	20 L
Working surface material	Stainle	ss steel
SR-1, attachable stand size	_	Ø 8 × 320 mm
Max. length of magnetic stirring element (bar)	50 mm	70 mm
Stirring liquid viscosity	up to 1,170 mPa×s	
Maximum continuous operation time	24 h	
Operation in closed laboratory rooms	at ambient temperature from +4°C to +40°C	
Working plate size	110 × 110 mm Ø 160 mm	
Overall dimensions (W×D×H)	$120 \times 150 \times 65 \text{ mm}$	$185 \times 230 \times 75 \text{ mm}$
Weight	0.8 kg	1.5 kg
Input current/power consumption	12 V, 220 mA / 2.6 W 12 V, 250 mA / 3 W	
External power supply	Input AC 100-240 V, 50/60 Hz; Output DC 12 V	





MMS-3000



#### **ORDERING INFORMATION:**

Cat. number 💢



MS-3000 white BS-010301-AAF BS-010301-ABF MS-3000 blue (on request) MMS-3000 BS-010305-AAF

Optional accessories for MMS-3000:

HTP-1, Holder for temperature probe (see page 89)

BS-010309-FK

# MSH-300 and Intelli-Stirrer MSH-300i, Magnetic Stirrers with hot plate

MSH-300 and Intelli-Stirrer MSH-300i are magnetic stirrers of the new generation. Enclosures of stirrers are made of metal painted with powder enamel chemically resistant to acids and alkali. The stirrers are equipped with a detachable stand for supporting various sensor elements (temperature, pH and others) inside the stirred liquid.

The stirrers are supplied with a cylinder-shaped magnetic stirring bar  $(6 \times 25 \text{ mm})$  for universal use covered with Teflon.

Units are equipped with overheat protection providing an automatic switch-off of the device when overheating for the set temperature difference occurs.

Magnetic stirrers with heating can be used for laboratory operations such as organic synthesis, extraction, analysis of oil products, pH-measurements, dialysis, soil suspending, preparing buffer solutions, etc.

Additional protection disables the heating if the temperature of the plate exceeds the set temperature for 30°C.

Operation temperature range +4°C to +40°C (from cold rooms to incubators) at maximal relative humidity 80%.



DESCRIPTION

**Intelli-Stirrer MSH-300i** is a digital version of magnetic stirrer with heating; it is designed for laboratories with higher requirements. It offers digital setting and control of temperature and rotation speed.

A powerful magnet allows mixing solutions with glycerine viscosity level. Maximum volume of stirred liquid (water) is 20 litres.

An external probe provides direct control of the stirred liquids temperature.

#### **External temperature probe:**

Probe type	thermocouple	
Connection	type K	
The cable is covered with Teflon, mechanically		
strong, elastic and chemically stable against oils,		
acids, aggressive reagents and liquids		
Cable length	1 m	
Operation temperature range	−50°C to +250°C	





## MSH-300 and Intelli-Stirrer MSH-300i, Magnetic Stirrers with hot plate

	MSH-300	Intelli-Stirrer MSH-300i	
Speed control range	250–1,250 rpm	100–1,250 rpm (10 rpm increment)	
Max. stirring volume (H <sub>2</sub> O)	15 L	20 L	
Plate temperature regulation range	+30°C +330°C	+30°C +330°C (1°C increment)	
Temperature control range with external probe	_	20 °C +150°C	
Display	_	LCD	
Temperature uniformity on the plate	±3	3°C	
Working plate heating time till 330°C	15 min	11 min	
Diameter of working plate	160 mm		
Plate material	Aluminium alloy		
SR-1, attachable stand size	Ø 8×320 mm		
Length of magnetic stirring element	10–50 mm	20–70 mm	
Max. stirring liquid viscosity	up to 1,170 mPa·s		
Maximum continuous operation time	24 h	168 h	
Fault indication	Outputs sound signal and turns off the heating	Outputs an error code on display, turns off the heating	
Overall dimensions (W $\times$ D $\times$ H)	190 × 270	× 100 mm	
Weight	2.9 kg	3.2 kg	
Nominal operating voltage	230 V; 50/60 Hz or 120 V; 50/60 Hz		
Power consumption (Stirring)	8.5 W		
Power consumption (Heating)	550 W		

Connecting external probe to the Intelli-Stirrer MSH-300i



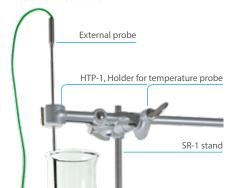
#### Plate heat up time for MSH-300:

from 25°C — 15 min to 330°C

### Plate heat up time for Intelli-Stirrer MSH-300i:

from 25°C 11 min to 330°C

#### **External sensor installation:**



# ORDERING INFORMATION: Cat. number MSH-300 with stand BS-010302-OAA Intelli-Stirrer MSH-300i with stand BS-010309-AAA

Optional accessories:

**External temperature probe** BS-010309-BK

**HTP-1,** holder for temperature probe BS-010309-FK

DESCRIPTION

**1** Rotation:

Speed regulation range

## MM-1000, Overhead Stirrer Multi Mixer

Overhead Stirrer Multi Mixer **MM-1000** is designed for stirring liquids up to 20 litres. Quiet and reliable mixer can provide stable continuous mixing up to seven days. It can realise three types of motion:

- Rotational
- 2 Reciprocal
- 3 Vibration.

**MM-1000** performs separate (mono–) (1; 2; 3), consecutive binary cycles (c) (1–2) × c; (1–3) × c and (2–3) × c and complex tri-cycles (1–2–3) × c.

Speed, angle and time of stirrer rotation are under microprocessor control.

Multi Mixer can be used for stirring solutions up to the "medium viscosity" range (from 1,000 to 10,000 mPa·s). It is an ideal instrument for biotechnology, organic synthesis, analytical laboratories.


The innovative combination of three motion types provides a high level of homogeneity due to consecutive combination of laminar and turbulent flows that cause substances to dissolve faster.

Electrically safe and energy efficient — powered by 12 V external power supply.

40-1,000 rpm

#### **Specifications of movement types:**

speed regulation range	40-1,000 ipiii
Time	0-250 s
2 Reciprocal motion:	
Turning angle	0°-360° (increment 30°)
Time	0-250 s
3 Vibro motion:	
Turning angle	0°-5° (increment 1°)
Timer	0-5 s
Timer sound signal	yes
Stirring volume up to (H₂O)	20 L
Digital time setting	1 min–96 h/non-stop (increment 1 min)
Overall dimensions (W $\times$ D $\times$ H)	140 × 135 × 250 mm
Weight	2.4 kg
Input current/power consumption	12 V, 700 mA / 8.4 W
External power supply Inpu	ut AC 100–240 V 50/60 Hz, Output DC 12 V





Multi mixing



## Accessories for MM-1000

#### **ORDERING INFORMATION:**

Cat. number 💢

MM-1000 without stirrers

BS-010306-AAH

Optional accessories:	Туре	Dimensions	Cat. number
<b>⚠</b> MP-1	Paddle stirrer	$378 \times (70 \times 70) \times 8 \text{ mm}$	BS-010306-AK
<b>B</b> MP-2	Propeller stirrer	2 folding blades (326 $\times$ 55 $\times$ 8 mm)	BS-010306-BK
<b>@</b> MP-3	Propeller stirrer	3 folding blades (325 $\times$ 50 $\times$ 8 mm)	BS-010306-CK
① MA-1	Anchor stirrer	332 × 90 × 8 mm	BS-010306-DK
<b>(3</b> MC-1	Centrifugal stirrer	358 × 60 (110) × 8 mm	BS-010306-EK
<b>●</b> Double clamp	_	For device mounting	BS-010306-LK
<b>G</b> SRB, Support rod and base	_	For device mounting, $285 \times 375 \times 840 \text{ mm}$	BS-010306-KK





## **BIOSAFETY EQUIPMENT:**

## BIOSAFETY AIR, BIOSAFETY SURFACE, WATER PURIFICATION SYSTEMS



UVC/T-M-AR
DNA/RNA UV-cleaner box

UVT-S-AR
DNA/RNA UV-cleaner box



UV Cleaner-Recirculator

## UVR-M and UVR-Mi, UV Cleaner-Recirculators

#### How does UV-Air Flow Cleaner-Recirculator work?

Operation principle is based on a constant, forced air circulation through recirculator's chamber in close vicinity to UV lamps, thus ensuring maximal efficiency of disinfection. The inner mirror surface of the recirculator chamber reflects ultraviolet rays thereby increasing the UV radiation density and enhancing the disinfection effect.

#### What does UV Air Flow Cleaner-Recirculator consist of?

UV Air Flow Cleaner-Recirculator consists of a germicidal UV lamp, a fan unit equipped with dust filters and a control unit confined in a flowthrough chamber.

#### What are the Benefits of UVR-M and UVR-Mi recirculators?

- UV Air Recirculators are ideal for air disinfection in hospitals (especially in outpatient departments, operating rooms, emergency rooms, delivery rooms etc.), kindergartens, research laboratories, veterinary clinics
- Recirculators are effective against common airborne diseases by disinfecting the air and efficiently destroying disease-causing agents (viruses, microorganisms) by UV radiation
- Provide complete protection from UV radiation
- Easy to install, operate and maintain. Very low noise level
- Built-in timer allows controlling the UV lamp operating time (UVR-Mi model)
- · Digital control unit allows tracking overall UV lamp operating time (UVR-Mi model)







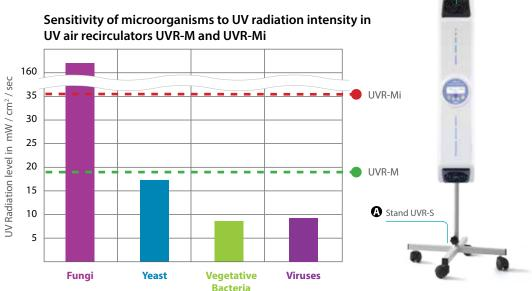


UVR-Mi

### **Recirculator fixation:**

· Convenient fixation on walls (standard)

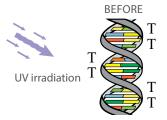
Mounting on a movable stand (optional)



## **UVR-M** and **UVR-Mi**, UV Cleaner–Recirculators

	UVR-M	UVR-Mi
UV radiation source bactericidal UV-C, TUV 25W 1SL/25	1 lamp	2 lamps
UV radiation level	18 mW/cm <sup>2</sup> /s	36 mW/cm <sup>2</sup> /s
Air-flow productivity	21 m³/h	29 m³/h
Full user protection from direct UV light	Y	es
Display	_	LCD
UV lamp operation indicator	Yes	Yes
UV lamp lifetime counter	_	Yes
Timer	_	1 min-24 h/non-stop
Clock and ON/OFFscheduler	_	Yes
Automatic switch ON/OFF	_	Yes
Lamp fault detection	_	Yes
Overall dimensions (W×D×H)	110 × 135 × 660 mm	110 × 135 × 660 mm
Weight	2.7 kg	2.4 kg
Nominal operating voltage	230 V, 50 Hz or 120 V, 60 Hz	230 V, 50 Hz
Power consumption (230/120 V)	125 VA (540 mA)/160 VA (1.3 A)	110 W (0.5 A)

## Operation principle



T — thymine formations



#### ORDERING INFORMATION:

Cat. number 💢 BS-040105-AAA BS-040110-AAA

Optional adapters:

UVR-M

UVR-Mi

UVR-S (stand) BS-040105-AK

UVR-M and UVR-Mi, UV Air Recirculators Test Report. biosan.lv/uvr-test





DNA/RNA UV-cleaner boxes (**UVC/T-AR**, **UVC/T-M-AR**, **UVT-B-AR** and **UVT-S-AR**) are designed for clean operations with DNA samples. They provide protection against contamination.

All models are bench-top type, made of metal framework, glass (or plexiglass) walls and working surface painted with powder enamel or made of stainless steel (See the specifications table on page 98).

UV-cleaner boxes are equipped with an open UV lamp installed in the upper hood. UV-radiation from the open lamps disinfects the working area inactivating DNA/RNA fragments during 15–30 min of exposure. A digital timer controls the duration of the direct UV irradiation. A daylight lamp provides proper illumination of the working surface.

UV-cleaner box is equipped with a flow-type bactericidal **UV** cleaner-recirculator **AR**, which provides constant decontamination inside the box during operation. They are recommended for operations with DNA/RNA amplicons.

UV cleaner-recirculator AR consists of a UV lamp, a fan and dust filters organized in a special body to protect a user working with a UV-cleaner box against UV light. Recirculator increases the maximum density of UV light, making it sufficiently effective for DNA/RNA inactivation. The UV-recirculator processes 100 UV-cleaner box volumes per hour, creating permanent aseptic operation conditions inside the UV-cleaner box.



Development and evaluation of DNA amplicon quantification video is available on the website

#### **Advantages of Biosan UV-cleaner boxes:**

- · Ozone free high-density UV decontamination
- · Long living UV lamps (9,000 hours average)
- Automatic switching off of UV-lamps when the protective screen is opened
- Bactericidal flow-type recirculator providing permanent decontamination inside UV-cleaner box during operation
- · Shockproof glass walls
- · Low noise, low energy consumption
- · Tables for installation of UV-cleaner boxes
- UV-cleaner boxes with the bactericidal
   UV cleaner-recirculator AR is the patented Biosan solution



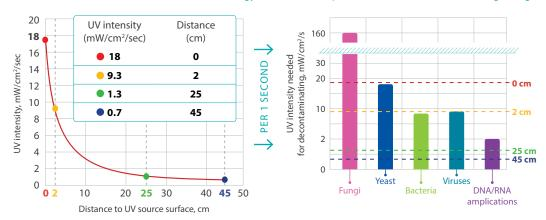








#### Germicidal, shortwave (254 nm) ultraviolet energy is used for complete destruction of various biological agents



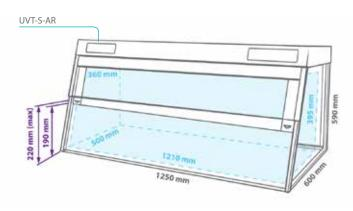
#### Average dosage for different surfaces

Surface	Dosage after 15 min	Dosage after 30 min
Working surface (40–50 cm)	570-680 mW/cm <sup>2</sup>	1140-1360 mW/cm <sup>2</sup>
Side walls (10–50 cm)	570-2500 mW/cm <sup>2</sup>	1140-5000 mW/cm <sup>2</sup>
Front window (10–50 cm)	570-2500 mW/cm <sup>2</sup>	1140-5000 mW/cm <sup>2</sup>

ORDERING INFORMATION:	Cat. number
UVC/T-AR with inlet	BS-040102-AAA
UVT-B-AR with internal socket and inlet	BS-040109-A06
UVC/T-M-AR with internal socket and inlet	BS-040104-A06
UVT-S-AR with internal sockets and inlet	BS-040107-AAA



Model	<b>UVT-S-AR</b> (double size)
Wall materials	Rear: stainless steel. Sides and front: glass (EUROGLASS,Germany)
Working surface material	Stainless steel
Open UV-lamp	2×30 W built-in bactericidal UV-C, TUV 30W 1SL/25
Recirculator UV radiation level	18 mW/cm <sup>2</sup> /s
Radiation type	UV ( $\lambda$ = 253.7 nm), ozone-free
Digital time setting of direct UV exposure	1 min-24 h/non-stop (increment 1 min)
UV–recirculator	1×30W (efficiency >99% per 1 h)
Daylight lamp (for working area illumination)	1×TLD-30W
Thickness of side panels	4 mm
Thickness of upper front panel	8 mm
Thickness of the front protective screen	5 mm
Optical transmission	95%
UV protection	>96% UV-protection film, type 4 mil, clear
Working area dimensions	1,210 × 500 mm
Opening size (W×H, fully raised protective screen)	1,185 × 190 mm
Safety features	Automatic open UV-lamp switching off when screen is open
Power outlets inside the unit (230/120 V)	3 built-in sockets max. 1000 W/600 W, Inlet for power cords
Nominal operating voltage	100-240 V, 50/60 Hz
Power consumption	135 W
Overall dimensions(W×D×H)	1250 × 600 × 590 mm
Weight (net/gross)	58/68,5 kg
Optional table	<b>T-4L</b> (W×D×H: 1290×600×770 mm)

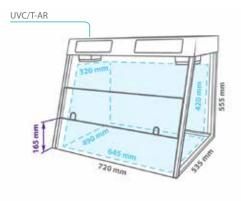


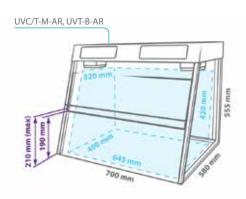






<b>UVC/T-AR</b> (compact)	<b>UVC/T-M-AR</b> (compact)	<b>UVT-B-AR</b> (compact)	
Plexiglass: Polymethyl methacrylate (ALTUGLAS EX)	Rear: stainless steel. Sides and front: glass (EUROGLASS, Germany)	Rear: stainless steel. Sides: steel with chemical resistant powder coating. Front: glass (EUROGLASS,Germany)	
Steel with chemical resistant powder coating	Stainless steel		
1×2	25 W built-in bactericidal UV-C, TUV 25W 1S	L/25	
	18 mW/cm <sup>2</sup> /s		
	UV ( $\lambda = 253.7$ nm), ozone-free		
1 min–24 h/non-stop (increment 1 min)			
	1×25W (efficiency >99% per 1 h)		
	1×TLD-15W		
4 mm	4 mm	2 mm	
	8 mm		
8 mm	4 mm	4 mm	
92%	95	5%	
>99.90% Polymethyl methacrylate ALTUGLAS EX	>96% UV-protection film, type 4 mil, clear		
	645 × 490 mm		
645 × 165 mm	645 × 165 mm 630 × 190 mm		
Automatic open UV-lamp switching off when screen is open			
Inlet for power cords	Inlet for power cords Inlet for power cords and 1 built-in socket, max. 1,000 W/600 W		
100–240 V, 50/60 Hz			
	67 W		
720 × 535 × 555 mm	700 × 580	× 555 mm	
23/33 kg	28,8/39 kg 31,2/42 kg		
<b>T-4</b> (W×D×H: 800×600×745 mm)			






## P-5, F-1, Shelves for DNA/RNA UV-cleaner boxes

Two types of shelves have been developed for DNA/ RNA UV-cleaner boxes to increase the effective area of the box: P-5 — shelf-holder for five pipettes and F-1

On the F-1 shelf, you can place laboratory glassware, reagents and other items that are convenient to keep in close proximity.

<b>A</b> P-5, shelf for pipettes:	
Dimension (W×D)	$230 \times 140 \text{ mm}$
Capacity	5 pipettes
<b>B</b> F-1, shelf:	
Dimension (W×D)	$400 \times 140 \text{ mm}$
A B	





### ☐ ORDERING INFORMATION:

Cat. number

P-5, shelf for pipettes

BS-040104-DK

F-1, shelf

BS-040104-CK

## PDS-250 and PDS-10L, DNA/RNA decontamination solution

Contamination is especially problematic in the highly sensitive PCR technique. Originating from aerosolized fragments, contaminant DNA can lead to cross-contamination, thus resulting in inaccurate data and, as a result, misinterpreted analysis.

PDS is a ready-to-use solution for eliminating DNA and RNA from the surface prior PCR reaction preparation. DNA/RNA is removed within seconds after use. The solution contains a non-alkaline and non-carcinogenic agent. PDS is intended for use at PCR cabinets and laminars (e.g. UVT-S-AR), lab devices — BioMagPure 12, TS-100, pipettors — Assist series pipettes, etc.

**PDS** is effective against amplicon, plasmid, or genomic DNA and RNA from most surfaces except light or nonferrous metals (e.g. aluminium, copper, lead, nickel, tin, titanium, zinc etc.).

The use of PDS both before and after PCR analysis is fast, easy and ideal to maintain a clean work area, thereby saving time and expenses.

PDS is heat resistant and stable for several years.

The decontamination solution is also available in 10 l containers — PDS-10L.





ORDERING INFORMATION:

Cat. number

PDS-250, DNA/RNA decontamination solution, spray 250 ml

BS-040107-DK

PDS-10L, DNA/RNA decontamination solution, 10 l

## **Laboratory furniture**







ORDERING INFORMATION:	Cat. number
<b>T-4</b> , table	BS-040101-BK
<b>T-4L</b> , table	BS-040107-BK
<b>LF-1</b> , laboratory chest of drawers	BS-050101-BK

Ä

Modular design of laboratory furniture provides flexibility and ease of use.

<b>A T-4</b> , table for — UVC/T-AR, UVC/T-M-AR, UVT-B-AR		
Maximum load	50 kg	
Drawers	1	
Mobility	Wheels with brakes	
Material	Laminated particle board	
Overall dimensions (W×D×H)	800 × 600 × 745 mm	
Weight	23 kg	

<b>B</b> T-4L, table for — UVT-S-AR	
Maximum load	75 kg
Drawers	1
Mobility	Wheels with brakes
Material	Laminated particle board
Overall dimensions (W×D×H)	1290 × 600 × 770 mm
Weight	36 kg

<b>© LF-1</b> , laboratory chest of drawers		
Drawers	5	
Mobility	Wheels with brakes	
Material	Laminated particle board	
Overall dimensions (W×D×H)	300 × 450 × 705 mm	
Weight	28 kg	

UVT-S-AR on T-4L table with two LF-1 laboratory chests



## Ultrapure water systems: Labaqua series

Labaqua ultrapure systems are multi-purpose water purification systems. The Labaqua systems produce ultrapure and pure water directly from tap water.

Ultrapure (Grade 1) water is dispensed through the point-of-use filter on the front panel. Pure (Grade 2) water is dispensed directly from the storage tank.

Labaqua ultrapure water can be used for the most demanding applications, including, but not limited to: Inorganic trace analysis, Liquid chromatography, Cell culture, Molecular biology.

With resistivity of 18.2 Mega — Ohm  $\times$  cm (0.055  $\mu$ S/cm), ultrapure water produced by a Labaqua system exceeds requirements of all relevant standards (ISO 3696 Grade 1, ASTM Type I, CLSI Type I). Purified water is collected in a storage tank. An integrated recirculation system ensures consistent quality of water and reduces total organic carbon (TOC) to very low levels: <5ppb.

Pure water produced by the Labaqua systems complies with ISO 3696 Grade 2 water requirements and can be used for labware washing, wet chemistry methods, flame spectrophotometers, etc.

All cartridges and filters are easily accessible, and no tools are required to replace them. The Labaqua system can be installed on a laboratory bench or mounted on a wall.

#### **FEATURES:**

- **Volumetric dispense** enables the user to set accurate dispensing volume for each dispense cycle. The dispense volume can be set either from the keyboard or by using the "teaching" mode.
- Water quality embedded recirculation loop ensures stable premium water quality and enables practical elimination of Total Organic Carbon (TOC).
- Low running costs performance of the deionization and polishing modules is constantly monitored. Monitoring algorithm enables cutting running costs, as replacement of the modules is requested only when service life is close to the end
- Total organic carbon (TOC) monitor organic contaminants may not affect the conductivity of water, so conductivity sensors cannot be used for TOC monitoring. Therefore, a special TOC monitoring module is needed to measure TOC level
- Color graphic LCD display system component status is reflected on the display in an intuitive colour pattern (Green/ Yellow/Red).
- System flowchart shows all component status and water quality parameters at a glance.





### The Labaqua systems include:

- · Boost pump
- · Pre-filter set
- · Reverse osmosis module
- Deionization module
- · Final stage polishing module
- 30 L storage tank with an integrated Grade 2 dispensing valve
- · Recirculation system

### Model specific modules:

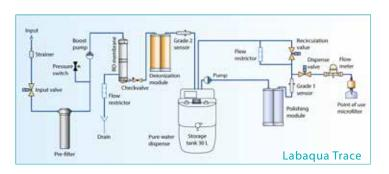
- Labaqua Trace Point-of-use microfilter
- Labaqua HPLC Point-of-use microfilter, TOC monitor
- Labaqua Bio Point-of-use ultrafilter, UV sterilization module, TOC monitor

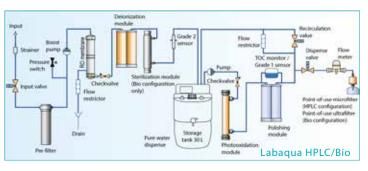
## Ultrapure water systems: Labaqua series

Purified water specifications	Labaqua Trace	Labaqua HPLC	Labaqua Bio
Ultrapure (Grade 1) water resistivity		18.2 M $\Omega$ × cm	
Ultrapure (Grade 1) water conductivity	0.055 μS/cm		
Pure (Grade 2) water resistivity	>10 MΩ × cm		
Pure (Grade 2) water conductivity	<0.1 μS/cm		
TOC	<30 ppb <5 ppb		
RNase	_	<del>_</del>	<0.01 ng/ml
DNase	_		<4 pg/ml
Bacteria	<1 CFU/ml <0.01 C		<0.01 CFU/ml
Endotoxins	<0.15 EU/ml <0.001 EU/ml		<0.001 EU/ml
Particles >0.22 μm	<1/ml		
Deionization module life (standard module)	1 m³		
Dimensions (W×D×H)	320 × 560 × 620 mm		
Storage tank	30		
Feed water pressure	0.8–4 bar		
Feed water conductivity	<1,300 μS/cm		
Weight	24 kg	25 kg	26 kg
Nominal operating voltage	230 V, 50/60 Hz		
Power consumption	130 W		

	Application	Labaqua Trace	Labaqua HPLC	Labaqua Bio
	Glassware rinsing	+	+	+
	Laboratory washers	+	+	+
	Autoclaves	+	+	+
General laboratory applications	Electrochemistry	+	+	+
	Wet chemistry	+	+	+
	Spectrophotometry	+	+	+
	Buffer and media preparation	+	+	+
	Reagent preparation	+	+	+
	Flame atomic absorption spectrophotometry	+	+	+
Inorganic	Graphite atomizer atomic absorption spectrophotometry	+	+	+
analysis	Plasma mass-spectrometry (ICPMS)	+	+	+
methods	Plasma spectrophotometry (ICPOES)	+	+	+
	Ion chromatography	+	+	+
Organic	Liquid chromatography (HPLC/ UHPLC)		+	+
analysis	Gas chromatography		+	+
methodes	Total organic carbon measurements		+	+
Malazula	Flow cytometry			+
Molecular Biology	Cell and tissue culture			+
biology	Molecular biology			+

## Ultrapure water systems: Labaqua series









Cat. number

### $\dot{\Box}$

### ORDERING INFORMATION

Labaqua Trace include 30 l tank, power cord	BS-070105-A02
Labaqua HPLC include 30 l tank, power cord	BS-070104-A02
Labaqua Bio include 30 I tank, power cord	BS-070106-A02
Water purification system sets including different storage tanks are available	please inquire
Optional accessories:	
External pre-filter set (polyphosphate/carbon/1 µm) with manometer	BS-070104-LK
External pre-filter set (carbon/1µm) with manometer	BS-070104-KK
Storage tank "Comfort" with base, tap and multipoint level switch, 60 l	BS-070102-SK
Storage tank "Comfort" with base, tap and multipoint level switch, 100 l	BS-070102-FK
Universal remote dispenser set with 3 m supply hose and water distribution module	BS-070104-JK
External input pressure reducer	10175
Replacement parts	
Internal prefilter set	BS-070104-AK
Deionization module	BS-070104-IK
Polishing module	BS-070104-BK
RO membrane	BS-070104-NK
Point-of-use microfilter – 0.22 μm non sterile	BS-070104-EK
Point-of-use microfilter – 0.22 µm sterile	BS-070104-FK
Point-of-use ultrafilter	BS-070104-GK
UV bulb 254 nm	BS-070104-RK
UV bulb 185 nm	BS-070104-DK
0.22 µm air vent filter for the storage tank	BS-070102-AK
Air filter for storage tank	BS-070104-PK
Filter set for BS-070104-LK (Polyphosphate, Carbon/PP, PP 1 $\mu$ m )	410223
Filter set for BS-070104-KK (Carbon/PP, PP 1μm )	410222

# DENSITOMETERS, PHOTOMETER





Photometer

## **DEN-1** and **DEN-1B**, McFarland Densitometers

Densitometers **DEN-1** and **DEN-1B** are designed for measurement of cell suspension's turbidity in the range:

0.0-6.0 McFarland units  $(0-180 \times 10^7 \text{ cells/ml})$ :

Densitometers provide the opportunity to measure solution turbidity in a wider range (up to 15.0 McFarland units), however, it is necessary to remember that, in this case, the standard deviation values increase.

A densitometer is used for measurement of cell concentration (bacterial, yeast cells) during the fermentation process, determination of microorganism sensitivity to antibiotics, microorganism identification using various test-systems, for measurement of absorption at the definite wavelength, as well as for quantitative estimation of the colour solution concentration, absorbing green light.

The operation principle is based on the measurement of optical density with digital presentation of results in McFarland units. The unit is calibrated at the factory (for operation with 16 mm diameter glass tubes) and keeps calibration without power supply. However, if necessary, it is possible to calibrate the unit by 2–6 points in 0.0–6.0 McFarland unit range. Both commercial standards offered by Biosan and the cell suspensions prepared in a laboratory can be used for calibration.

## Following polymer microparticles calibration kits and glass tubes are available on request:

- **CKG16** for glass tubes with diameter 16 mm, set of 0.5; 1.0; 2.0; 3.0; 4.0 McFarland Turbidity Standards (latex particles)
- Calibration kit for glass tubes with diameter 18 mm, set of 0.5; 1.0; 2.0; 3.0; 4.0; 5.0 McFarland Turbidity Standards (BaSO4)
- Calibration kit for glass tubes with diameter 12 mm, set of 0.0 (blank); 0.5; 2.0; 3.0 McFarland Turbidity Standards (latex particles)
- Glass sample tubes without lid (diameter 16 mm, height 100 mm), which are suitable for working with DEN-1, DEN-1B factory calibration

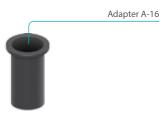
Up to date information on calibration kits can be found on the website: <a href="www.biosan.lv">www.biosan.lv</a>

#### Two versions of the product are available:

- 1. **DEN-1** powered from external energy supply;
- DEN-1B powered both from external energy supply and batteries (AA).







DEN-1B rear side with calibration controls



## **DEN-1** and **DEN-1B**, McFarland Densitometers

	DEN-1	DEN-1B	
Light source	LED		
Wavelength	$\lambda = 565 \pm 15 \text{ nm}$		
Measurement range	0.00–15.00 McF		
Display resolution	0.01 McF		
Accuracy	(0.0-6.0 McF) ±3%		
Measurement time	1 s		
Sample volume	not less than 2 ml		
Tube external diameter	18 mm (without adapter) 16 mm (using included <b>A-16</b> adapter) 12 mm (using optional <b>A-12</b> adapter)		
Possibility to restore factory calibration	n settings		
Display	LCD		
Overall dimensions (W $\times$ D $\times$ H)	165×115×75 mm		
Weight	0.7 kg		
Independent power supply	_	3×AA batteries	
Input current/power consumption	12 V, 7 mA/0.1 W		
External power supply	Input AC 100–240 V, 50/60 Hz, Output DC 12 V		
Standard set	Adapter A-16	Adapter A-16	

External power supply



Standard set

Application of **DEN-1** for determining microbial cells concentration of supernatant in tubes during centrifugation. Turbidity is determined in McFarland units.



External power supply and

3×AA batteries

DEN-1B

ORDERING INFORMATION:	Cat. number
DEN-1 with A-16 adapter	BS-050102-AAF
DEN-1B with A-16 adapter	BS-050104-AAF
Optional accessories:	
A-12 adapter for 12 mm tubes	BS-050102-IK
<b>CKG16</b> for glass tubes with diameter 16 mm, set of 0.5; 1.0; 2.0; 3.0; 4.0 McF	BS-050102-BK
Calibration kit for glass tubes with diameter 18 mm, set of 0.5; 1.0; 2.0; 3.0; 4.0; 5.0 McF	70900
Calibration kit for glass tubes with diameter 12 mm, set of 0.0; 0.5; 2.0; 3.0 McF	21255
<b>Glass sample tubes</b> 16 mm diameter without lid ( $16 \times 100 \times 0.8$ mm), 78 pcs. Fits DEN-1, DEN-1B factory calibrated	BS-050102-LK

DESCRIPTION

supply

## **DEN-600, DEN-600m** Photometers **NEW**

**DEN-600/DEN-600m** is a compact, portable, rechargeable battery-powered photometer. It comprises of 600 nm wavelength optical system, which enables to apply —

- 1. OD<sub>600</sub> method estimates the total number of cells.
- 2. McFarland (McF) turbidity measurement method.
- Bradford protein assay method for protein concentration measurement.
- Other methods that can be adjusted or optimized using 600 nm wavelength.

The device serves as an inexpensive alternative to a spectrophotometer commonly used for these applications. Because **DEN-600/DEN-600m** is battery powered and compact, it can be comfortably located in a biosafety cabinet, anaerobic chamber or quickly moved to another lab room. Additionally, the vessel holding mechanism allows accommodating round bottom, conical vials or falcon tubes, therefore enabling to measure the absorbance (Abs) and turbidity in Abs, OD and McFarland units.

USB connectivity and DEN software allow for data transfer, data processing and calculation, software calibration for Bradford protein assay method or a custom calibration for a specifically

Light source	LED
Photodetector	Silicone photodiode
Measurement wavelength	(λ) 600 nm ±10 nm
Vessel type	Cuvettes, round bottom tubes, falcon tubes
Battery type	LiPo
PC system requirements:	Intel/AMD Processor, 1 GB RAM, Windows Vista/7/8/10/11, USB
Dimensions (W×D×H)	120 × 145 × 65 mm
Weight	0.5 kg
External power	Input AC 100-240 V 50/60 Hz,

Measurement modes	Absorbance	McFarland
Measurement range	0-3.0 Abs	0-16.00 McF
Resolution	0.001 Abs	0.01 McF
Accuracy	±0.006 @ 1 Abs	±0.1 @ 0–8 McF
Repeatability	±0.003 @ 1 Abs	±0.05 @ 0-8 McF








#### **COMMON APPLICATIONS:**

- Cell concentration measurement
- · Cell growth data estimation
- · Log phase estimation for microbial cells induction
- · Competent cell preparation
- · Bradford protein assay method
- · Antibiotic susceptibility testing
- · Inhibitory tests





#### ORDERING INFORMATION

**DEN-600** 

Cat. number

DEN-600m IVD version
Optional accessories:

Verification set for Abs. Certified reference material, neutral density glass filter set of 4 Abs
calibration points - 0.3532, 1.0512, 2.0425, 2.927 (the values may vary slightly from batch to batch)

CKG16 for glass tubes with diameter 16 mm, set of 0.5; 1.0; 2.0; 3.0; 4.0 McF

Glass sample tubes 16 mm diameter without lid (16 × 100 × 0.8 mm), 78 pcs.

BS-050102-BK

Calibration kit for glass tubes with diameter 12 mm, set of 0.0; 0.5; 2.0; 3.0 McF

21255

Output DC 12 V

# ASPIRATORS, PIPETTES



DESCRIPTION

## FTA-2i, Aspirator with Trap Flask

Aspirator with trap flask **FTA-2i** is designed for aspiration or removal of alcohol, buffer and liquid from reaction vessels (e.g. during DNA/RNA purification or other macromolecule reprecipitation techniques).

The device can be applied for routine operations of cells washing from culture medium and resuspension in a buffer. Aspirator operation principle is based on creating negative pressure in trapping flask using built-in microcompressor. The collecting tip is connected with polyethylene tube to the trapping flask. Liquid is removed from the reaction vessel when the collecting tip is in contact with the solution. A tube holder-organizer is conveniently located at **FTA-2i** right-hand side; it accommodates two 1.5–2 ml tube slots (e.g. for hydrochloric acid solution and distillate) necessary for collecting tip washing and storing, so that a tip can be re-used.

**FTA-2i** is equipped with a level sensor that detects excess liquid with consequential prevention of the overflow by automatically switching off the pump with a sounding alarm indication.

The devices come, as standard, with a vacuum regulation control knob that allows to select a preferable aspiration speed smoothly.

Additionally, a hand operator can be purchased for a more comfortable usability of the new accessories. The autoclavable hand operator features a pressure-sensitive button that can control the aspiration speed.

#### **Common applications:**

Removal and disposal of liquid from various reaction vessels

Aspiration speed	up to 10 l/min (air)	
Vacuum regulation	-200 to -800 mbar (adjustable)	
Trap flask	2 l, polypropylene (autoclavable)	
Liquid level sensor typ	e Invasive	
Timer sound signal	yes	
Overflow protection	Motor stops, light and sound signal	
Filtration: Hydrophobic microbiologic filter 2200/02 eliminates risk of contamination from the trap flask by bacteria, viruses and infected particles		
Filter pore diameter	0.027 micron	
Input current/power	12 V, 1 A/10.8 W	

consumption External power supply Input AC 100–240V 50/60 Hz; Output DC 12 V Dimensions (W $\times$ D $\times$ H) 185  $\times$  290  $\times$  390 mm Weight\* 1.85 kg



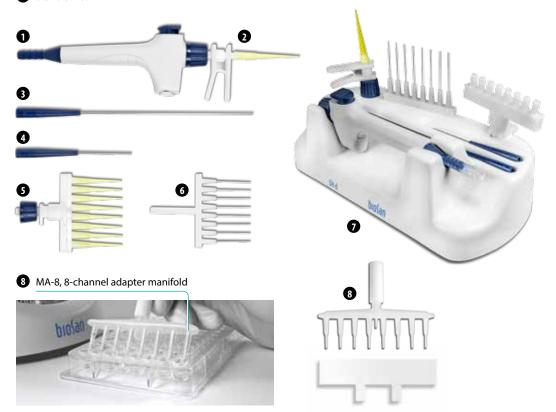
<sup>\* —</sup> Accurate within ±10%.

## FTA-2i, Aspirator with Trap Flask

#### **Optional accessories:**

HAS-1, hand operator set

- 1 Handheld vacuum controller;
- 2 1-channel adapter (with ejector) for 200 μL tips;
- 3 1-channel adapter with 125 mm stainless steel pin;
- 4 1-channel adapter with 40 mm stainless steel pin;
- **3** 8-channel adapter (with ejector) for 200 μL tips;
- 6 8-channel adapter with 35 mm stainless steel pin;
- **7** Stand SH-6.



ORDERING INFORMATION:	Cat. number	1
<b>FTA-2i</b> , with 2l trap flask, universal adapter $MA-U$ (for 200/1000 $\mu L$ single use tips)	BS-040120-A02	
Optional accessories:		
HAS-1, hand operator set	BS-040118-PK	
MA-8, 8-channel adapter manifol	BS-040108-BK	
Extended tubing 2 m long, with fittings and MA-U adapter	BS-040120-DK	
Replacement parts:		
Suction microbiologic hydrophobic filter	BS-040120-S10	
<b>MA-U</b> , universal adapter for 200/1000 $\mu$ L single use tips	BS-040118-AK	

DESCRIPTION

supply

## FTA-1, Aspirator with Trap Flask

Aspirator with trap flask **FTA-1** is designed for aspiration/ removal of alcohol/buffer remaining quantities from microtest tube walls during DNA, RNA purification and other macromolecule reprecipitation techniques.

The device can also be used for routine operations of cells washing from culture medium and resuspension in a buffer. Aspirator operation principle is based on creating negative pressure in trapping flask using built-in microcompressor. The collecting tip is connected with polyethylene tube to the trapping flask. Liquid is removed from the microtest tube when the collecting tip touches the solution surface. A tube holder-organizer is conveniently located at **FTA-1** right-hand side; it accommodates two tubes (e.g. for hydrochloric acid solution and distillate) necessary for collecting tip washing and storing, so that a tip can be reused.

● Suction microbiological hydrophobic filter type 2200/02: Suction microbiologic filter eliminates the risk of contamination with bacteria, viruses and infected particle from patient to suction pump or central vacuum distribution. Suction microbiological filter is hydrophobic with very high bacterial blocking efficiencies, up to 99.99999% particles bigger than 0.027 µm (which is smaller than Hepatitis A, B and C).

Vacuum	–500 mbar
Trap flask volume	11
Dimensions with trap flask (W $\times$ D $\times$ H)	$160 \times 210 \times 340 \text{ mm}$
Weight with trap flask	1.7 kg
Input current/power consu	mption 12 V, 300 mA / 3.6 W
External power	Input AC 100-240 V: 50/60 Hz:





Cat. number

Output DC 12 V

FTA-1 with 11 trap flask

BS-040108-AAG

Optional accessories:

**MA-8** BS-040108-BK

Replacement parts:

Suction microbiologic hydrophobic filter BS-040108-S25









## **Assist,** pipette series





The Assist series pipettes are single, 8 or 12 channel variable volume pipettes designed to measure and transfer volumes.

Single-channel pipettes are produced in ten ranges of volumes from 0.1  $\mu$ l to 10,000  $\mu$ l depending on the model.

Multichannel pipettes are produced in four ranges of volumes:  $0.5{\text -}10~\mu l$ ,  $5{\text -}50~\mu l$ ,  $20{\text -}200~\mu l$ ,  $50{\text -}300~\mu l$ .

The pipettes are equipped with an analogue counter which shows the pipetting volume. The volume setting is done by turning the pipetting pushbutton knob or the black adjustment knob in the right direction. The volume range is shown on the pipetting pushbutton.

Common pipettes usage depending on the volume		
AP2, AP10, AP8-10, AP12-10	Measurement and transfer of micro- volumes, DNA sequencing and enzyme- assay applications.	
AP20, AP50, AP100, AP200, AP250, AP1000, AP8-50, AP12-50, AP8-200, AP12-10, AP8-300, AP12-300	Measurement and transfer of general aqueous solution, acids and bases.	
AP5000, AP10000	Measurement and transfer of large volumes.	

Pipette:	Volume (μl)	Colour code	Fit to tips	Cat. number
Single chan	inel:			
AP2	0.1-2.0		10 µl	BS-010501
AP10	0.5–10.0		ιο μι	BS-010502
AP20	2–20			BS-010503
AP50	5–50		200	BS-010504
AP100	10–100		200 µl	BS-010505
AP200	20–200			BS-010506
AP250	50–250		300 μl	BS-010507
AP1000	100-1,000		1,000 μΙ	BS-010508
AP5000	500-5,000	0	5,000 μl	BS-010509
AP10000	1,000-10,000	0	10,000 μΙ	BS-010510
Multichannel:				
AP8-10 AP12-10	0.5–10	_	10 μΙ	BS-010511 BS-010512
AP8-50 AP12-50	5–50	_	200l	BS-010513 BS-010514
AP8-200 AP12-200	20–200	_	200 μΙ	BS-010515 BS-010516
AP8-300 AP12-300	50–300	_	300 μl	BS-010517 BS-010518
Sets:				
	AP10, AP20, AP200, AP1000, 4 position stand, demo tips			BS-010519
	AP10, AP100, AP1000, AP5000, 4 position stand, demo tips			BS-010520

## Assist, pipette series

#### **Features:**

- · Contoured shape of the handle and light weight;
- Proven accuracy and precision;
- · UV resistant & fully autoclavable;
- 5 & 10 ml shaft protected by filter;
- · Available in 8 and 12-channel version;
- · Colour coded for easy volume identification;
- The adjustable ejector height system to accommodate virtually all brands of tips;
- Dual volume setting using the pushbutton or the thumbwheel;
- · Soft spring system for smooth, effortless pipetting.











#### Ä

#### ORDERING INFORMATION:

Pipette stands:	Cat. number
Carousel stand (rotating) for 6 pipettes	BS-010522
Multiple stand (fixed) for 8 pipettes	BS-010523
3 1-position stand	BS-010524
4-position stand	BS-010525

#### **Pipette tips features:**

- The tip is made of imported high-quality medical grade polypropylene, and the filter element is made of ultra-high molecular weight polyethylene, which has good hydrophobicity.
- The filter element effectively protects the pipette from the sample to ensure the safety of sample aspiration.
- The filter element can reduce the hazard of the gas residue in the tip body to the operator during the pipetting process and improve the repeatability of the experiment.
- No inner surface coating, will not pollute the sample
- · Have precise tick marks
- DNase, RNase and Pyrogen free
- · Can be autoclaved
- Suitable for conventional pipettes such as Biosan (Assist series) Eppendorf and Gilson.
- Provided in sterile racks.





#### ORDERING INFORMATION:

ONDERING INFORMATION.					
Pipette tips:	Size (Hר)	Packaging	Color	Compatibility	Cat. number
10 μl Filtered/racks	32 × 0.4 mm	96 tips/rack	Natural	Universal	BHZ01R1W-FS
200 μl Filtered/racks	59 × 0.5 mm	96 tips/rack	Natural	Universal	BHZ03R1W-FS
3 1000 μl Filtered/racks	86 × 0.8 mm	96 tips/rack	Natural	Universal	BHZ05R1W-FS



#### Charging stand



## Assistboy, pipette controller

**Assistboy** pipette controller is a device intended for pipetting liquids with the use of measuring pipettes. It can work with all types of glass or plastic serological pipettes in the volume range from 0.5 ml to 100 ml.

Controller is equipped with an exchangeable filter membrane which protects shaft mechanism from aggressive liquid fumes.

Two dispense modes permit selection of dispensing intensity depending on the user's needs. The selected setting of the pipette controller mode is shown on display.

#### Safe and efficient work

- Protected by a PTFE filter blocking any liquid from entering the unit
- Autoclavable filter, the pipette holder and the nosepiece
- · UV resistant body for safe sterilization
- Powerful, environmentally friendly 3 Ni-MH batteries enable many hours of continuous work
- · LCD display showing battery charge level

#### Speed and working mode adjustment

- Function buttons for SPEED and working MODE control in a reach of a thumb
- Additional speed adjustment by the pressure applied to the trigger buttons

#### **Working comfort**

- Suitable for glass & plastic volumetric pipettes 0.5–100 ml
- Ergonomically shaped handle
- · Well located function buttons
- · Convenient charging stand

ORDERING INFORMATION:

Cat. number



 $\textbf{Assistboy} \ with \ charging \ stand$ 

BS-010521







## **BIOPROCESSING:**

## CO<sub>2</sub> INCUBATOR, SHAKER-INCUBATORS, PERSONAL BIOREACTORS



**S-Bt Smart Biotherm** 

Compact CO2 Incubator

ES-20/80

Shaker-Incubator



RTS-1 and RTS-1C

Personal Bioreactors









USB connection



Users articles: biosan.lv/report

	RTS-1	RTS-1C
E.coli BL21 Factory calibration measurement range, in OD <sub>850</sub> : at 10–20 ml volume at 20–30 ml volume		OD‱ equivalent) OD‱ equivalent)
Factory calibration measurement precision	±0.3 0	OD <sub>850</sub>
Mass transfer coefficient $k_L a \ (h^{-1})$	Up to 350 ±2	.6 h <sup>-1</sup> at 5 ml
Measurement Wavelength (λ)	850 ±1	15 nm
Light source	LE	D
Real time measurement	1–60	min
Temperature setting range	+25°C +70°C (increment 0.1°C)	+4°C +70°C (increment 0.1°C)
Bottom control range point	5°C above ambient	15°C below ambient
Top control range point	70	°C
Stability	±0.℃	
Sample temperature accuracy: 20–45°C <20°C >45°C	± ± ±	2
Sample temperature heating/cooling rate	0.7°C/min	
Sample volume	10–30 ml	
Speed control range	50–2,000 rpm (in	crement 10 rpm)
Speed control precision	±15 rpm	
Reverse-Spin Time	1–60 s (increment 1 s)	
Display	LCD	
Minimum PC requirements	Intel/AMD Processor, 1 GB RAM, Windows Vista/7/8/8.1/10, 2.0 USB port	
Optimal PC requirements	Intel/AMD Processor, 3 GB RAM, Windows 7/8/8.1/10, 2.0 USB port	
Overall dimensions (W×D×H)	130 × 212 × 200 mm	
Weight	1.7 kg	2.2 kg
Input current/power consumption	12 V DC, 3.3 A/40 W	12 V DC, 5 A/60 W
External power supply	Input AC 100–240 V 50/	/60 Hz; Output DC 12 V

<sup>\* —</sup> Highest  $k_L a$  ( $h^{-1}$ ) is achieved at 5 ml working volume which is optimal for aerobic cultivation

<sup>\*\* —</sup> Conversion coefficients from OD  $_{850}$  to OD  $_{600}$  vary between strains and phases of growth



Reverse-Spin® Technology — Innovative Principle of Microbial Cultivation on web page <a href="mailto:biosan.lv/rts-tech">biosan.lv/rts-tech</a>



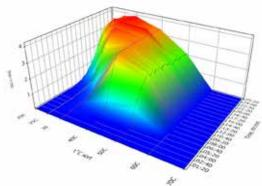


Figure 1.3D graph of *E.coli BL21* growth kinetics showing the effect of different temperatures in 7 parallel RTS bioreactors.

#### **TYPICAL APPLICATIONS**

- · Fermentation real-time growth kinetics
- · Clone candidate screening
- · Protein expression
- Temperature stress and fluctuation experiments
- Media screening and optimization
- · Growth characterization
- · Inhibition and toxicity tests
- Strain quality control

RTS-1 and RTS-1C are personal bioreactors that utilize patented Reverse-Spin® technology that applies non-invasive, mechanically driven, low energy consumption, innovative type of agitation where cell suspension is mixed by the single-use falcon bioreactor tube rotation around its axis with a change of direction of rotation motion resulting in highly efficient mixing and oxygenation for aerobic cultivation. Combined with a near-infrared optical system, it is possible to register cell growth kinetics non-invasively in real-time.

#### **FEATURES**

- Reverse-Spin® mixing principle in 50 ml falcon tubes allows to achieve high k<sub>L</sub>a (h<sup>-1</sup>) up to 450, which is essential for efficient aerobic cultivation;
- Individually controlled bioreactor accelerates optimization process;
- Possibility to cultivate microaerophilic and obligate anaerobic microorganisms (not strict anaerobic conditions):
- Reverse-Spin® mixing principle enables non-invasive biomass measurement in real-time;
- Near-infrared optical system makes it possible to register cell growth kinetics;
- Free of charge software for storage, demonstration and analysis of data in real-time;
- Compact design with a low profile and small footprint for personal application;
- · Temperature control for bioprocess applications;
- Active cooling for rapid temperature control, e.g. for temperature fluctuation experiments;
- · Task profiling for process automatization;
- Cloud data storage possibility to remotely monitor the process of cultivation while at home or using a mobile phone.

#### SOFTWARE FEATURES

- · Real-Time cell growth logging;
- 3D graphical representation of OD or growth rate over time over unit;
- · Pause option;
- · Save/Load option;
- · Report option: PDF and Excel;
- Connect up to 10 units (recommended) simultaneously to 1 computer;
- Remote monitoring option (requires internet connection);
- · Cycling/Profiling options;
- User manual calibration possibility for most cells.

#### ORDERING INFORMATION

Cat. number

RTS-1C including TubeSpin® Bioreactor 50, TPP®, 20 pcs. RTS-1 including TubeSpin® Bioreactor 50, TPP®, 20 pcs.

#### Optional accessories:

TubeSpin® Bioreactor 50, TPP®, 20 pcs. TubeSpin® Bioreactor 50, TPP®, 180 pcs. USB 2.0 Hub 10 × ports BS-010158-AK BS-010158-CK

BS-010160-A04

BS-010158-A04

BS-010158-BK

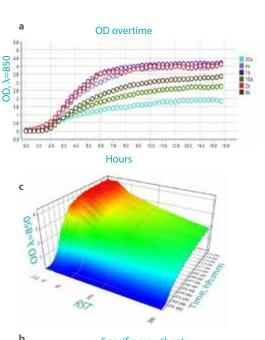



# Recommendations for creating personal settings for cultivation of microorganisms. Points that should be considered:

- The growth rate directly depends on the tube's rotation speed, since it is directly proportional (in the range from 1,500 to 2,500 rpm) with the rate of saturation of the medium with oxygen.
- Naturally, with aerobic metabolism, the change in OD over time will also proportionally increase depending on same as above.
- 3. This will also affect the specific growth rate  $\Delta OD/\Delta t$ .
- 4. As well as the time for the growth curve to reach the stationary growth phase during aerobic fermentation (the higher the tube rotation speed, the faster the culture's exit to the stationary phase)
- The saturation of the medium with oxygen will depend on the frequency of switching the tube rotation to the opposite (RST) (the more often the direction of rotation of the tube is reversed, the higher the oxygen mass transfer)
- 6. OD λ=850 this wavelength is used to measure microorganism cell concentration because nutrient media and microorganism cells have colour. This must be taken into account when monitoring the specific dynamics of microorganism growth. In order to go into the "shadow" region (independent of the colour of the medium and microorganism), we offer the near infrared (not visible to the human eye) light scattering measurement range of 850 nm. Since we are still in the sensitive range and, at the same time, are independent of the natural colouration of microorganism colonies. The conversion factor OD<sub>850</sub>/OD<sub>600</sub> is about 2.

It is known that the aerobic bacterial growth is influenced by efficient gas exchange. Figure 2 a-c, serves as an example of growth optimization and illustrates the relationship between RST and gas exchange. As RST decreased the specific growth rate, and biomass yield increased, the highest aeration and optimal growth conditions for *E.coli BL21* optimized at 2000 RPM 1 s RST.

#### Cell growth depending on rotation intensity





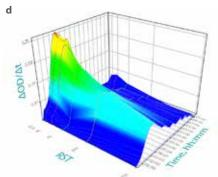


Figure 2, a-c. Influence of Reverse Spin Time (RST) on growth kinetics of *E.coli BL21* in OD<sub>600</sub>. (a-c) Biomass growth; (b-d) Specific growth rate; throughout cultures were grown in 50 ml TPP Bioreactor tubes, 30% filling volume, 2,000 RPM, RST 1, 2, 4, 8, 16, 30 seconds, LB medium and 37°C temperature, to convert OD<sub>850</sub> to OD<sub>600</sub> simply multiply OD<sub>850</sub> by 1.9.

#### k<sub>1</sub> a (h<sup>-1</sup>) results in RTS-1/C

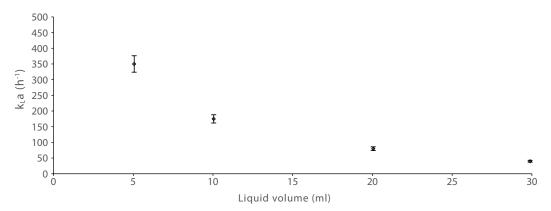


Figure 3. Determination of  $k_L$ a in 50 ml TPP Bioreactor tubes. The bioreactor vessels were filled with 5, 10, 20, 30 ml deionized water, and measurements were made by non-invasive  $O_2$  sensors and optics (PreSens, Regensburg, Germany) at 37°C using the gassing-out method. Mean and standard deviation of at least five independent experiments are shown.

The  $k_La$  was measured in 5, 10, 20, 30 ml of deionized water in 50 ml TPP Bioreactor tubes at agitation rate of 2,000 rpm and 1 s RST, this agitation rate was found optimal for Reverse-Spin® mixing principle during initial optimization studies. Over the working volume range, the  $k_La$  increased with the decrease of liquid volume (Figure 3). At the smallest working volume of 5 ml, the highest  $k_La$  of 350  $\pm$ 26  $h^{-1}$  was reached.

#### Cells successfully cultivated

Saccharomyces cerevisiae, Pichia pastoris, Yarrowia lipolytica, Bacillus subtilis, Escherichia coli, Lactobacillus acidophilus, Bifidobacterium bifidum, Pseudomonas aeruginosa, Hybridoma, Jurkat and CHO cells.

#### Types of recommended tubes

For aerobic microorganisms, it is recommended to use tubes that are supplied by TPP — TubeSpin® Bioreactor 50ml. For obtaining optimal results growing aerotolerant anaerobes, it is required to seal the screw cap of TPP TubeSpin® Bioreactor 50ml by tape or purchase TPP TubeSpin® 50 ml falcon tubes without the membrane filter. It is also possible to use other manufacturer tubes of the same type, e.g. Corning® 50 ml Mini Bioreactor, but the device rotor must be modified. It is possible to request this specific modification.

#### Factory calibration particle size and calibration coefficients 600nm/850nm

Factory calibration of the instrument is designed for rod-shaped bacteria size of *E.coli BL21*. In case of exceeding this size, the measurement system will not work correctly. Optical density  $OD_{850}$  to  $OD_{600}$  conversion coefficient of the factory calibration is equal to 1.9.

#### Factory calibration growth phase influence on measurement accuracy

During the growth transition of Escherichia coli culture from exponential growth to the stationary phase, many morphological and physiological changes occur, including cell volume decrease and cell shape change. Therefore, if cells were taken for referent measurement using a spectrophotometer at different stages from the stationary phase, then the correctness of measurement will be worse than specified.

#### **Conversion rate coefficient of user calibration**

Optical density  $OD_{850}$  to  $OD_{600}$  nm conversion rate coefficient depends on the cell size and volume. Therefore, the coefficient will be different for other cell sizes. The device can be calibrated at desired reference wavelength to meet user's needs, e.g.  $OD_{600}$ .

#### Do you want to test this system?

We can provide demo units for 50% of the price for testing or creating an application note. For such, inquiries please contact our R&D department directly at <a href="mailto:igor@biosan.lv">igor@biosan.lv</a>.

## RTS-8 and RTS-8 Plus, Multi-channel Bioreactors

RTS-8 and RTS-8 plus are multi-channel bioreactors that utilise patented Reverse-Spin® technology that applies non-invasive, mechanically driven, low energy consumption, innovative type of agitation where cell suspension is mixed by the single-use falcon bioreactor tube rotation around its axis with a change of direction of rotation motion resulting in highly efficient mixing and oxygenation for aerobic cultivation.

Combined with a near-infrared measurement system, it is possible to register cell growth kinetics and additionally on **RTS-8 plus** fluorescence and luminescence measurement systems used to register pH and  $O_2$  non-invasively in real-time. For pH and  $O_2$ , innovative single-use sensor spots are used inside the tubes. Although  $O_2$  supply is one of the major issues in the cultivation of aerobic organisms, especially in oxygen-limited conditions, adequate methods for real monitoring of dissolved oxygen were missing, and sufficient  $O_2$  supply was usually assumed. Innovative non-invasive oxygen sensors integrated into falcon tubes now enable online oxygen monitoring and give new insights into metabolic activities.

The pH is one of the major issues in the cultivation of cells, yeast or bacteria. Cultivation vessels, that are sensor-limited, are widely applied in academic and industrial bioprocess development. As adequate methods for real monitoring of pH were not available, cumbersome at-line sampling was used, lacking high data density and interfering with growth. Non-invasive real-time pH measurement provides new insights into metabolic activity and changes in metabolic pathways.

#### **SOFTWARE FEATURES**

- · Real-Time cell growth logging;
- 3D graphical representation of OD or growth rate over time over unit;
- · Pause option;
- Save/Load option;
- · Report option: PDF and Excel;
- Remote monitoring option (requires internet connection);
- Cycling/Profiling options;
- User manual calibration possibility for most cells.

only RTS-8 Plus

Real-Time pH and O<sub>2</sub> measurement and logging

Tube for RTS-8 Plus with sensor





#### **FEATURES**

- Parallel cultivation of 8 tube bioreactors enables to save time and resources for bioprocess optimization:
- Individually controlled bioreactor accelerates optimization process;
- Possibility to cultivate microaerophilic and obligate anaerobic microorganisms (not strict anaerobic conditions);
- Reverse-Spin® mixing principle enables non-invasive biomass measurement in real time;
- Near-infrared optical system makes it possible to register cell growth kinetics;
- Free of charge software for storage, demonstration and analysis of data in real time;
- Compact design with low profile and small footprint for personal application;
- Individual temperature control for bioprocess applications;
- Active cooling for rapid temperature control, e.g. for temperature fluctuation experiments;
- · Task profiling for process automatization;
- Cloud data storage to remotely monitor the process of cultivation while at home or using a mobile phone.

only RTS-8 Plus

• Non-invasive  $O_2$  and pH measurement allows for accurate monitoring of metabolic activitiesf cultivation while at home or using a mobile phone

#### Advantages of the sensor spots:

- · They are small;
- Their signal does not depend on the flow rate of the sample;
- They can be physically divided from the measuring system which allows a non-invasive measurement;
- · They can be used in disposables;
- Therefore, they are ideally suited for the examination of small sample volumes, highly parallelized measurements in disposables, and biotechnological applications.

## RTS-8 and RTS-8 Plus, Multi-channel Bioreactors

#### **TYPICAL APPLICATIONS**

- · Fermentation real time growth kinetics;
- Clone candidate screening;
- Protein expression;
- · Temperature stress and fluctuation experiments;
- Media screening and optimization;
- Growth characterization:
- Inhibition and toxicity tests;
- Strain quality control;
- · Initial bioprocess optimization studies.



**Product** video

media sercening and optimization,		video
	RTS-8	RTS-8 Plus
Light source Laser		ser
Measurement wavelength (λ)	850 ±	:15 nm
Measurement range	0-100	O OD <sub>600</sub>
E. coli factory calibration measurement range	0–50	OD <sub>600</sub>
S. cerevisiae factory calibration measurement range	0–75	OD <sub>600</sub>
Achievable user calibration measurement error (range 0.1–6 OD600)	±	0.3
Achievable user calibration measurement error (range 6–50 OD <sub>600</sub> )	≤.	5%
Achievable user calibration measurement error (range 50–75 OD <sub>600</sub> )	≤1	0%
Measurement periodicity per hour	1–60 (increment 1 min)	
Temperature setting range	+15°C +60°C	
Temperature control range	+15°C below ambient +60°C (increment 0.1°C)	
Temperature stability	±0.3°C	
Sample temperature accuracy (20–37°C)	±1°C	
Tube sockets	8	
Sample working volume range	3–50 ml	
Speed control range	150–2,700 rpm (increment 1 rpm)	
Display	LCD	
Dimensions (W×D×H)	350 × 690 × 300 mm	
Weight	20 kg	
Nominal operating voltage	AC 230 V, 50 Hz	
Power consumption	3.15 A / 500 W	
O <sub>2</sub> sensor* / pH sensor**	-/-	+/+

#### \*O<sub>2</sub> sensor

Range	0–100%
Accuracy	±0.05% O <sub>2</sub> at 0.2%, ±0.4% O <sub>2</sub> at 20.9%
Drift	<0.03% O <sub>2</sub> within 30 days
Temperature range	up to 40°C
Response time (t90)	<6 s
Storage stability	18 months

#### \*\*pH sensor

•	
Range	4.0-8.5 pH
Accuracy	±0.10 pH at pH 7
Drift	<0.005 pH per day
Temperature range	up to 40°C
Response time (t90)	<120 s
Storage stability	18 months

#### ORDERING INFORMATION

Cat. number

Cat. number

Calibration E.coli BS-010168-A01

Optional calibration

Calibration S.Cerevisiae BS-010168-A09 BS-010168-A10 Calibration E.coli and S.Cerevisiae

Including TPP TubeSpin® Bioreactor vessels 50 ml, 20 pcs

#### RTS-8 Plus

Calibration E.coli BS-010170-A01

Optional calibration

Calibration S.Cerevisiae BS-010170-A08 BS-010170-A11 Calibration E.coli and S.Cerevisiae

Supports pH and pO<sub>2</sub> measurement, including TPP TubeSpin® Bioreactor vessels 50 ml, 20pcs and sterile TPP TubeSpin® Bioreactor vessels 50 ml with pH and O<sub>2</sub> sensors, 10 pcs

#### Optional accessories:

TubeSpin® Bioreactor 50, TPP®, 20 pcs. TubeSpin® Bioreactor 50, TPP®, 180 pcs. USB 2.0 Hub 10 × ports Sterile TPP TubeSpin® Bioreactor vessels, 50 ml, with pH and O<sub>2</sub> sensors BS-010158-AK BS-010158-CK BS-010158-BK 200001368

## ES-20, Orbital Shaker-Incubator

The ES-20 is a compact bench-top Shaker-Incubator used for mixing of biological liquids and incubation and cultivation of biological liquids according to the operator set program.

Built-in microprocessor thermocontroller provides constant temperature control in the incubator chamber. Forced heated air circulation inside the transparent plexiglass chamber guarantees even temperature distribution. Dismountable construction makes transportation easy.

Orbital shaking is controlled by the digital tachometer (rpm) and Digital time setting regardless of the temperature. The unit is equipped with a direct-drive system, ensuring the most reliable, stable long-time operation (up to 30 day nights).

The ES-20 is extremely easy to operate, with a very straightforward setup of temperature, speed and time, using the two-line set-up and status display, which clearly indicates both set and actual values for each of the three parameters.

#### DIFFERENT INTERCHANGEABLE PLATFORMS ALLOW USING ES-20 FOR:

- Growing cell cultures in flasks and other laboratory glassware
- Extracting tissue samples at physiological temperatures
- · Other sample preparation processes

Temperature setting range	+25°C +42°C
Speed control range	50-250 rpm
Temperature control range	5°C above ambient +42°C
Setting resolution	0.1°C; 10 rpm
Temperature stability	±0.5°C
Temperature accuracy	±0.5°C
Temperature uniformity	±0.5°C
Orbit	10 mm
Display	LCD, 2 × 16 signs
Digital time setting	1 min–96 h/non-stop (1 min increment)
Timer sound signal	yes
Plexiglas walls thickness	7 mm
Maximum load	2.5 kg
Overall dimensions (W×D×H)	$340 \times 340 \times 435 \text{ mm}$
Dimensions of the inner chamb	oer 305 × 260 × 250 mm
Weight	13.2 kg
Nominal operating voltage	230 V, 50/60 Hz or 120 V, 50/60 Hz
Power consumption (230/120 V)	160 W (0.7 A)/ 170 W (1.6 A)









Product



#### Heat up time for ES-20:

to 42°C from 25°C 16 min

ORDERING	INFORMATION:	Cat. number
ES-20 witho	out platform	BS-010111-AAA
Optional acc	cessories:	
Platforms:	UP-12	BS-010108-AK
	PP-4	BS-010108-BK
	P-12/100	BS-010108-EK
	P-6/250	BS-010108-DK
	P-16/88	BS-010116-BK

**Description of all platforms** for ES-20 on page 22



## ES-20/60, Orbital Shaker-Incubator










#### Heat up time for ES-20/60





Orbital Shaker-Incubator ES-20/60 for biotechnological and pharmaceutical laboratories is a professional category equipment designed to cultivate microorganisms and eukaryotic cells, including animal, plant and insect cells. It is also possible to cultivate thermophilic bacteria in ES-20/60 shaker-incubator.

Shaker is equipped with a direct-drive mechanism for platform motion. It provides a reliable and stable operation for the long term experiments needed for cell growth.

Shaker-Incubator ES-20/60 provides smooth or intensive mixing in flasks installed on the platform.

Built-in noiseless thermoresistant brushless fan provides precise temperature distribution inside the chamber (adjustable for up to +80°C). The inner chamber is made of stainless steel. State-of-the-art motor, newest thermal insulation materials, soft-start of the platform motion and temperature PID-control decrease the energy consumption and make the Shaker-Incubator highly energy efficient despite its relatively large size.

Temperature setting range	+25°C +80°C
Speed control range	50–250 rpm
Temperature control range	10°C above ambient +80°C
Setting resolution	0.1°C; 10 rpm
Temperature stability	±0.5°C
Temperature accuracy	±0.5°C
Temperature uniformity	±0.5°C
Orbit	20 mm
Display	LCD, 2×16 signs
Digital time setting	1 min–96 h/non-stop (1 min increment)
Timer sound signal	yes
Maximum load	8 kg
Overall dimensions (W×D×H)	590 × 525 × 510 mm
Dimensions of the inner chamb	per 460 × 400 × 310 mm
Dimensions of the inner chamic	
Weight	41.1 kg
	41.1 kg 230 V, 50/60 Hz or 120 V, 50/60 Hz

**ORDERING INFORMATION:** ES-20/60 without platform

Cat. number

BS-010135-AAA



### ES-20/80 and ES-20/80C Orbital Shaker-Incubator

**ES-20/80, ES-20/80C** shakers-incubators for biotechnological and pharmaceutical laboratories is a professional category equipment. The typical applications include microbial and cell culture cultivation, protein expression, solubility studies, general mixing, as well as other various applications in the fields of biology and chemistry. The unit is equipped with a newly developed triple eccentric mechanism for platform motion that provides supreme balancing characteristics, superior reliability and quiet operation. The achieved stability of the unit during vigorous mixing allows for stacking installation of up to 3 units which enables to save space.

The new display and easy to use user interface provide a clear and intuitive control of parameters and also allow data logging, storage and display over time. Additional features like out-of-balance sensor and automatic thermostat failure detection make this shaker-incubator an advanced and safe product. Bluetooth connectivity to PC allows for data management, data logging, parameter control and profiling in the included software.


A combination of an electric heating element and a built-in heat-resistant brushless fan provides precise temperature distribution inside the chamber up to +80 °C. In **ES-20/80C** shaker-incubator cooling of the chamber is provided by additional Peltier modules allowing to cool until 12.5 °C below the ambient temperature. Additionally, excellent sample temperature uniformity is achieved. The inner chamber is made of stainless steel. State-of-the-art motor, thermal insulation materials and parameter PID-control decrease the energy consumption and make the shaker-incubator highly energy efficient despite its relatively large size.

Stacking kit for 3× ES-20/80, ES-20/80C











Cat. number

## ES-20/80 and ES-20/80C, Orbital Shakers-Incubators

	ES-20/80	ES-20/80C
Temperature setting range	+25°C +80°C	4°C +80°C
Speed control range	50–400 rpm (inc	rement 10 rpm)
Temperature control range	5°C above ambient +80°C	12.5°C below ambient +80°C
Setting resolution	0.1°C;	10 rpm
Temperature stability	_	±0.1°C at 37°C
Temperature accuracy	±0.1°C	at 37°C
Temperature uniformity	±0.3°C at 37°C	±0.2°C at 37°C
Orbit	20 ו	mm
Display	TFT, 5	inches
Digital time setting	1 min-96 h/non-sto	p (1 min increment)
Timer sound signal	yes	
Maximum load	10.6 kg	
Data transfer	Bluet	ooth®
Stacking	up t	o 3*
PC system requirements	Intel/AMD Processor, 1 GB RAM, Windo	ws Vista/7/8/8.1/10/11, USB, Bluetooth
Overall dimensions (W $\times$ D $\times$ H)	620 × 530 × 510 mm	$620 \times 620 \times 510 \text{ mm}$
Inner chamber dimensions (W×D×H)	460 × 400 × 310** mm	460 × 400 × 325** mm
Weight	48 kg	50 kg
Nominal operating voltage	230 V, 50/60 Hz	
Power consumption	500 W (2.2 A)	

<sup>\*</sup> Additional stacking kit required

<sup>\*\*</sup> Height is measured from platform surface

ORDERING	3 INFORMA	TION			

ES-20/80 with software, without platform

BS-010135-AAA

ES-20/80C with software, without platform

BS-010173-A01

#### Optional accessories:

 USB Bluetooth® adapter
 BS-010425-FK

 Stacking kit for 2× ES-20/80, ES-20/80C
 BS-010167-OK

 Stacking kit for 3× ES-20/80, ES-20/80C
 BS-010167-PK

Platforms cat. numbers for ES-20/80, ES-20/80C can be found on next page





Platforms cat. numbers for ES-20/80, ES-20/80C can be found on next page

## Platforms for ES-20/80 and ES-20/80C

Platform		Description	Dimensions (Working Area)	Cat. number
HSP-30/100		Platform with 30 tight fit clamps for 100–150 ml flasks	360 × 400 mm (360 × 400 mm)	BS-010167-KK
HSP-16/250		Platform with 16 tight fit clamps for 250–300 ml flasks	360×400 mm (360×400 mm)	BS-010167-MK
HSP-9/500		Platform with 9 tight fit clamps for 500 ml flasks	360×400 mm (360×400 mm)	BS-010167-NK
HSP-6/1000		Platform with 6 tight fit clamps for 1,000 ml flasks	360×400 mm (360×400 mm)	BS-010167-LK
PP-400	8	Flat platform with non-slip silicone mat	360×400 mm (360×400 mm)	BS-010135-FK
UP-168	88	Universal platform for different flasks (Clamps ordered separately)	360 × 400 mm (360 × 400 mm)	BS-010135-JK
HSC-50 HSC-100 HSC-250 HSC-500 HSC-1000		Tight fit clamp for 50, 100, 250, 500, 1,000 ml flask (for UP-168)	Ø 50 mm Ø 65 mm Ø 85 mm Ø 105 mm Ø 130 mm	BS-010167-DK BS-010167-EK BS-010167-FK BS-010167-JK BS-010167-JK
SPML		Set of 3 double-sided adhesive strips as an alternative for regular flask clamps (for UP-168)	390 × 80 × 3 mm	BS-010135-MK
TR-21/50		Test tube rack for 50 ml with 21 drillings (for UP-168)	340 × 124 mm (2 per platform)	BS-010135-KK
TR-44/15		Test tube rack for 15 ml with 44 drillings (for UP-168)	340 × 124 mm (2 per platform)	BS-010135-LK

Output DC 12 V


## **CTR-6, CO<sub>2</sub> Tube Roller**



 ${\rm CO_2}$  Tube Roller **CTR-6** provides regulated rocking and rolling of maximum up to 6 rollers and is designed for use specifically in  ${\rm CO_2}$  incubators. **CTR-6** is specifically designed for use in harsh environments such as  ${\rm CO_2}$  and humidity and provides reproducible results for cell culture growth. Possibility to remove rollers makes the unit flexible and allows for performing various procedures and techniques in various cultivation vessels. The specially designed remote controller allows for protection of electronics from  ${\rm CO_2}$  incubator environment, as well as, does not interfere with the experiment.



Speed control range*	5-80 RPM
Increment	1 RPM
Digital time setting	1 min – 96 h or non-stop
Increment	1 min
Maximum load	3 kg
Tilt angle	4°
Dimensions (W×D×H)	$310 \times 262 \times 80 \text{ mm}$
Input current/power consum	otion 12 V, 415 mA/ 5 W
Weight, accurate within ±10%	3 kg
External power supply	Input AC 100-240 V; 50/60 Hz



\* Maximum speed depends on the load on the platform and the shape of the vessels





ORDERING INFORMATION Cat. number

**CTR-6**, CO₂ Tube Roller BS-010174-A01

SPECIFICATIONS

## S-Bt Smart Biotherm, Compact CO, Incubator

**S-Bt Smart Biotherm** is designed for work in the areas of cell biology (operations with animal cell cultures and tissues), molecular biology (DNA/RNA reaction analysis, hybridization reactions), biotechnology (synthesis of target proteins and other molecules), immunology (synthesis of antibodies and other proteins of the immune system). Unit provides six-sided heating: the heating elements are located on the walls and on the door, thus providing excellent uniform temperature distribution, regardless of external factors, such as ambient temperature and positioning of the device.

Built-in infrared CO<sub>2</sub>-sensor allows accurate control of the CO<sub>2</sub> level. The sensor makes measurement non-sensitive to changes in temperature and humidity inside the incubator.

The chamber is made of stainless steel with smoothed seams to minimize contamination and to facilitate cleaning.

**S-Bt** is equipped with a UV air recirculation system — 1 UV lamp and a fan are mounted behind the rear wall, providing decontamination of the working volume.

A convenient access port is built in the wall of the incubator for easy output of wire sensors or devices' installed inside. The access port is heated independently to prevent the formation of condensate.

Unit is equipped with error tracing and alarm systems, which significantly lower potential risks during operation.

Unit is equipped with a "black box" system that records temperature, humidity and  $CO_2$  levels, as well as statuses for door opening, UV lamp, fan and errors, to the internal memory.

Bluetooth® connection to PC is available.

Chamber Material	Stainless steel (1 mm)
Temperature setting range	+25°C +60°C
Temperature stability	±0.1°C
Temperature uniformity @37	7°C ±0.3°C
Timer sound signal	yes
Working volume	461
Number of shelves	3 (max 6)
Inner door	Glass
Relative humidity	>90% @ 37°C
Humidity delivery	Water bath
CO₂ control range*	0-20%
CO <sub>2</sub> sensor	Infrared sensor
Temperature and CO <sub>2</sub> level in	nput Digital
UV lamp	$1 \times 6$ W, TUV G6T5
Data transfer	Wireless
Access port	1 (Ø 26 mm)
Working voltage	230V, 50/60 Hz; 115 V, 50/60 Hz
Power consumption	600 W
Weight	37.7 kg
Dimensions (W×D×H)	$500 \times 560 \times 550 \mathrm{mm}$
Inner chamber dimensions (V	√×D×H) 350 × 330 × 390 mm

<sup>\* —</sup> At set temperature from ambient to 50 °C



#### APPLICATION AREAS

- Cell biology: operations with animal cell cultures and tissues:
- Molecular biology: DNA/RNA reaction analysis, hybridization reactions;
- Biotechnology: synthesis of target proteins and other molecules;
- Immunology: synthesis of antibodies and other proteins of immune system.

#### **FEATURES**

- Six-sided heating provides uniform distribution of the temperature inside the chamber;
- Infrared CO<sub>2</sub> sensor, non-sensitive to temperature and humidity changes;
- UV recirculation system for decontamination cycles;
- · Bluetooth data transfer to PC;
- · «Black box» parameter logging system;
- Error tracing and alarm system;
- Separately heated lockable port for chamber access for cables.

## S-Bt Smart Biotherm, Compact CO<sub>2</sub> Incubator

Simple CO<sub>2</sub> tank connection



Air UV recirculation system in the chamber



Gas purification filter



PC software









ORDERING INFORMATION	Cat. number
S-Bt Smart Biotherm, PC software included + RS6, rack with 3 shelves	BS-010425-A01
$\textbf{S-Bt Smart Biotherm}, PC \ software \ included + \textbf{RS2}, rack \ for \ CPS-20/CTR-6 \ installation$	BS-010425-A10
Optional accessories:	
CPS-20, CO₂ Shaker	BS-010172-A01
CTR-6, CO <sub>2</sub> Tube Roller	BS-010174-A01
Shelf	BS-010425-AK
USB Bluetooth® adapter	BS-010425-FK
Incubator stacking device	BS-010425-CK

## **CPS-20,** CO<sub>2</sub> Shaker NEW

 $CO_2$  Shaker **CPS-20** provides regulated orbital motion of the platform and is designed for use specifically in  $CO_2$  incubators. **CPS-20** is specifically designed for unnecessary harsh environments such as  $CO_2$  and humidity and provides reproducible results for cell culture growth. A choice of five interchangeable platforms provides the possibility of performing various procedures and techniques in various cultivation vessels.

**CPS-20** incorporates a brushless motor with a guaranteed service life of up to 35,000 hours and a direct-drive system, ensuring the most reliable, stable long–time operation (up to 30 day nights). The unit is equipped with a triple eccentric mechanism for platform motion that provides supreme balancing characteristics, superior reliability and quiet operation. The specially designed remote controller allows for the protection of electronics from a  $CO_2$  incubator environment, as well as, the remote control minimizes interference with the incubator environment and the ongoing experiment.

Speed control range	50–250 rpm
	(increment 10 rpm)
	max. speed depends
	on the load and vessels' shape

Digital time setting	1 min-96 h/non-stop
	(increment 1 min)

	(increment 1 min)
Digital speed control	+
Maximum continuous operation	time 168 h
Orbit	20 mm
Maximum load	3 kg
Overall dimensions (W×D×H)	$255\times255\times100~\text{mm}$
Weight	3.4 kg
Input current/power consumption	on 470 mA / 5.7 W

External power supply Input AC 100–240 V; 50/60 Hz Output DC 12 V









## Platforms for CPS-20

Platform	Description	Dimensions (mm)	Working Area (mm)	Cat. number
UP-12	Universal platform with adjustable bars for different types of flasks, bottles and beakers with silicone mat	285 × 220 × 40	270 × 185 × 40	BS-010108-AK
Bio PP-4	Flat platform with silicone mat for Petri dishes, culture flasks, agglutination cards	255×255	230×230	BS-010116-AK
P-12/100	Platform with clamps for flasks, 100–150 ml (12 places)	250×190	250×190	BS-010108-EK
P-6/250	Platform with clamps for flasks, 250–300 ml (6 places)	250×190	250×190	BS-010108-DK
P-16/88	Platform with spring holders for up to 88 tubes up to 30 mm diameter (e. g. 10 ml, 15 ml, 50 ml tubes)	275 × 205 × 75	275 × 205 × 75	BS-010116-BK

S-Bt Smart Biotherm, Compact CO<sub>2</sub> Incubator



**CPS-20**, CO<sub>2</sub> Shaker BS-010172-A01

RS2, rack for CPS-20/CTR-6 installation

BS-010425-HK



## LAB DIAGNOSTICS:

# DNA/RNA PURIFICATION, IMMUNODIAGNOSTICS



3D-IW8

PST-60HL

Plate Shaker-Thermostat



HiPo MPP-96

Microplate Photometer

### **Automatic DNA/RNA extraction**





Incubation •



TS-100C



Sample resuspendation and droplet spin down



Automatic extraction

BioMagPure 12 Plus and reagents



## **Manual DNA/RNA extraction** using magnetic beads technology

Sample resuspendation and droplet spin down





Sample preparation in UV-Cabinet for PCR

UVC/T-M-AR, or similar, see UV-Cabinets for PCR



**Mixing and** resuspendation





Multi Bio RS-24



**Capture** of magnetic beads





Centrifugation •





FTA-2i



Vacuum aspiration



**TDB-120** 



TS-100C



Incubation •

Reagents for extraction\*



<sup>\* —</sup> Information about current offers on the products of other manufacturers are available in the corresponding sections of our site www.biosan.lv/en/products

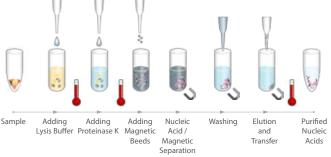
## **BioMagPure 12 Plus,** Compact Bench-Top Robotic Workstation For Automated Nucleic Acid Purification

The **BioMagPure 12 Plus** consists of a compact bench-top robotic workstation for automated nucleic acid purification. Usage of pre-filled reagent cartridges and disposable consumables enable a true walk-away automation and high-quality nucleic acid extraction solution. Proven magnetic separation technology makes purification efficient, easy to use, reliable, safe and cost-effective.

**BioMagPure 12 Plus** has an ingeniously designed polygonal reaction chamber with patented parts that ensure high efficiencies of lysis and elution through a large contact area of magnet and heating element allowing maximisation of magnetic bead recovery, minimisation of the residues of magnetic beads and alcohols in the final elute product. Specific formation of reaction chamber ensures unrivalled mixing ability and exclude conventional mixing by tip or pipetting thus eliminates cross-contamination possibility.

Reagent kit contains everything for extraction procedure performance, including all necessary plastics, pre-filled reagent cartridges, incubation buffers and solutions for sample pre-treatment (if needed),

With the flexibility of processing 1–12 samples per run, the **BioMagPure 12 Plus** is tailor-made to fit small clinics and early-stage laboratories. By occupying minimal counter space and greatly reducing technician man-hours, this series allows organizations to operate facilities in a much more cost-effective fashion.



	·
Processing time	45–60 min
Processing capability	1–12 samples per run
Extraction technology	magnetic particle separation technology
Protocol	programmed by scanning a barcode
Protocol input	barcode scanner
Sample volume	$10-2,000~\mu l$ (depending on the kit)
Elution volume	50–400 μl
Connection to PC	not required
Display	LCD (20 × 4)
Certification	CE IVD
Nominal operating voltage	110-240 V, 50/60 Hz
Dimensions (W×D×H)	$560 \times 590 \times 510 \text{ mm}$
Weight	55 kg





#### 3 easy steps







#### **Features:**

- · Advanced magnetic bead technology;
- · Reaction chamber with patented parts;
- Piercing-pin system for elimination of cross-contamination;
- · Walk-away automation;
- Reliable quality;
- · No PC required;
- · Ready-to-use reagent cartridges;
- 3 easy steps: LOAD-RUN-OBTAIN.

## Reagents for **BioMagPure 12 Plus**

#### ORDERING INFORMATION:

Name	Description	Cat. number
BioMagPure 12 Plus	Compact Bench-Top Robotic Workstation For Automated Nucleic Acid Purification.	BS-060202-AAA
Blood DNA Extraction Kit 200	Blood DNA Extraction Kit is used with the BioMagPure 12 Plus instrument to extract DNA from 10-400µl mammalian whole blood, suspension of mammalian blood cells.	BS-060201-AK
Blood DNA Extraction Kit 1200	Blood DNA Extraction Kit is used with the BioMagPure 12 Plus instruments to extract gDNA from 400-1000µl mammalian blood, suspension of mammalian blood cells.	BS-060201-BK
Viral Nucleic Acid Extraction Kit	Viral Nucleic Acid Extraction Kit is used with the BioMagPure 12 Plus instrument to extract Viral DNA or RNA from human biological specimens such as serum, plasma, and other cell-free fluids.	BS-060201-CK
Tissue DNA Extraction Kit	BioMagPure 12 Plus Tissue DNA Extraction Kit is used with the BioMagPure 12 Plus instrument to extract genomic DNA from a variety of animal tissues, swab samples and bloodstain.	BS-060201-DK
Cultured Cell DNA Extraction Kit	Cultured Cell DNA Extraction Kit is used with the BioMagPure 12 Plus instrument to extract genomic DNA from culture cells and buffy coat.	BS-060201-EK
Bacterial DNA Extraction Kit	Bacterial DNA Extraction Kit is used with the BioMagPure 12 Plus instrument to extract genomic DNA from both Gram-positive and Gram-negative bacteria.	BS-060201-FK
HPV DNA Extraction Kit for Swab	HPV DNA Extraction Kit is used with the BioMagPure 12 Plus instrument for DNA extraction of the Human Papillomavirus (HPV) from cervical cell samples which collected by cervical brush or genital swab in liquid-based Medium (e.g. Hologic Thinprep PreservCyt*, BD SurepathTM, etc.) or other STM (sample transport media) preservation solutions(e.g. QIAGEN DNA PAP Cervical sampler, Roche Cobas* PCR Cell Collection Media, Hybribio cell preservation solution, etc.).	BS-060201-GK
TB DNA Extraction Kit	TB DNA Extraction Kit is used with the BioMagPure 12 Plus instrument for extraction of genomic DNA of <i>Mycobaceteria spp.</i> (e.g. <i>Mycobacterium tuberculosis</i> ) from different specimen.	BS-060201-IK
FFPE DNA Extraction Kit	FFPE DNA Extraction Kit is used with the BioMagPure 12 Plus instrument for extraction of genomic DNA from FFPE (Formalin-Fixed, Paraffin-Embedded) tissue samples. Providing good quality, high integrity DNA for Molecular diagnosis and research works	BS-060201-JK
Forensic DNA Extraction Kit	Forensic DNA extraction kit is used to extract and isolate genomic DNA from forensic samples.	BS-060201-KK
Viral/Pathogen Nucleic Acids Extraction Kit A	Viral/Pathogen Nucleic Acids Extraction Kit A is used with the BioMagPure 12 Plus instrument to extract Viral and bacterial DNA/RNA from cell-free samples, such as serum, plasma, and other cell-free body fluids.	BS-060201-LK
Viral/Pathogen Nucleic Acids Extraction Kit B	Viral/Pathogen Nucleic Acids Extraction Kit B is used with the BioMagPure 12 Plus instrument to extract viral and bacterial DNA/RNA from swab samples (cell-rich samples).	BS-060201-MK
Viral RNA Extraction Kit	Viral Nucleic RNA Extraction Kit is used with the BioMagPure 12 Plus instrument to extract Viral RNA from human biological specimens such as serum, plasma, and other cell-free fluids.	BS-060201-NK
Plant DNA Extraction Kit	Plant DNA Extraction Kit is used with the BioMagPure 12 Plus instrument to extract genomic DNA from plants (leaf, seeds and spores) and fungal tissues. Up to 100 mg of tissue can be used for purification.	BS-060201-OK
Total RNA E xtraction Kit	Total RNA Extraction Kit is used with the BioMagPure 12 Plus instrument to extract total RNA from whole blood, blood cells, animal tissue, plant tissue, yeast or cultured cells.	BS-060201-PK
Viral Nucleic Acid Large Volume Extraction Kit	Viral Nucleic Acid Large Volume Extraction Kit is used with the BioMagPure 12 Plus instrument to extract Viral DNA or RNA from human biological specimens such as serum, plasma, and other cell-free fluids.	BS-060201-QK
CFC DNA Extraction Kit Large Volume	CFC DNA Extraction Kit Large Volume - is used with the BioMagPure 12 Plus instrument to extract circulating DNA from plasma serum or cell-free body fluids sample volume ranging up to 5 ml.	BS-060201-RK

 $\Box$ 

## MagSorb-16, Magnetic rack for manual nucleic acid extraction

MagSorb-16 is a magnetic rack designed to isolate nucleic acids utilizing magnetic particles. High-performance permanent neodymium magnets are built into the rack. MagSorb-16, consists of two convenient quick-detach-

able tube holders that hold up to 16 tubes (1.5-2 ml) and a magnetic stand on which the tube holders are placed. Magnetic beads based NA extraction methods offer quick and efficient separation of genetic material from cellular leftovers. Wide variety of commercially available extraction kits manufactured by companies like ThermoFisher Scientific, Promega, Qiagen etc. are available in the market. Our **MagSorb-16** magnetic rack can be used together with any manufacturers magnetic beads based NA extraction reagents that allow working in 1.5–2.0 ml tube format.



#### **SPECIFICATIONS**

Number of places in stand	16
Tube's volume	1.5–2 ml
Type of tubes	Eppendorf or equivalent

MagSorb-16, magnetic rack	BS-010601	
ORDERING INFORMATION	Cat. number	

## **PCR Analysis**





FVL-2400N (tubes)



CVP-2 (PCR-plates)



**Real time BioQuant-96 PCR** detection



Reagents



abTes COVID-19 qPCR kit (Reagents are CE-IVD certified — among WHO listed kits.)

## BioQuant-96, Real-time PCR detection system



#### DESCRIPTION

**BioQuant-96** is the newest product of Biosan Molecular diagnostic product family.

It has adopted innovative thermoelectric refrigeration technology, brand-new light source and light path design. Detection from the top allows using different consumables – 0,2 tubes, 8-tube strips and semi-skirted and non-skirted 96-well PCR plates. The unique constant current power and 6-zone independent temperature control method ensure more rapid, correct and stable fluorescence quantitative analysis, while maintaining its excellent performance in lowest possible energy consumption.

Device is available in 5-channel and 6-channel configuration. Meanwhile, it has been added with functions including independent temperature control, low temperature storage of sample at 4°C and FAST mode for more faster cycling (confirm reagent compatibility with fast mode).

**BioQuant-96** is comprehensively realizing automatic gain setting and improving user experience. It will fully meet the demand of scientific research laboratories and registered as I (A) class Medical device in EU it also will fully meet the requirements of any diagnostic laboratory.



Sample capacity	0.2 ml single tube (transparent cap), 96 × 0.2 (0.1) ml Plate (transparent cap), 8-strip tubes (transparent cap)
Dynamic range	1~10 <sup>10</sup> copies
Excitation wavelength	300-800 nm
Emission wavelength	500–800 nm
Channels	5
Temperature setting range	4~105°C (increment: 0.1°C)
Heating/coolling rate	6.0°C/s / 5.5°C/s
Temperature accuracy	≤±0.1°C
Temperature fluctuation	≤±0.3°C
Temperature uniformity	≤±0.3°C
Temperature control mode	BLOCK/Tube simulation mode (automatic control based on sample volume)
Sample volume	5~100 μl
Gradient temperature rang	e 1~36°C
Hot-lid temperature range	30~110°C (adjustable default: 105°C, Automatic Hot-lid)
Repeatability	5%
Scan mode	Entire plate or designated line
Program	Max. 20 segments for each program, max. 99 cycles
Continuous operation	+
Scan period	5.5 s
Software	BioQuant-96 Software included
Operating system	Windows 7/8/10/11
Minimum PC requirements	Memory: 512 MB, HD: 10 GB, CPU: Pentium® 4, Virtual Memory: ≥1,000 MB
Nominal operating voltage	100-240 V; ~50/60 Hz
Power consumption	600 W
Dimensions (W×D×H)	490 × 290 × 391 mm
Number of sockets	USB adapter, Bluetooth adapter
Certification	CE-IVD
Interface	Built-in Touchscreen



Cat. number

BioQuant-96

BS-050110



## abTes COVID-19 qPCR kit, Reagents

COVID-19 is a single-stranded, positive-sense RNA virus that caused a nationwide outbreak of serious respiratory problems across the world. This RNA virus is capable of person-to-person transmission, spreading very rapidly and affecting almost every country. It is genetically highly related to SARS and MERS coronaviruses.

Together with our partners, AlTbiotech, we are participating in the global fight against COVID-19, providing reliable Real-Time PCR kits to detect nCoV-2019 virus in clinical samples.

Kit is CE-IVD certified and is among WHO listed kits.

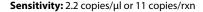
The abTES COVID-19 qPCR I Kit is a qualitative realtime polymerase chain reaction (qPCR) kit that enables simultaneous detection of two COVID-19 — specific signature regions from its non-structure polypeptide (orf1a) in a single reaction. It also includes detection of the human housekeeping gene, GAPDH, as an Internal Control (IC) to identify possible PCR inhibitions from sample processing.

The kit contains all the necessary PCR reagents for rapid, sensitive, and specific detection using target-specific primers and double-labelled hydrolysis probes. This kit has been validated on samples extracted from sputum, nasopharyngeal and throat swabs.

Amount per kit — 100 tests







#### Validated sample types (as recommended by CDC):

- · Nasopharyngeal wash/aspirate or nasal aspirate;
- · Nasopharyngeal & oropharyngeal swabs;
- · Bronchoalveolar lavage;
- Tracheal aspirate;
- Sputum;
- · Serum.



## **Enzyme-linked** immunosorbent assay (ELISA)

**Sample preparation** in laminar flow cabinet

**Biological Safety Cabinet class II** 









Incubation

PST-60HL

PST-60HL-4

PSU-2T







Washing (Manual)







FTA-1 with MA-8



FTA-2i

Reading and Analysis





HiPo MPP-96 Microplate Photometer with QuantAssay software

Reagents of ELISA\*

<sup>\* —</sup> Information about current offers on the products of other manufacturers are available in the corresponding sections of our site www.biosan.lv/en/products

## IW-8, IW-8m Intelispeed Washers



Intelispeed Washer IW-8/IW-8m is designed to wash standard flat-bottom (two point aspiration) and U-shape (only in single point aspiration) 96 well plates and microstrips. The unit is fully programmable, ensuring multi-step solution ripening, aspiration (aspiration, combination of aspiration/liquid dispensing and soaking, as well as soaking cycle during a particular time).

The unit has 100 user-defined programs. Standard version is supplied with an 8-channel washing head for dispensing/aspiration, three bottles for washing and rinsing solutions, a waste bottle and bottle with filter. Optional 4-channel washing solution weight logger, 4 CHW Logger is available.

The unit is designed for washing standard 96-well plates during analyses.

#### The unit provides:

- · Washing mode;
- · Rinsing mode;
- · Mixing mode;
- · Single point, two point aspiration;
- · Possibility of additional solution mixing during time gap between two work cycles;
- · Possibility to use microtest plates by different manufacturers, ensured by automated plate set up (adjusting to different depths of plate wells);
- · Plate and strip washing mode;
- · User-defined programs with adjustable parameters;
- · Saving work programs.





#### ☐ ORDERING INFORMATION:

Cat. number

IW-8 BS-060106-AAI IW-8m IVD version

BS-060108-A01

4 CHW Logger BS-060102-AK

## IW-8, Intelispeed Washer



4-channel washing solution weight logger, 4 CHW Logger provides automatic control of rinsing solutions and waste volume. The washer shows the remaining volume for each bottle as a percentage and gives a warning message in case of low solution volume or full waste bottle when 4 CHW Logger is connected.



#### **4 CHW Logger Specifications**:

Max. loading per scale cup	2 kg
Dimensions (W $\times$ D $\times$ H)	$267 \times 252 \times 97 \text{ mm}$
Weight	3 kg

Choice of 3 washing liquid bottles		
Minimum dispense volume		25 μΙ
Maximum dispense volume		1,600 μΙ
Dispense increment		25 μΙ
Dispensing accuracy		±2.5%
Allowed residual liquid volume not m	ore than 2	μl in plate well
Number of wells washed simultaneo	usly	8
Number of washing cycles for each o	hannel	1–15
Timer sound signal		yes
Aspiration time		0.2-3 s
Aspiration/dispensing speed		3 levels
Max. number of channels in a program	m	2
Soaking time	0-300 s (ii	ncrement 10 s)
Shaking time	0–150 s	(increment 5 s)
Number of washed rows		1–12
Time of plate single wash (350 $\mu$ l), no	ot more	45 s
Number of programs		101
Plate platform and washing head mo	ovement	automated
Indication of operation modes		8-line LCD
Dimensions (W×D×H)	375 ×	345 × 180 mm
Weight with accessories		9.6 kg
External power supply		DC 12 V, 5 A
Consumed power		22 W
The contain decimand for one in alcone		

The unit is designed for use in closed laboratory rooms at temperatures from +4 to +40°C and relative humidity up to 80% at +31°C decreasing linearly to 50% relative humidity at 40°C

## 3D-IW8, Inteliwasher



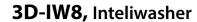
Inteliwasher **3D-IW8** series microplate washer is designed to wash various types of standard 96-well microtitre plates, microstrips as well as microarrays on FastFRAME (rectangular well shape). It is suitable for washing wells with different bottom shapes: flat, U-shape and V-shape. The unit is fully programmable, ensuring multi-step solution ripening, aspiration (aspiration, combination of aspiration/liquid dispensing and soaking, as well as soaking cycle during a particular time). Dispense system of liquid dosage for each channel separately.


#### The unit provides:

- · Washing mode;
- · Rinsing mode;
- Mixing mode;
- Single point, two point, circular (circle or rectangular path) aspiration;
- Possibility of additional solution mixing during time gap between two work cycles;
- Possibility to use microtest plates by different manufacturers, ensured by automated plate set up (adjusting to different depths of plate wells);
- Round-bottom plate and strip washing mode;
- Possibility of user-defined programs with adjustable parameters.



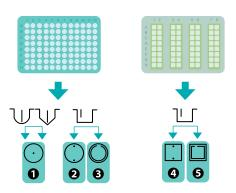






## The unit has 50 programs divided into 5 following aspiration categories (see figure bellow):

- **1** Type 1 (1.0–1.9) IPF96 U/V is intended for round and V-shape immunoplates, 1 point aspiration.
- **2 Type 2** (2.0–2.9) **IPF96 FLAT-2** is intended for flat-bottom shape immunoplates, 2 point aspiration.
- **3** Type 3 (3.0–3.9) IPF96 FLAT-C is intended for rectangular shape immunoplates, full-circle aspiration direction.
- **4 Type 4** (4.0–4.9) **FastFRAME-2** is intended for multi-slide plate\* with rectangular wells, 2 point aspiration.
- Type 5 (5.0–5.9) FastFRAME-C is intended for multi-slide\* plate with rectangular wells, full-square aspiration direction.
- \* The **Fas tFRAME** multi-slide plate or analog plate of another manufacturer, that is compatible with standard  $25 \times 76$  mm ( $1 \times 3$  inch) glass slides.



Minimum dispense volume	25 μΙ
Maximum dispense volume	1,600 μΙ
Dispense increment	25 μΙ
Dispensing accuracy	±2.5%
Allowed residual liquid volume	in plate well, not more 2 μl
Number of wells washed simul	taneously 8
Number of washing cycles	1–15
Timer sound signal	yes
Aspiration time	1–3 s
Final aspiration time	1–3 s
Aspiration/dispensing speed	3 levels
Max. number of channels in a p	orogram 2
Choice of 3 washing liquid bott	tles
Soaking time	0-300 s (increment 10 s)
Shaking time	0-150 s (increment 5 s)
Number of washed rows	1–12
Time of one plate wash (300 µl)	), not more 45 s
Number of programs	50
Plate platform and washing he	ad movement automated
Indication of operation modes	LCD, 8-line
Dimensions (W×D×H)	375×345×180 mm
Weight with accessories	9.9 kg
External power supply	Input AC 100–240 V 50/60 Hz, Output DC 12 V
I t	121/101/2211/

Input current/ power consumption 12 V, 1.8 A / 22 W

The unit is designed for use in closed laboratory rooms at temperatures from  $+4^{\circ}\text{C}$  to  $+40^{\circ}\text{C}$  and relative humidity up to 80% at  $+31^{\circ}\text{C}$  decreasing linearly to 50% relative humidity at  $40^{\circ}\text{C}$ .

4-channel washing solution weight logger, 4 CHW Logger, provides automatic control of rinsing solution and waste volumes. The washer shows the volume for each bottle as a percentage and gives a warning message in case of low solution volume or full waste bottle when 4 CHW Logger is connected.

#### 4 CHW LOGGER SPECIFICATIONS:

Max. loading per scale cup	2 kg
Dimensions	$267 \times 252 \times 97 \text{ mm}$
Weight	3 kg

## ImagerBio C, Combined Colorimetric MicroArray and ELISPOT Imager NEW





ImagerBio C is a compact and portable instrument designed for imaging colorimetric Microarrays and Elispots. The instrument by standard operates in brightfield and darkfield illumination modes with bottom and top illuminations respectively. The instrument is able to work with 96-well plate, a 12×8 well strip, as well as microscopic glasses (placed in a special adapter). The device is equipped with a highly sensitive CMOS camera. The instrument has an automatic mechanism of 96 well plate ejection outside the body.


Unit uses various autofocus methods.

The instrument can be operated by a 20V portable lithium-ion battery, which makes the device usable in the field studies or point-of-care.

The compact design allows the device to be carried in the hand luggage of the aircraft.

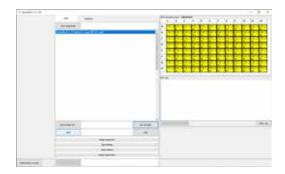
## **Analysis Report**

Experiment information:



#### **SOFTWARE FEATURES:**

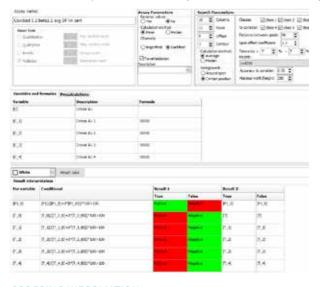
- · Working in Microarray or Elispot interface
- End-User interface, with simplified functional, where user just chooses assay, loads samples and gets results. Visual validation step is optional
- Automated image acquisition, analysis and report generation (up to 12×12 array in 96 well plate in under 3 minutes)
- Automatic array finder via machine learning and image recognition
- Grid lay-outing (Manual and Automatic)
- Password protected Assay Developers interface with full access to the vast software parameters
- Analysis of images by the average/median intensity of the spots
- Qualitative/quantitative analysis of the arrays
- Creating Qualitative/quantitative analysis assays
- Quantitative assays with 4/5 parameter logistics functions, etc.
- Setting multi level interpretation thresholds for different type of samples in the same well (e.g. tolerance to egg and lettuce)
- Reports available in PDF, CSV, EXCEL files
- Control of camera exposure, gain, XYZ kinematics.



# **ImagerBio C, Combined Colorimetric MicroArray** and ELISPOT Imager

Illumination	Channels Brightfield, Darkfield (bottom, top illumination), Chemiluminescence
Arbitrary units measurement range	0 to 65,535
NIST Certified OD measurement range (for brightfield)	0.1 to 2.0 OD
NIST Certified Diffused reflectance meas. range (for darkfield)	2 to 99
Plates and Vessels	96 well plate / $12 \times 8$ well strip / 4 microscope slides
Light sources	LED
Lifetime of the light source	>10,000 hours
Data interface for unit controls / camera	USB 2.0 / USB 3.0
Camera	CMOS
Standard image resolution	1280×1280 pixels
Standard Sample Resolution	6 μm per pixel
Per Request Sample Resolution	5–7 μm per pixel
Image formats	png or tiff, 16 bit
Focus	Manual, Automatic, adjustable via PC
Software	Included
PC requirements (recommended to use NVIDIA GPU for microarrays, only for Elispot not necessary)	CPU: Intel i7, RAM: 8 GB Video card: Nvidia GTX 1050 Ti 4GB, or better (Capability only with Nvidia cards) SSD: 256 GB, OS: Windows 10/11 (64 bit)
Size $(W \times D \times H)$	330×345×150 mm
Weight, w/o power supply	not more than 6 kg

#### Software developers interface, Assay Editor interface and Analytes template in well





Input AC 100-240 V 50/60 Hz,

Output DC 20-24 V, 2.5A

Cat. number

Power supply

## ImagerBio F, Fluorescent MicroArray Imager





**ImagerBio F** is a compact and portable fluorescent imager designed for imaging fluorescent microarrays. The instrument by standard operates on 2 channels: CY3 and CY5. The instrument is able to work with 96-well plate, a 12×8 well strip, as well as microscopic glasses (placed in a special adapter). The device takes images from the below, so the wells must have a transparent bottom. The device is equipped with a highly sensitive CMOS camera capable of taking more sensitive images in a shorter exposure times, which saves operating time. Image filtering goes through fluorescent filters. The instrument has an automatic mechanism of tray ejection outside the body.

The instrument can operate with a 20V portable lithium-ion battery, which makes the device usable in the field studies or point-of-care.

The device is available in 2, 3 or 4 channel configuration: DAPI, FITC, CY3, CY5. Qdot options are also available.

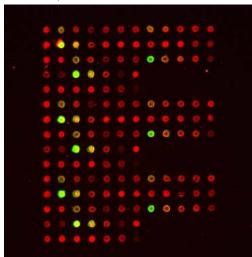
The compact design of 2/3 channel version allows the device to be carried in the hand luggage of the aircraft.



#### **SOFTWARE FEATURES:**

- Automatic array finder via machine learning and image recognition
- Grid lay-outing (Manual and Automatic)
- Analysis of images by the average/median intensity of the spots
- · Qualitative/quantitative analysis of the arrays
- · Creating Qualitative/quantitative analysis assays
- Quantitative assays with 4/5 parameter logistics functions, etc.
- Setting multi level interpretation thresholds for different type of samples in the same well (e.g. tolerance to egg and lettuce)
- Report exports to PDF, CSV, EXCEL
- · Control of camera exposure, gain, XYZ kinematics.

Color overlap of CY3 and CY5 channels



## **ImagerBio F, Fluorescent MicroArray Imager**

imager bio 1,11 aoi	rescent where will ay mager
Fluorescence channels	CY3, CY5
Optional Fluorescence channels	DAPI, FITC, CY3, CY5, Qdots
Arbitrary units measurement range	0 to 65,535
Vessels	96 well plate / 12×8 well strip / 4 microscope slides
Light source	Laser
Lifetime of the light source	>10,000 hours
Data interface for unit controls/camera	USB 2.0 / USB 3.0
Camera	3 MP, CMOS
Standard image resolution	1280 × 1280 pixels
Resolution	6 µm per pixel, 5–7 per user request
Data interface for camera control	USB 3.0
Image formats	png/tiff 16 Bit, or other on request
Focus	Manual, adjustable via PC
Exposure	Controllable, up to ~10 s
Software	Include
PC requirements	CPU: Intel i7, RAM: 8 GB Video card: Nvidia GTX 1050 Ti 4GB, or better (Capability only with Nvidia cards) SSD: 256 GB, OS: Windows 10/11 (64 bit)

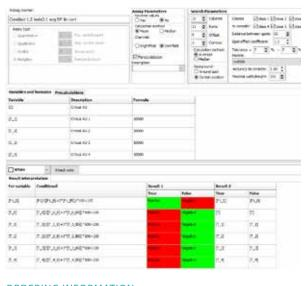
Size (2/3 channel) (W × D × H) 330×345×150 mm

Weight (2 channel), w/o power supply not more than 8 kg

Power supply

Input AC 100–240 V 50/60 Hz, Output DC 20–24 V, 2.5A

#### Software developers interface, Assay Editor interface and Analytes template in well





ORDERING INFORMATION

Cat. number

Imager Bio F2, Fluorescent MicroArray Imager, 2 channels Imager Bio F3, Fluorescent MicroArray Imager, 3 channels Imager Bio F4, Fluorescent MicroArray Imager, 4 channels BSM000102-A01 BSM000103-A01 BSM000104-A01

## HiPo MPP-96, Microplate Photometer

Microplate Photometer HiPo is a compact tabletop device for measuring optical density — results of ELISA and microbiological studies in 96-well microplates. Photometer is controlled and outputs data via computer. An extensive range of additional interference filters is available (with average increment of 10 nm).

The device is supplied with specialized software QuantAssay. Features of QuantAssay software:

- · ELISA assays of any complexity can be carried out via robust assay editor with help of Assay Wizard
- · Quantitative assay, includes up to 20 standards
- Avidity/Affinity assays
- Multiplex assays with up to 7 assays on one plate
- Qualitative assay includes up to 11 controls
- BestFit function for selecting the best calibration curve
- User-friendly interface: get your results in 3 clicks
- Save, load and export results
- LIMS export integration
- · Creates visual reports

Detection mode	Absorbance
Light source	LED, self-calibrating
Photodetector	8 silicon photodiodes
Plate type	96-well microplates (including strip-well microplates)
Reading Speed	5–8 s per wavelength
Measurement modes	Endpoint, Kinetic
Measurement channels	8
Reference channel	1
Measurement range	0-4.3 OD
Resolution	0.0001 OD
Wavelength range	400–700 nm
Wavelength selection	up to 8* filters on wheel standard filters 405, 450, 492 and 620 nm
Shaking	4 amplitudes, 4 speeds
Software	QuantAssay / compatible with IDEXX xChekPlus™
PC system requirements	Intel/AMD Processor, 1 GB RAM, Windows Vista/7/8/10/11, USB

\* — It is possible to install up to 4 additional filters on request. Additional filters are available in two specifications: optical absorption not less than 3.5 OD or 4.3 OD

 $140 \times 300 \times 130 \text{ mm}$ 

Output DC 12 V

Input AC 100-240 V 50/60 Hz,


4.6 kg

Overall dimensions (W×D×H)

External power supply

Weight





Accuracy (405, 450, 49	2, 620 nm)					
0.000-2.000 OD	$\leq$ (0.5 % ±0.010 OD) typical					
2.000-3.000 OD	$\leq$ (1 % ±0.010 OD) typical					
Precision / Reproducibility (405, 450, 492, 620 nm)						
Precision / Reproducib	oility (405, 450, 492, 620 nm)					
Precision / Reproducib 0.000-2.000 OD	bility (405, 450, 492, 620 nm) $\leq$ (0.5 % ±0.005 OD)					

ORDERING INFORMATION:	Cat. number
HiPo MPP-96	BS-050108-A02
Optional accessories:	
<b>OD Plate,</b> Verification tool	BS-050108-AK

On request

Additional filters\*

## Quant Assay, Software for HiPo MPP-96





Software video is available on the website

ELISA assays of any complexity can be carried out via robust assay editor with help of Assay Wizard:

Heasurement option Adaily name:	-			6.1	
Assey Name (28.04	11:31:27	9			
Resey Speci				Wavelength	
C Quantitative	1		The Land Land	E 405 nm	[ Cramel 1
@ Qualitative	1	-	No otherwise	150 nm	Channel 7
D Avetty			Street court	520 km	Charnel 4
CHIQN			Transfer brown 6	Description	
				Description.	
Form					1

Qualitative assay includes up to 11 controls;

Results can be outputted as Positive/Negative or Positive/Gray Zone/Negative;

Gray zone can be set as symmetric and non-symmetric; Positivity ratio can be outputted



Avidity/Affinity results be outputted as Positive/Negative or Positive/Gray Zone/Negative;

Avidity index margins can be easily set; Avidity Index can be outputted



User-friendly interface: get your results in 3 clicks: Choose an assay, a template and press Play



#### Save, load and export results

Creates reports: Excel, PDF, CSV












Quantitative assay includes up to 20 standards; User can choose Standard/Reverse type of curves



BestFit function for selecting the best calibration curve from following models:

4/5 Parameters logistics, Piece-wise linear, Linear, Index/Logarithm/Exponent/Cubic regression models



Install up to 7 assays on one plate by using multiplex

	1	2	3	4	5	6	7
A	Smp1	Sept	Sept	Supri	Smp3.	*Hegel	Street.
	0	1	2	3	4	3	6
В	Seep2	Smp2	Smp2	fimp7	SmpiZ	Sept	throat it
	0	1	2	3		3	
c	Sept	Snip3	Smpd	Simple	Smp3	Sugar.	Senso.
	0	1	2	3		5	6

#### Easy fill of the samples



PDF report contains: Experiment information, Results table, List of variables and it's calculations, Interpretation parameters

No.												
H	i de	term been t		0.40-	-	best f	-	State Contraction	Salamai Consequences	-	=	Same of
À4	740	the be-		0.00	-58		190	1,9487	13400	8,000	0.000	1.00
Air	140	764 (0)		0.090	134		8.80	1,58.67	1,64%	0.000	1.00	0.00%
Asi.	11	Sing I'	9	1386	ti Singe			95-21-94	44 (R R)	138	1100	279%
AR	.11	Street .		1.866	4-Targe			H2181	WAR IN	1.991	1104	7.79%
Ab.	75	doub.		4,810	#-Rodge			10.60%	14.00	1386	4181	271%
44	19	Small		910	t-large.			44 W W	10.00 N	1960	4-941	711th
M	TH	HelT.	16	1001	b. Forgo			44 17 55	11:0 %	1987	6129	140%
40	117	Simpl E	18	1,000	4 Same			64 14 (6)	14.00.00	1.000	600	130%
AB.	100	Tree!	36	3.984	Sect Awar			TYPERM	45'01'00	1.00	0.004	(h kim.
611	201	Sheld.	100	4 300	tion to have p			100000 000	100 00 01	146	11004	10.00
A/T	730	Breeff.	11.	3.60	p. Norige			78-41 51	304730	188	0.000	0.00%
AC)	120	Smpll.	13.	499	A Rospo			28.41 (0)	204710	101	0.000	4:30%
-	90	904 91		4.000	300		640	2440	0.44 %	1000	1.000	6 (8%)
102	100	America de la		4.400	- 06		1.00	146	0.46 (0)	100	3.096	1.00%
85	11	1992	2.1	1.000	3. Sarge			14 (8 %)	37.00 W	1.118	.0190	279%
E.	11	(mg)	2.	1.96	4 Sample			06:00:02	1000000	1.19	1404	3,70%
86	710	Step 19		1 040	t forget			40.00	00-74-W	194	0.040	119%
SK.	710	Mark	10	1992	4 Salar			ADMINI.	0.004	1500	0.042	179%
MT.	THE	Ring I &	10	1.800	# Rarge			PT-01-51	da Tribi	196	0.023	137%
m	119	log/T		1.891	4 Stope			11.00 %	40 0 de	1981	1122	131%
m	100	(hop/fit	- 30	3.160	a final			91.84.00	10000	0.000	9.100	16.6%
44	126	Break .	26.	4 985	ti Street			10 44 50	434.06 61	150	4.798	20.00%
*	126	Inger	14	17.00	th fielder			27 61 87	27 (8 8)	1796	1000	0.00%
ārt.	114	Shaple-	14	4.760	4 harps			25.86 %	25.65 %	1.00	1.000	\$ (mile)
25	Sale	the lat		9.760	101		THE	10190	7916	5.000	0.000	0.00%

# SPECIFICATIONS

## **OD Plate, Verification Instrument for MPP-96 HiPo**





**OD Plate** is the measurement verification instrument for microplate photometer MPP-96 HiPo. The instrument is designed to verify the accuracy and precision of measurements of the photometer at six levels of nominal optical density: 0.3; 0.6; 1.0; 2.0; 3.0; 4.0 OD. The instrument is supplied with the following verification wavelength range: 405–700 nm.

## Instrument is provided in a shockproof container with an USB flash drive containing:

- · Copy of measurement results
- User manual

Nominal optical density	0.3; 0.6; 1.0; 2.0; 3.0; 4.0 OD
levels	(±0.1 OD)
Verification wavelength	405, 414, 450, 480, 492, 515,
range	540, 550, 560, 568, 580, 594,
	620, 630, 650, 690, 700 nm
Instrument dimensions	$128 \times 86 \times 12 \text{ mm}$
Net weight	0.3 kg







Cat. number

**OD Plate**, Verification tool

BS-050108-AK



## **General Information**

#### Safety

All Biosan laboratory equipment meets the requirements of International Standard IEC 61010-1: Safety requirements for electrical equipment for measurement, control and laboratory use, and applicable specific parts e.g. IEC 61010-2-010: particular requirements for laboratory equipment for the heating of materials, IEC 61010-2-020: particular requirements for laboratory centrifuges, IEC 61010-2-051: particular requirements for laboratory equipment for mixing and stirring.

#### **CE Mark**

All Biosan laboratory equipment bears a CE mark to indicate that it meets the requirements of all applicable European Directives

Compliance with the Low Voltage Directive is demonstrated by meeting EN 61010 (as indicating in paragraph on safety) and the EMC Directive by meeting EN61326-1: EMC requirements for electrical equipment for measurement, control and laboratory use. Some products also fall within the scope of IVD Directive.

#### **Electrical Supplies**

All standard Biosan laboratory equipment is available for voltages within the range 220–240 V, 50 or 60 Hz. Most of the equipment is also available for voltages 100–120 V, 50 or 60 Hz.

#### Quality

The Biosan Quality Management System complies with the requirements of LVS EN ISO 9001:2015, the scope of certification is development, production, sales and service of laboratory equipment.

High quality customer service and readiness to meet ever growing customer requirements to modern equipment are the main goals of ISO 9001 compliance (certified since 2004). Since 2022 Biosan Quality Management System complies with the requirements of LVS EN ISO 13485:2016, the scope of certification is development, design, production, service and distribution of medical devices: device for measuring optical density and automatic microplate washer, sales, storge and distribution of active and non active nonimplantable medical devices.

#### **Environmental Conditions**

Biosan laboratory equipment is designed for operation in cold rooms, incubators (excluding CO $_2$  incubators) and closed laboratory rooms at ambient temperature from +4°C to +40°C in a non-condensing atmosphere and maximum relative humidity 80% for temperatures up to 31°C decreasing linearly to 50% relative humidity at 40°C.

#### **Guarantee and After Sales Service**

Biosan equipment is reliable, designed and built to provide years of trouble-free service. Most Biosan equipment is guaranteed for two years against faulty materials and workmanship and premium product class up to 3 years upon registration in our website support section. Warranty terms and conditions are indicated in the product manual. All Grant standard laboratory equipment is guaranteed for three years against faulty materials and workmanship. Local distributors and service centres provide necessary technical assistance within and outside the warranty period. Biosan technical support team provides direct support offering the best solution for assistance upon receipt of request via e-mail <a href="mailto:service@biosan.ly">service@biosan.ly</a> or forms available at Technical Support section of Biosan web-site.

## World Wide Availability and Support for Biosan Laboratory Equipment

Biosan laboratory equipment and specialist technical support is available world-wide. Please, visit multilingual (English, French, German, Italian, Latvian, Russian, Spanish) web-site <a href="http://www.biosan.lv">http://www.biosan.lv</a> for further product information (videos, brochures, manuals, articles), placing enquiries and locating your locally appointed distributor or contact customer service direct at <a href="mailto:service@biosan.lv">service@biosan.lv</a>.

As Biosan is committed to a continuous program of improvement, specifications may be changed without notice.

Premium

Smart Plus

**Basic Plus** 

PRODUCT CLASS FEATURES	Basic Plus	Premium	Smart Plus
Designed to complete basic sample preparation tasks	•	•	•
Designed to complete sophisticated sample preparation tasks		•	•
Advanced specifications and special features		•	•
PC interface for logging, control, programming, alarms, online monitoring functions			•
Modern Bioform design	•	•	•
Small footprint	•	•	•
Low power consumption	•	•	•
Safe 12V DC	•	•	•
High quality	•	•	•
2 year warranty + 3rd year purchased via distributors	•		•
2 year warranty + 3rd year for free upon product registration		•	

## **Applications and Articles**



Reverse-Spin® Technology — Innovative Principle of Microbial Cultivation. biosan.lv/rts-tech





Investigation of the effect of aeration on growth dynamics, respiratory rate and pH changes of the aerobic bacterium *E. coli* BL21 cultivated in RTS-8 PLUS single-use bioreactor.

biosan.lv/rts-growth





**Development and evaluation** of DNA amplicon quantification. biosan.lv/uv-box





UVR-M and UVR-Mi, UV Air Recirculators
Test Report.
biosan.lv/uvr-test





Germicidal and Antiviral decontamination of air by UV irradiation and UV recirculator method.







# how to choose A PROPER SHAKER, ROCKER, VORTEX

# bıoSan

Medical-Biological Research & Technologies

## Sample volume 10<sup>3</sup> ... 10<sup>2</sup> ml

Erlenmeyer flask and Cultivation flask



### Sample volume 10<sup>1</sup> ml

Petri dishes, vacutainers and tubes up to 50 ml



## Sample volume 10° ... 10<sup>-3</sup> ml

PCR plates, microtest plates and Eppendorf type tubes





ES-20/80,

Orbital Shaker-Incubator



## Applications:

- Microbiology
- Extraction
- Cell cultivation





Programmable rotator

#### Multi RS-60, Programmable rotator

Bio RS-24, Mini-Rotator



#### Applications:

- Microbiology
- Extraction
- · Cell cultivation
- Hematology



V-1 plus, Vortex



PST-60HL-4,

PST-60HL

Thermo-Shaker



PST-100HL, Thermo-Shaker

## TS-DW,

Thermo-Shaker for deep well plates





PSU-10i. Orbital Shaker

ES-20,

Orbital

Shaker-Incubator

· Gel staining/destaining

**Applications:** Agglutination







Multi Speed Vortex




MR-1, Mini Rocker-Shaker



Multi Bio 3D, Mini Shaker

- · Nucleic acid Analysis
- Molecular Analysis
- · Protein Analysis
- · Genomic Analysis



- Hybridization
- Immunology

**Applications:** 



PSU-2T. Mini-Shaker







CVP-2,

Centrifuge vortex for PCR plates

TS-100, TS-100C, TS-100C Smart

Thermo-Shakers





Multi-Vortex





#### **Applications:**

- Agglutination
- Extraction
- Blot hybridisation
- · Gel staining/destaining



The global coronavirus (COVID-19) outbreak marks the necessity of fast and reliable sample preparation as well as safe working environment. To facilitate products selection here are shown ready product lines to rapidly start COVID-19 sample analysis.

## **Preventive**

Decontamination



UVR-M/UVR-Mi **UV Cleaner-Recirculators** 



PDS-250, PDS-10L **DNA/RNA decontamination solution** 

Air

**Surface** 

## **ELISA based detection methods**







PST-60HL-4 **Plate Shaker-Thermostat** 



PST-60HL **Plate Shaker-Thermostat** 



PSU-2T Mini-shaker for immunology



**Pipette series** 



Assistboy **Pipette** controller



FTA-2i **Aspirator** with Trap Flask



Inteliwasher

Washing



HiPo MPP-96 Microplate



**Quant Assay** Software for HiPo MPP-96

**Detection** and analysis

**Photometer** 

## NA based detection methods

Manual preparation



**Automated** preparation

Working area

**DNA/RNA UV-cleaner box** 



Resuspension of probes and reagents



MSC-3000 **Personal Vortex** 



Centrifuge/Vortex Multispin



Sample lysis •

Sample wash





Aspirator with Trap Flask



Pipette series



Microspin 12 High-speed Mini-centrifuge



MagSorb 16 Elution of NA **Magnetic Rack for** Manual Nucleic Acid **Extraction** 



TS-100C Smart

and PCR plates

Programable Termo-Shaker with cooling for microtubes

Biomagpure 12 Plus **Compact Bench-Top Robotic Workstation for Automated Nucleic Acid** Purification (+ reagents)

**Sample detection** and analysis

Preparation



CVP-2 Plate centrifugation and vortexing



MSC-6000 Tube centrifugation and vortexing

**Real time PCR** detection

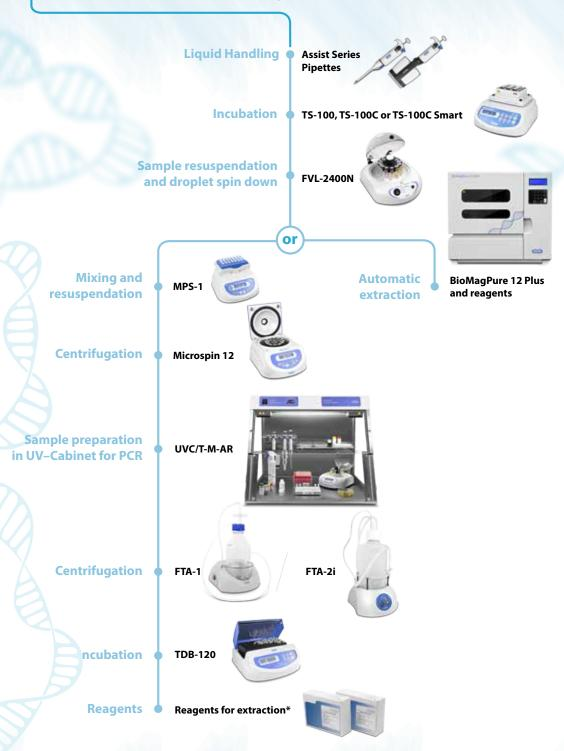


BioQuant-96 Real time **PCR** instrument



abTes COVID-19 gPCR kit (Reagents are CE-IVD certified among WHO listed kits.)

## **Q** Manual and automatic DNA/RNA extraction



<sup>\* —</sup> Information about current offers on the products of other manufacturers are available in the corresponding sections of our site <a href="https://www.biosan.lv/en/products">www.biosan.lv/en/products</a>

## **Manual DNA/RNA extraction** using magnetic beads technology

Sample resuspendation and droplet spin down



Sample preparation in **UV–Cabinet for PCR** 

UVC/T-M-AR, or similar, see UV-Cabinets for PCR



Mixing and resuspendation





Multi Bio RS-24



**Capture** of magnetic beads

MagSorb-16



Centrifugation •

Microspin 12



**Vacuum aspiration** 





Incubation •

**TDB-120** 



TS-100C



Reagents for extraction<sup>3</sup>



<sup>\* —</sup> Information about current offers on the products of other manufacturers are available in the corresponding sections of our site www.biosan.lv/en/products

## **PCR Analysis**

Sample resuspendation and droplet spin down



FVL-2400N (tubes)



CVP-2 (PCR-plates)



Reagents •



**BioQuant-96** 



abTes COVID-19 qPCR kit (Reagents are CE-IVD certified — among WHO listed kits.)



Reagents

<sup>\* —</sup> Information about current offers on the products of other manufacturers are available in the corresponding sections of our site <a href="https://www.biosan.lv/en/products">www.biosan.lv/en/products</a>

## **Enzyme-linked** immunosorbent assay (ELISA)

**Sample preparation** in laminar flow cabinet

**Biological Safety Cabinets class II** 







PST-60HL-4



PSU-2T

Incubation





Washing (Automated)



Washing (Manual)



FTA-1 with MA-8



FTA-2i



Reading and Analysis •



HiPo MPP-96 Microplate Photometer with QuantAssay software



Reagents of ELISA\*

<sup>\* —</sup> Information about current offers on the products of other manufacturers are available in the corresponding sections of our site www.biosan.lv/en/products

## **Microbial Cell Cultivation**

Sample preparation in laminar flow cabinet

**Biological Safety Cabinet class II** 







**Cultivation** 

**ES-20** 

ES-20/60





ES-20/80

ES-20/80C



CO<sub>2</sub> cultivation



**S-Bt Smart Biotherm** 









DEN-1

or

DEN-1B

**DEN-600** 

Cultivation and Real-time OD Measurements and

Logging







RTS-1

RTS-1C

RTS-8 and RTS-8 plus





## Biosan, SIA

Ratsupites iela 7 k-2, Riga, LV-1067, Latvia

Phone: +371 674 261 37

E-mail: <u>marketing@biosan.lv</u>

www.biosan.lv

